

\_\_\_\_



#### **BOARD OF DIRECTORS**

Chairman Mr. Augusto Cosulich

Honorary Chairman Mr. Andrea Cosulich

Vice Chairman Mr. Matteo Cosulich

#### CEO

Mr. Augusto Cosulich Mr. Matteo Cosulich Mr. Tomaso Moreno Mrs. Marta Cosulich Mr. Timothy Cosulich

CFO Mr. Stefano Abate

#### **BOARD OF STATUTORY AUDITORS**

Chairman Mr. Riccardo Bolla

**Statutory Auditors** Mr. Sebastiano Bolla Pittaluga Mr. Paolo Bisio

Independent Auditors Baker Tilly Revisa Mr. Davide Trinchero (partner)

2





# Empowering business ideas.

"Empowering business ideas" encapsulates Fratelli Cosulich Group's commitment to innovation and growth. In our dynamic landscape, we thrive on cultivating and nurturing groundbreaking concepts, unlocking new avenues for business expansion. With our focus on acquiring companies and assets, the final goal is to propel business to new heights.

"Empowering business ideas" slogan that will be used for the 2023 Annual Report and all 2024 Corporate activities underscores our dedication to fostering creativity, seizing opportunities, and driving transformative change within the industry.

We are not just adapting to the future: we are actively shaping it. Join us on this exciting journey as we **empower business ideas.** 



#### **1. OUR 2023 RESULTS**

Letter from the Chairman 2023 Key results 2023 Timeline

#### 2. OUR GROUP

Global presence Our heritage Business Units composition details Members of the Board Marine Energy Shipowning Freight Forwarding Shipping Agency Trade and Manufacturing Trucking and Intermodal Yachting Catering and Provisioning IT and Digital Insurance Broking **Business and Leisure Travel** Manning and Training Warehousing and Depot

#### **3.** 2023 CONSOLIDATED FINANCIAL STATEMENT

Letter from the CFO Overall results 2023 Key financial indicators Balance Sheet & Income statement Explanatory Notes Management report Auditors' report

#### 4. 2023 PARENT COMPANY FINANCIAL STATEMENT

Balance Sheet & Income statement Explanatory Notes Management report Auditors' report

#### Sustainability Report

#### 5. **RESPONSIBLE BUSINESS MODEL AND GOVERNANCE** Our sustainability Governance Our ESG journey Our 5 key values and our Corporate Code of Ethics

#### **6.** OUR MAIN ASSET: PEOPLE

Who we are Hiring process & Talent development Health & Safety

#### 7. OUR ENVIRONMENTAL COMMITMENT

Our commitment in decarbonising shipping Our GHG emissions and mitigation initiatives

#### 8. ESG APPENDIX

ESG Data Methodology and notes **GRI** Content index Auditors' report

4	ŀ	



1.

# Our 2023 Results

Fratelli Cosul



Since I was appointed Chairman of the Fratelli Cosulich Group, writing this annual message has been one of the most significant moments of the year.

The Annual Report provides a valuable opportunity to open a public door for us to share the most meaningful news within our perimeter. The one we are sharing with you today contains more detailed information than ever before, sticking to the will of transparency to communicate more effectively and providing a deeper set of information on our ESG path, now fully integrated into the report. Open communication, integrity, and transparency are principles and strict rules that guide our actions.

For me and my family, the Fratelli Cosulich Group is not just our work; it is a legacy linking our ancestors to future generations of Cosulich family. Our mission is to serve the Group, ensuring its growth year after year. In 2023, we continued to show solid business results. Our company now encompasses 133 companies, achieving a consolidated net profit of € 30.2 million. These numbers prove the power of our strategy, which translated into investments, especially in a year marked by new geopolitical and macroeconomic challenges, such as the conflict in Eastern Europe, tensions in the Far and Middle East, and the rise of interest rates.

Our strategic focus remained on sustainable growth and customer-centric innovation. Our investments in the LNG sector and new fuels for Marine Energy, our entrance into the steel activities, and the continued expansion of our logistics sector are tangible proof of it. We are fearless of failure when we try new businesses or approaches. The solution to a fallacious

### Letter from the Chairman

project is a better project, elaborated with all stakeholders involved and not its discontinuation.

We must sustain business ideas. We have always prioritized our customers over a battle with competitors, ensuring that our services meet their evolving needs and create deeper relationships with them. The acquisition of new assets and M&A actions in 2023, 13 in total, which translates to more than 1 per month, show that the Fratelli Cosulich Group is built on people ready to invest in ideas that can bring more business.

Looking forward, we will continue to focus on implementing assets and operations that could support the industry's environmental transition. We are committed to maintaining our high standards of transparency and communication and ensuring that our stakeholders are well-informed and engaged.


Shipping and logistics require dynamic solutions; we thrive on cultivating and nurturing groundbreaking concepts, unlocking new avenues for expansion as we have done in the last decades. With our focus on acquiring companies and assets, our ultimate goal is to propel business to new heights. We are building a powerful group that believes in its ideas and develops business incessantly.


We are already a Group that is **empowering business ideas**.

#### Augusto Cosulich


Chairman of Fratelli Cosulich Group





























After an exceptional year, the operational margin normalised, with a decrease that still show solid result.



Following our best-ever year result, the Group companies also achieved outstanding performances, demonstrating exceptional consistency.

**Billion Euro** 

Our turnover data shows a slight decrease, which is related to macroeconomic factors rather than a decline in our activities, all of which yield excellent results.



### **Group Employees**

Our greatest assets are people. Considering both subsidiaries and affiliated companies, our team is growing year on year.



**Million Euro** 



#### Number of companies

Our aim is to grow through external acquisitions and create new businesses based on value-added opportunities, broadening the Group's perimeter.



### **Group Net Result**

**Million Euro** 

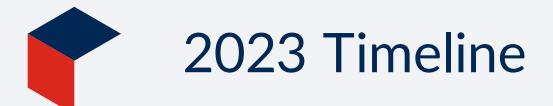


### Number of vessels

From the start, we focused on asset management and ownership. Our Group's fleet now includes general cargo vessels, dry bulk carriers, and bunker tankers.







#### • January

Kick off ESG journey Corporate

#### February

**INVESTMENT** Handymax M/V Saturnia Shipowning

M&A Argenton & Soci IT and Digital, Yachting, Shipowning

#### March

**ESTABLISHMENT** Fratelli Cosulich ShipManagement Shipowning

**INVESTMENT** Bulk Carrier M/V Capt. Vovchuk Shipowning

M&A ASSA Yachting

April

Yachting

June

M&A Lavorazione Industriale Fili - LIFI Trade and Manufacturing

#### July

e Treinamentos Catering, Manning

**ESTABLISHMENT TPG EXPRESS Serbia** Freight Forwarding

#### September

M&A Ciscato & Company Freight Forwarding, Shipping Agency

October Trucking and Intermodal

#### **ESTABLISHMENT** Catalano Shipping Services Singapore

#### **ESTABLISHMENT** Fratelli Cosulich Restaurante

**ESTABLISHMENT** Express Global Transport

November

M&A Opera Maritime Shipowning

**INVESTMENT** Bulk Carrier M/V Portofino

#### December

**ESTABLISHMENT Olive** IT and Digital

#### 2024 Preview

January M&A Trasgo Warehousing, Trucking and Intermodal

February **ESTABLISHMENT AL Steel Logistic** Trucking and Intermodal

**INVESTMENT** Bulk Carrier M/V Kherson

**ESTABLISHMENT** Vehicle Logistic Vado Warehousing and Depot

C	C	
C	C	



2.

# Our Group

\_\_\_\_\_









Captain Antonio F. Cosulich built the 500-tonne ship FIDES and launched the family's shipping business. This initial venture marked the beginning of a long and storied history in maritime activities for the Cosulich family.

1900 1930

Callisto Cosulich established Austro-Americana for services from Trieste to North and South America. while Alberto Cosulich built a shipyard at Monfalcone. Despite World War I, the Cosulich family reopened operations as the Cosulich Line and rebuilt the shipyard. They built the transatlantics SATURNIA and VULCANIA, connecting Trieste and Naples to New York.

SISA was also founded, operating flights within Italy and expanding routes, and new shipping lines connected Trieste with Genoa and Fiume.

1930 1960

In the 1930s, OCEANIA and NEPTUNIA ships were built for the South American route. Post World War II, SISA resumed operations, acquiring seven Douglas C-47s. The Cosulich family revived Gorizia's airport and initiated international air links. SISA merged into Avio Italian Lines, renamed ALI - Flotte Riunite. In the 50s, Fratelli Cosulich was incorporated in Trieste with branches in Genoa, Naples, and Palermo, managing fleets for oil companies and providing catering and travel services.

1960 1990 In the 1960s, Cosulich AG was established in Zurich, expanding as general sales agents for cruise ship owners. The 70s saw further expansion with Fratelli Cosulich as the agent for Arya National Shipping Lines in Tehran and establishing ASAMAR Inc. in New York for bunkering. The 80s brought appointments as agents for major airlines in Italy, and expanded bunkering activities into Hong Kong, becoming the agent for COSCO Lines Shanghai.

1990 2020

The 90s marked the begin of the diversification strategy: establishment of Link Industries, launching freight forwarding through Express, and IT services. The 2000s saw growth in catering and yachting, reaching Brazil. The Group entered physical bunkering supply, acquiring tankers in Singapore Bay. In the 2010s, it purchased three general cargo vessels, and the dry bulk carrier Vulcania. Then it ventured into the steel industry, with logistics activities and with the acquisition of Trasteel Group.

2020 today

The Group aims to be a top partner across various fields, focusing on internal improvements and external collaborations. Sustainability efforts include LNG vessels Alice and Paolina Cosulich, aiding maritime decarbonization. The Group's commitment extends further with an ESG Plan addressing key sustainability issues.



#### Our Captain, Antonio Cosulich.

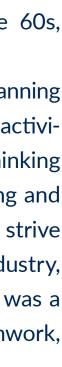
Capt. Antonio Cosulich began with our Group in the late 60s, reshaping its trajectory with dedication and vision. At that time, the Group operated as an agency, catering, and manning provider for shipowners. Antonio introduced Marine Energy activities, from trading broking to physical supply. His forward-thinking mindset kicked-off also our digital activities into the shipping and logistics operations, already 30 years ago, motivating us to strive for exceed the ordinary. His approach transformed the industry, he served as the second Chair of the newly body IBIA. He was a remarkable businessman, embedding our core values of teamwork, and a customer-focused approach.

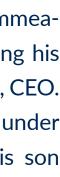
The loss of Capt. Antonio Cosulich at the end of 2023 is immeasurable. His legacy is carried on by board members, including his brother, Honorary Chairman Andrea, and his daughter Marta, CEO. Matteo, Tomaso, and Stefano joined the Group and Board under his wing. Augusto, succeeding as Chairman, along with his son Timothy, Chair of IBIA in 2023, also uphold his vision.

We will honor his memory by confirming the principles he cherished. Capt. Antonio Cosulich's spirit will forever guide our organization, inspiring us to achieve greater heights as a team and a family.











# Business units composition details

<b>BUSINESS UNIT</b>	COMPANY	FC SHARE	ESG
Business and Leisure Travel	Fratelli Cosulich S.p.A.	100,00%	•
Business and Leisure Travel	Griffin Marine Travel Italy S.r.l.	50,00%	
Catering and Provisioning	Fratelli Cosulich S.p.A.	100,00%	•
Catering and Provisioning	Fratelli Cosulich Comercio & Serviços Ltda	100,00%	•
Freight Forwarding	Express Global International Ltd	100,00%	•
Freight Forwarding	Fratelli Cosulich Tasimacilik Hizmetleri Ltd	100,00%	•
Freight Forwarding	Express Adriatica S.r.l.	85,84%	•
Freight Forwarding	Express S.r.l.	71,67%	•
Freight Forwarding	Express USA Inc.	71,67%	•
Freight Forwarding	Express Chita Ltd	53,76%	•
Freight Forwarding	MESCO International Forwarding Inc.	51,00%	•
Freight Forwarding	AGS HK Ltd	50,46%	•
Freight Forwarding	Archimede Gruden S.r.l.	50,46%	•
Freight Forwarding	Luvitrans International S.r.l.	50,46%	•
Freight Forwarding	Arcese Cosulich Ireland Ltd	50,00%	
Freight Forwarding	Arcese Cosulich Uluslararasi Tasimacilik Ve Lojistik Ltd	50,00%	
Freight Forwarding	Italmare Lojistik Servis A.Ş.	50,00%	
Freight Forwarding	Oc Lines Tasımacılık ve Lojistik A.S. (Turkey)	50,00%	
Freight Forwarding	Gruden USA Inc.	49,96%	
Freight Forwarding	CISCATO & COMPANY S.r.l.	40,00%	

• Companies included in the ESG data collection

<b>BUSINESS UNIT</b>	COMPANY	FC SHARE	ESG
Freight Forwarding	Express Global BV	39,35%	
Freight Forwarding	AEGIDA D.O.O.	35,84%	
Freight Forwarding	Dragon Maritime D.o.o. (Koper)	35,84%	
Freight Forwarding	TPG EXPRESS D.o.o. (Slovenia)	35,84%	
Freight Forwarding	TPG EXPRESS Austria Gmbh	28,24%	
Freight Forwarding	TPG EXPRESS D.o.o. (Croatia - Koper, Rijeka)	28,24%	
Freight Forwarding	TPG EXPRESS s.r.o. (Czech Republic)	28,24%	
Freight Forwarding	TPG EXPRESS s.r.o. Magyarországi Fióktelepe (Hungary)	28,24%	
Freight Forwarding	TPG EXPRESS Sp. z o.o.	28,24%	
Freight Forwarding	M CON Rail D.o.o.	23,65%	
Freight Forwarding	Saimare S.p.A.	20,00%	
Freight Forwarding	TPG EXPRESS GmbH	16,94%	
Insurance	Cosulich Assicurazioni S.r.l.	100,00%	•
IT and Digital	Genesys Informatica S.r.l.	95,50%	•
IT and Digital	Argenton & Soci S.r.l.	53,81%	•
IT and Digital	Comunico S.r.l.	51,00%	•
Manning and Training	Fratelli Cosulich S.p.A.	100,00%	•
Manning and Training	Gente Di Mare S.r.l.	90,00%	•
Marine Energy	Fratelli Cosulich Bunkers (S) Pte Ltd	100,00%	•
Marine Energy	Fratelli Cosulich France SaS	100,00%	•



\_\_\_\_\_

<b>BUSINESS UNIT</b>	COMPANY	FC SHARE	ESG
Marine Energy	Fratelli Cosulich Greece SMPC	100,00%	٠
Marine Energy	Fratelli Cosulich Middle East DMCC	100,00%	٠
Marine Energy	Fratelli Cosulich Monaco SAM (Ex Chemoil)	100,00%	٠
Marine Energy	Fratelli Cosulich S.p.A.	100,00%	٠
Marine Energy	Fratelli Cosulich Unipessoal S.A.	100,00%	٠
Marine Energy	Fratelli Cosulich USA LLC	100,00%	٠
Marine Energy	Fratelli Cosulich Bunkers (HK) Ltd.	60,00%	٠
Marine Energy	FemoBunker S.r.I.	45,00%	
Shipowning	Fratelli Cosulich LNG 2 S.r.l.	100,00%	٠
Shipowning	Fratelli Cosulich LNG S.r.l.	100,00%	٠
Shipowning	Fratelli Cosulich Shipmanagement S.r.l.	100,00%	٠
Shipowning	Pimlico Shipping Ltd	80,00%	٠
Shipowning	Vulcania S.r.l.	80,00%	٠
Shipowning	Ecos S.r.l.	40,00%	
Shipping Agency	Fratelli Cosulich S.p.A.	100,00%	٠
Shipping Agency	Arco Denizcilik Servis A.S.	100,00%	•
Shipping Agency	Argosy S.r.l.	100,00%	٠
Shipping Agency	Calle del Mar S.r.l.	100,00%	•
Shipping Agency	Fratelli Cosulich Monfalcone S.r.l.	85,00%	•
Shipping Agency	Agenzia Marittima Saidelli S.r.l.	80,00%	•
Shipping Agency	Marlines S.r.l.	80,00%	•
Shipping Agency	Arkas Italia S.r.l.	50,00%	
Shipping Agency	Coscos S.r.l.	50,00%	
Shipping Agency	COSCO Shipping Lines Italy S.r.l.	40,00%	
Shipping Agency	Dragon Maritime Adria D.o.o. (Rijeka)	35,84%	
Shipping Agency	Dragon Maritime SEE D.o.o. (Belgrade)	23,65%	
Trade and Manufacturing	Link Industries S.p.A.	100,00%	•
Trade and Manufacturing	Link Trading (Beijing) Ltd.	88,57%	•
Trade and Manufacturing	Link Trading (HK) Ltd.	88,57%	•

• Companies included in the ESG data collection

<b>BUSINESS UNIT</b>	COMPANY	FC SHARE	ESG
Trade and Manufacturing	Fematec	36,95%	
Trade and Manufacturing	Shanghai Yilin International Trade Co. Ltd	36,95%	
Trade and Manufacturing	TAMAC S.r.l.	36,95%	
Trade and Manufacturing	Trasteel Distribution Gmbh	36,95%	
Trade and Manufacturing	Trasteel Energy Sa	36,95%	
Trade and Manufacturing	Trasteel International SA	36,95%	
Trade and Manufacturing	Trasteel Makina ve Ticaret A.S.	36,95%	
Trade and Manufacturing	Trasteel Refractory Co. Ltd (Asia)	36,95%	
Trade and Manufacturing	Trasteel Trading Dmcc	36,95%	
Trade and Manufacturing	Trasteel Trading Holding	36,95%	
Trade and Manufacturing	Trasteel Trading Holding SA	36,95%	
Trade and Manufacturing	Mac Welding S.r.l.	30,00%	
Trade and Manufacturing	Yugotub D.o.o.	27,71%	
Trade and Manufacturing	Trasteel S.r.l.	25,00%	
Trade and Manufacturing	C.M.P. S.r.I.	24,83%	
Trade and Manufacturing	Ispadue S.p.A.	24,83%	
Trade and Manufacturing	Profilmec S.p.A.	24,83%	
Trade and Manufacturing	S.I.T. S.p.A.	24,83%	
Trade and Manufacturing	Officine Tecnosider S.r.l.	18,84%	
Trade and Manufacturing	R.O.L.M. S.r.I.	18,75%	
Trade and Manufacturing	S.I.M. S.r.I.	12,42%	
Trucking and Intermodal	Lorma Logistic S.r.I.	77,25%	•
Trucking and Intermodal	Ne Logistic S.r.l. New (Ex Lorma Italc)	77,25%	•
Trucking and Intermodal	Roadliner International Ltd	50,00%	
Trucking and Intermodal	C&C Transport S.r.l.	40,00%	
Trucking and Intermodal	ARKO Shipping D.o.o. (Koper)	35,84%	
Trucking and Intermodal	ARKO Shipping D.o.o. (Rijeka)	35,84%	
Warehouse and Depot	Morgan 4Ship S.r.l.	100,00%	•
Warehouse and Depot	Sea Trend Holding S.r.l.	100,00%	•



\_\_\_\_

\_\_\_\_

\_\_\_\_

\_\_\_\_

\_\_\_\_

\_\_\_\_

\_

\_

\_\_\_\_

\_\_\_\_

BUSINESS UNIT	COMPANY	FC SHARE	ESG
Warehouse and Depot	Ambro Terminal S.r.l.	77,25%	•
Warehouse and Depot	Sultan Antrepo AS	50,00%	
Warehouse and Depot	DepoLink D.o.o. (Belgrade)	23,65%	
Warehouse and Depot	DepoLink D.o.o. (Koper)	17,92%	
Warehouse and Depot	DepoLink D.o.o. (Rijeka)	17,92%	
Yachting Agency	Catalano Shipping Services SAM	77,67%	•
Yachting Agency	Menton Service Auto Sarl	77,67%	•
Yachting Agency	Monaco Yacht Partner Sarl	77,67%	•
Yachting Agency	International Food Logistics Sarl	77,67%	
Yachting Agency	Catalano Shipping Services France Sarl	76,89%	•
Yachting Agency	Montecarlo Rent@Car SAM	76,89%	•
Yachting Agency	Coscat Cannes SCI Sarl	76,11%	•
Yachting Agency	Coscat SCIM SAM	76,11%	•
Yachting Agency	Agence Maritime Tropezienne Sarl	73,78%	•
Yachting Agency	La Route du Sud SAM	68,35%	•
Yachting Agency	Monaco Engineers Sarl	48,93%	
Yachting Agency	Pesto Sea Group S.r.l.	45,00%	
Yachting Agency	Just Provisions Sarl	38,84%	
Yachting Agency	Provence Yacht Service Sarl	38,84%	
Yachting Agency	Simmor Marine D.o.o.	38,84%	
Yachting Agency	Corsica Yacht Service Sarl	38,84%	
Yachting Agency	Marina Molo Vecchio Supply S.r.l.	31,50%	
Yachting Agency	Catalano Shipping Services Indonesia	27,18%	
Yachting Agency	Catalano Shipping Services New Zealand	27,18%	

• Companies included in the ESG data collection

NOTE: The list of companies represented here does not exclusively fall within the perimeter of consolidation for 2023.

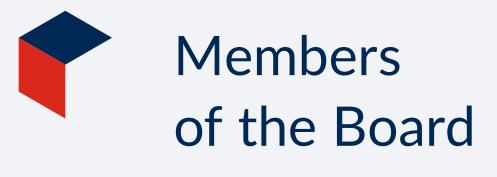


### **Organizational Chart**

Scan this QR Code to discover our Group's organizational chart









#### Generation after generation, our family always shared and passed on the same values. Freedom of thought, cooperation, respect of the rules and dedication to work are our guiding principles.

We believe that every result can be accomplished if the path to reach it is pursued with passion and motivation.

Each member of the Group contributes to the work of all, bringing their unique talents.

In the same way, every Board member continues to carry out their work demonstrating a strong sense of responsibility and ongoing commitment.

The secret of our success is hidden in our people, and we all feel very proud and grateful of being actively part of this incredible Group.

#### Andrea Cosulich

Naval engineer with extensive professional experience in ship building and shipmanagement, he held responsibility for shipowning activities involving the new building ones, in addition to his responsibilities for the development of Catering and Manning. Since 2020, he has served as Honorary President with a special mandate to oversee the construction of new LNG Bunker tanker vessels.

#### Joined the Group in: 1976 Member of the Board since: 1976 Business Unit Responsible for: Ship Manageme partment Responsible for Corporate function: LNG dev ment supervision

Other Public roles: Consul of Germany from 20 2014



#### Augusto Cosulich

With a Law degree, he began his professional experience abroad before taking on the responsibility of developing relationships with companies operating in the Far East for the Group. His contributions resulted in significant JVs with COSCO and ARKAS, as well as the re-entry into shipowning activities and internal diversification in the steel industry.

> As Chairman his commitment is to develop a stronger and diversified Group, able to produce more job and business opportunities.



#### Matteo Cosulich


With a multifunctional background and extensive international experience, he has been in charge of the Group's innovation and technology development for nearly three decades. His contribution has helped into implementing in the Group's operations, added value digital processes.

He has been working for the creation of the right corporate tools to develop a unique identity as a Group since his appointment as Vice-Chairman.

	Joined the Group in: 1980
	Member of the Board since: 1981
nt de-	Business Unit Responsible for: Agency, Logistics,
	Freight Forwarding, Trade and Manufacturing, Wa-
velop-	rehousing and Depot
	Responsible for Corporate function: Group Business
04 to	development on commercial and strategic activities,
	Marketing and PR activities
	Other Public roles: Cavaliere del Lavoro, Honorary
	Consulate of Malta, Head of Consulates for Genoa City

Joined the Group in: 1992 Member of the Board since: 1995 Business Unit Responsible for: Manning and Training, Business and Leisure Travel, Insurance Broking, IT and Digital, Warehousing and Depot Responsible for Corporate function: Real Estate activities













#### **Tomaso Moreno**

With more than two decades in the yachting industry, his substantial contributions have been pivotal in the establishment, development, and expansion of the Group's activities in this sector.

Leveraging exceptional interpersonal skills and a winning strategic approach, he has enabled the Group to distinguish itself as one of the rare entities capable of encompassing nearly all continents, in the most exclusive ports and marinas.



#### Marta Cosulich

Graduated in Mathematics, she entered the Group after a fruitful experience in companies managing big data. Thanks to her professional background, she contributed to the introduction of new tools for the collection and analysis of data within the Group. Leveraging on her flexible skills, she has held various positions within the Group, ultimately assuming a key role in logistics activities within the Central Eastern Europe area.

Joined the Group in: 2000 Member of the Board since: 2012 Business Unit Responsible for: Yachting Joined the Group in: 2007 Member of the Board since: 2012 Business Unit Responsible for: Trade and Manufac ring, Freight Forwarding, Catering and Warehousi Other Public roles: CDA Member of the Universit Genoa, Board Member of Banca Sella Holding, Me ber of AIDDA



#### **Timothy Cosulich**

With a remarkable academic career into Business Administration at renowned universities such as INSEAD and Harvard Business School, he joined the Group, after a number of years around Europe and Asia working in strategic consulting at PwC and in logistics at AP Moller Maersk.

His exceptional leadership skills and visionary mindset have been instrumental in consolidating the Group's presence in the Far East and promoting the Group as an Employer of choice.

He recently added the leadership of the HR function to his portfolio of responsibilities.



#### Stefano Abate

An academic international background with extensive experience as a Financial Auditor before joining the Group as CFO.

His dynamic way of working and thinking has helped to reach the Group's significant milestones over the last two decades. Thanks to his expertise and the team he assembled to work with, he ensured that the Group had everything it needed to compete with the best in the industry.

As the only member of the board who does not belong to the family, his contribution is well recognized.

	Joined the Group in: 2010
	Member of the Board since: 2012
actu-	Business Unit Responsible for: Marine Energy
sing	Responsible for Corporate function:
ty of	Human resources
1em-	Other Public roles: Chair of IBIA, Member of YPO

Joined the Group in: 2001 Member of the Board since: 2017 Business Unit Responsible for: Shipowning **Responsible for Corporate function:** Corporate Finance, Accounting and Reporting, ESG, Admin & General services







Our financial performance remains strong, though economic results are lower than in 2022 due to the stabilization of bunker prices following the previous year's geopolitical spike. Nonetheless our market share has remained stable, demonstrating the strength and efficiency of our operations.

In 2023 our Marine Energy Business Unit made significant progress toward reducing emissions and increasing sustainability. Four of our bunker trading companies have obtained ISCC certification, with three more expected to complete the process by 2024. We also set up our Carbon Desk and registered to trade EU ETS carbon allowances, successfully completing our first EUA transaction in January 2024.

In 2023, our Fratelli Cosulich France office completed its first full year of operations, expanding our footprint in Europe. Furthermore, FEMO Bunker, our specialized bunker trading company in the yachting sector, began providing biofuel solutions it is planning for methanol deliveries in the near future.



During 2023 our CEO and Board Member, Timothy Cosulich, served as Chair of the International Bunker Industry Association (IBIA).

As we continue to manage our fleet of bunker tanker vessels, our internal ship-management team remains proactive in providing top-tier service to major oil companies. Our team in China has been diligently overseeing the construction of the first two Italian-flagged LNG Bunker Tanker Vessels, which were delivered in Q4 2023 and Q1 2024 respectively.

Overall, 2023 has been a year of strategic development and sustainability initiatives, reinforcing our commitment to innovation and environmental stewardship in the marine energy industry.

KPIs

**EBITDA** Euro – Million

**Net Result** Euro – Million



**6.6** 

C

Companies Countries

12

#### The Value Chain

#### SUPPLIERS

Oil & Energy Companies

Logistic and Storage Providers

#### SERVICES PROVIDED

Supply of Marine fuels

Energy management solutions

#### 

Shipping companies

#### Our activities' perimeter

The Marine Energy team at the Fratelli Cosulich Group offers world-class solutions for marine fuel and LNG needs. With a global team and cutting-edge bunkering vessels, we supply a diverse range of fuels, while prioritizing safety and environmental responsibility. Our commitment to shaping a better future for global shipping is also reflected in our industry leadership and membership in the International Bunker Industry Association (IBIA).



#### INSIGHT

### The future of marine energy, stem by stem.

As Fratelli Cosulich Group pursues a cleaner maritime future, our investment in alternative fuels not only meets regulatory requirements but also exemplifies industry leadership.





Fratelli Cosulich Group has begun a transformative journey towards more sustainable energy solutions. Our commitment to environmental responsibility and technological innovation is driven by our team's technical expertise and a fleet ready to support the transition to alternative fuels.

Our twin small-scale LNG bunker vessels, Alice Cosulich and Paolina Cosulich, are now fully operational, meeting the growing demand from LNG - fuelled vessels. However, our diversified investments clearly show we are committed to a multifuel future. Vessels like Marta Cosulich, our first IMO2 chemical bunker vessel capable of delivering biofuel and methanol, and the anticipated 2025 delivery of our second IMO2 chemical bunker vessel, and the first methanol - fuelled, demonstrate our Group's commitment to this vision.

Our journey to a more sustainable maritime industry extends to our trading business as well: most of our

companies have already obtained the International Sustainability and Carbon Certification (ISCC). This accreditation confirms our adherence to sustainable practices across all operations, ensuring transparency and accountability in our efforts to reduce carbon footprints.



As Fratelli Cosulich Group pursues a cleaner maritime future, our investment in alternative fuels not only meets regulatory requirements but also exemplifies industry leadership.











In 2023, our shipowning activities continued to grow and evolve, significantly contributing to our overall success. We operate seven dry cargo vessels, including a Kamsarmax, and manage approximately six bunker tanker vessels in Singapore Bay, as well as two LNG Bunker Vessel (LNGBV).

This year, we added two new units to our fleet, bringing the total to Vulcania, Saturnia, Stellina, Portofino, Tzarevna, and Cap Vovchuk. We pursued and capitalized on all market opportunities to expand our fleet while maintaining adequate compensation.

Our units are chartered with consistent profits over the previous year, making this activity one of the Group's largest EBI-TDA contributors.

Alice Cosulich, our first LNGBV, was delivered from the CIMC SOE yard on October 2023 and is now operational in ARA. Paolina Cosulich, our second LNGBV, completed sea trials at the

end of 2023 and was successfully delivered in February 2024; she is currently operating in Malaysia.

To meet our emission reduction goals in October 2023 we sold Cecilia Cosulich, one of our traditional bunker barges operating in Singapore. We replaced her with Marta Cosulich, our first IMO II bunker barge capable of carrying biofuel up to B100 and methanol. Construction is underway for another IMO II bunker barge, Maya Cosulich, which will be delivered at the end of 2025.

Furthermore, we established Fratelli Cosulich Shipmanagement, a company that will play a critical role in improving efficiency and synergy across all ship-owning activities within the Group. Fratelli Cosulich Shipmanagement's focus on technical support, management, manning, catering, and onboard technologies demonstrates our commitment to operational excellence and maritime industry growth.

#### **KPIs**



**Net Result** Euro - Million



Countries

Companies

6

#### The Value Chain

# SUPPLIERS Shipyards Consumable and Equipment Suppliers SERVICES PROVIDED Ownership Management of Ships CUSTOMERS Oil Majors Charterers

#### Our activities' perimeter

With over 160 years of shipowning expertise, Fratelli Cosulich Group boasts a diverse fleet of bunker tankers, dry bulk carriers, and LNG bunker tankers. Our vessels, chartered to major oil companies and serving the steel industry, operate on a global level with a commitment to excellence, safety, and sustainability. Offering customized ship management services and investing in fuel efficiency, we are a trusted partner for meeting the evolving needs of the shipping industry.






### Freight Forwarding

In 2023, the Fratelli Cosulich Group's Freight Forwarding sector faced a challenging yet rewarding year, marked by expansions and operational refinements. The decline in maritime freight rates significantly impacted our business. Despite this, we experienced remarkable growth in North East Italy, increasing volumes, improving results, and expanding services by establishing a department for import and export container traffic. The Upper Adriatic System Authority granted us permission to operate under Article 16, providing auxiliary services in the ports of Monfalcone and San Giorgio di Nogaro through Marlines.

In the second half of the year, we integrated Archimede Gruden into Express Global, entailing a managerial and structural reorganization to build a stronger entity better meeting market and customer demands. This integration also included our offices in New York, Hong Kong, and China under Express Global's unified management systems.

TPG EXPRESS and MESCO which joined the Group at the end of 2022, completed their first full year of operations in 2023. Their exceptional performance demonstrated effective synergies in traffic management and network expansion. In North Eastern Italy, increased volumes and improved results were achieved by expanding services and acquiring new operational capabilities in key ports. Our operations in Turkey continued to consolidate, significantly contributing to the Group's overall success. In the United Kingdom, Express Global's UK operations achieved their best results since its establishment twenty years ago: also, it started the diversification of activities establishing Express Global Transport, and ushering in a new phase of growth and service expansion.

By integrating new entities and harmonizing our global operations, we have laid a solid foundation for future success in the freight forwarding industry.



#### **KPIs**

**EBITDA** Euro – Million



6.3

Companies

Net Result Euro – Million

#### The Value Chain

SUPPLIERS Ship liners Companies Airline Companies SERVICES PROVIDED **Transportation Providers** Freight Forwarding **Custom Broker** Custom Brokerage Logistic Solutions **CUSTOMERS** Importers Exporters

#### Our activities' perimeter

Our Freight Forwarding division plays a vital role in our Group, connecting departments and serving customers directly. With a global presence and strategic partnerships, we offer top-tier forwarding services by sea, land, or air. Synergically working with other business units such as Trucking, Warehousing, and strongly supported by our IT solutions, we provide tailored solutions for all types of shipments, ensuring efficient transport management and real-time control of operations.

**Countries** 

27

**16** 





In 2023, Fratelli Cosulich Group's Shipping Agency division demonstrated ongoing resilience and adaptability, including Liner Agency (representing major shipping lines), and Tramp Agency activities.

Despite a slight decrease in total contribution due to lower freight rates compared to 2022, our Liner Agency operations remained stable. Ethiopian Shipping Lines awarded us Best Agency in the World at the Global Agency Meeting. Activities in the Balkans and Central Europe under Dragon continued strong, with a commitment to expanding services.

Our proactive approach aimed to expand services in the Tramp Agency sector, particularly in steel. Despite challenges, our economic contributions remained stable and increased from the previous year. Our joint venture, C&C Transport, handled over 115,000 tons of steel with a low carbon footprint. We increased our market share in northeast Italy by acquiring CISCATO & Company and improving service offerings by chartering vessels for steel transport to northern Europe.

Argosy's success in LNG activities highlighted our division's diverse capabilities. Capitalizing on opportunities created by geopolitical factors affecting the oil and gas sector, Argosy solidified its position as a top choice. Marlines had one of its best years in terms of operations and economic performance, showcasing our division's potential for future growth and success.



#### **KPIs**

**EBITDA** Euro – Million



Companies

**Net Result** Euro - Million



Countries

The Value Chain

SUPPLIERS Maritime Service Providers Local Logistics Port Services SERVICES PROVIDED Agency services for liner ships Documentation Customs clearance CUSTOMERS Shipping Companies Charterers


Industries Actors

#### Our activities' perimeter

As a Shipping Agency, we combine our Liner and Tramp teams to represent major shipping line companies and provide port operations. Serving as line agents in Italy and the Balkans, we expanded through joint ventures with Turkish and Chinese lines. The Tramp and Liner units cooperate, providing agency services for vessels and cargoes, including barge transport, dry-bulk handling and project cargo assistance. We also specialize in assisting the steel industry at major Italian ports.







### Trade and Manufacturing

In 2023, the Trade & Manufacturing business unit, including Link Industries and Trasteel Group, achieved remarkable results.

Link Industries thrived thanks to synergies and performance from 2022. The construction industry benefited from tax breaks and government incentives, maintaining an upward trend and significant profits. Increased environmental awareness boosted the insulation sector, with investments in insulation reducing emissions in line with EU legislation.

The Decree on Fire Response in Ventilation Systems and the upcoming European Standard on Industrial Energy Efficiency prompted factories to improve energy efficiency, increasing demand for Link's insulation products. As the Group's ESG policy pioneer, Link Industries aims to comply with the new EU Regulation 2023/956, establishing the Carbon Border Adjustment Mechanism (CBAM) with stringent CO2 tariffs on imported goods. Trasteel Group's strong performance over the last three years highlights our effective vertical integration strategy started in 2020. While profit margins normalized after the 2021-2022 commodity price spike, the ongoing slab shortage in Europe, due to limited Ukrainian and Russian supply, allowed Officine Tecnosider to achieve record results in 2023.

Despite global geopolitical uncertainty and disrupted trade flows, the European steel market's reforms to meet the European Green Deal objectives are driving demand for commodity trading firms. Trasteel's product and capability portfolio remained diverse and expanded in 2023. A key acquisition was LIFI S.r.l., a tube manufacturer near Turin, strengthening our position in the automotive sector. Additionally, we acquired two rebar shaping centers in Poland and Romania, enhancing Trasteel's vertical integration.



#### **KPIs**





Companies

**Net Result** Euro – Million

Countries


### 24

Our activities' perimeter

The Trade and Manufacturing business unit of Fratelli Cosulich Group specializes in insulation and steel. With over 25 years of experience, we offer customized solutions for thermo-acoustic insulation, as well as supplying manhole and gully tops, fences, and building nets. Through strategic partnerships and trading expertise, we seize global logistics opportunities in the steel industry while prioritizing sustainability and supporting the decarbonisation process.

### The Value Chain







### **Trucking and Intermodal**

In 2023, our trucking and intermodal companies strengthened their structures by increasing the number of owned trucks and diversifying their services. This expansion allows us better to manage extra-Italian traffic for various commodities and clients.

Our primary focus has been on expanding our market reach, with Lorma Logistic, Ne, and Arko increasingly serving third-party clients. The declining contribution of group companies to these entities' revenue is a testament to our successful client base diversification. We have invested in diversifying our services, creating dedicated logistics areas that offer a comprehensive range of options such as storage, handling, tank heating, and cross-docking.

These enhancements are a clear indication of our commitment to meeting our clients' evolving needs, reassuring our stakeholders about our customer-centric approach. As part of our strategic growth plan, we are venturing into the steel industry, aiming to provide dedicated transportation services with specialized equipment to cater to the needs of major market players.

This strategic move not only strengthens our existing commercial relationships but also positions us favorably in a sector with high demand for reliable and well-structured carriers. These strategic investments are a clear sign of our optimism about the future prospects of the steel industry, instilling the same optimism in our stakeholders.

Our commitment to sustainability is still a top priority. Our transportation companies are significantly increasing their use of HVO (Hydrotreated Vegetable Oil), the first diesel made entirely from renewable raw materials, contributing to road transport's decarbonization.



#### **KPIs**

**EBITDA** Euro - Million



Companies

**Net Result** Euro - Million

Countries

6

Logistics Providers	
Fuel Suppliers	$\checkmark$
	SERVICES PROVIDE
	Trucking Services
	Intermodal Transport
	Logistics Coordination

The Value Chain

Our activities' perimeter

Exporters

The Trucking and Intermodal business unit of Fratelli Cosulich Group provides environmentally friendly road and intermodal transport services. With a focus on reducing air and noise pollution, we have invested in a fleet of over 90 trailers and 70 trucks and started a conversion to LNG. Operating from multiple offices in Northern Italy, we want to offer comprehensive coverage and are specialized in transporting tank containers for the food and chemical industry, as well as ADR cargo.





In 2023, Fratelli Cosulich Group's Yachting unit achieved milestones, reinforcing our industry position. Our acquisition of Monaco Yacht Partner (MYP) had a promising start, producing excellent results in its first full year.

The increase in turnover and synergies between MYP and Catalano Shipping Services led to successful cross-sales and integration of technical and supply competencies, bringing new clients to MYP.

In Croatia, we expanded significantly as a result of the merger and acquisition with Adriatic ASSA, providing comprehensive ship handling services in this growing region, holding immense potential for our future growth and success.

CSS Singapore, our venture in Asia, is not only thriving but also profitable despite the country's small yachting industry. Under

the leadership of our local management, the company is actively exploring new growth opportunities, further solidifying our presence in the region.

The launch of VERITAX and LOGNAV yielded positive results. VERITAX has a growing client base, but competition is fierce. LOGNAV has built a solid reputation and a growing clientele. We're looking into new markets like shipping and cruising and separating LOGNAV from VERITAX to improve lead conversion.

Operations in the Mediterranean and Pacific regions have rebounded following COVID-19, with positive overall results varying by agency. These developments highlight our Yachting division's strong financial impact and strategic growth, ensuring its position as a critical contributor to the Group's success.



#### **KPIs**

**EBITDA** Euro – Million



0.9

**Net Result** Euro – Million

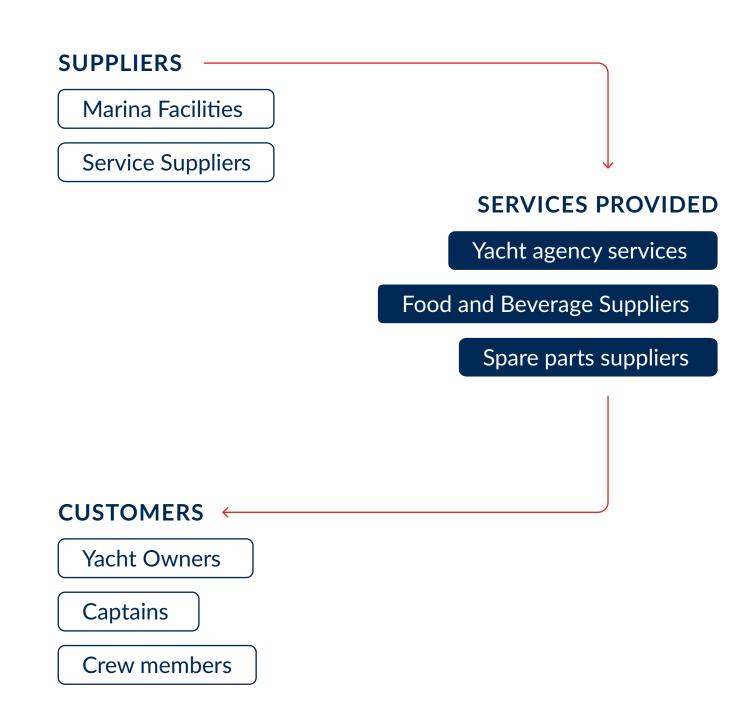
**Countries** 



# 16

8

### The Value Chain



#### Our activities' perimeter

The Yachting and Cruise Agency of the Fratelli Cosulich Group provides tailored services for yachts of all sizes, including additional assistance as needed. With a strong market share and a worldwide presence across three continents, we set the industry standard. Our skilled staff, strategic locations, and comprehensive range of services ensure accurate and customized support for technical, logistical, and agency needs of affluent customers and their representatives.





### **Catering and Provisioning**

In 2023, the Catering and Provisioning division of Fratelli Cosulich Group saw continued growth and positive developments. We acquired several new contracts in Italy and Brazil, ensuring consistency in the turnover level.

In Italy, a new contract signed towards the end of the year resulted in a 20% increase in vessels served by a prominent player in the ferry sector.

However, the operational increase did not fully translate into the net result due to a significant rise in the cost of primary goods, which presented a considerable challenge. Despite this, our Catering division demonstrated its adaptability by maintaining the same level of service quality, absorbing these costs, and therefore generating a decrease in net profit. In Brazil, we made a strategic move by establishing a new company aimed at investing in a multifunctional asset in the Macaé area. This new facility, offering restaurant services to local workers and providing training opportunities for our staff, is a significant step towards enhancing our service offerings and strengthening our market presence in Brazil, instilling optimism for the future growth of our Catering division.

Despite these challenges, our ability to secure new contracts and expand our operations in Italy and Brazil underscores our resilience and adaptability. These developments highlight the solid financial impact and strategic growth within our Catering division, securing its role as a crucial contributor to the Group's performances.



#### **KPIs**

**EBITDA** Euro – Million



Companies

**Net Result** Euro - Million



Countries

#### The Value Chain

SUPPLIERS	
Food and Beverage Suppliers	
Spare parts Suppliers	$\checkmark$
	SERVICES PROVIDED
	Provisioning Services
Catering for ma	aritime and offshore industries
	Ship chandling supplies
CUSTOMERS ←	
Shipping Companies	
Offshore Units	

#### Our activities' perimeter

The Catering business unit of the Fratelli Cosulich Group manages comprehensive catering and victualling operations since 1946. We provide high-level services, delivering provisions 24/7 on board and offshore. With expertise in serving various types of ships worldwide, we create a homely atmosphere for crew and guests, collaborating closely with other Group units for a seamless experience.






In 2023, the Information Technologies unit strengthened its position as a pillar in the Fratelli Cosulich Group by driving innovation and expanding capabilities. The acquisition of Argenton & Soci, specializing in satellite telecommunications for cargo fleets and megayachts, added expertise and synergies with our shipowning and yachting operations. Another notable development was the launch of the communication agency OLIVE at the end of the year, formed with three experienced professionals, broadening our operations.

GeneSYS continued supporting all Group companies in IT, Software Development, Business Intelligence, and Marketing. In 2023, GeneSYS grew its workforce by 40% and opened trainee positions for young talent. Despite nearing 30 years of operation, the company's average age remains 39.8 years, maintaining youthful innovation.

Comunico expanded its business analyst team to aid in business intelligence, making significant progress in project ma-



nagement and collaborating with major engineering and construction players.

Argenton & Soci focused on service margins, achieving success despite a decrease in managed ships. The business model anticipates lower revenue while maintaining or improving margins with higher volumes. Argenton relocated to the Genoa HQ to enhance collaborative strategy development.

OLIVE combines GeneSYS's B2B marketing expertise with B2C communication, offering new services to Group clients and positioning itself as a unique player in logistics, digital services, and communication. The announcement of OLIVE has sparked significant interest, and the company has already begun operations.

These ventures elevate GeneSYS to a small holding company within the Group, known as "Cosulich Digital," with nearly 5 million euros in revenue and plans for significant growth over the next five years.

#### **KPIs**

**EBITDA** Euro – Million



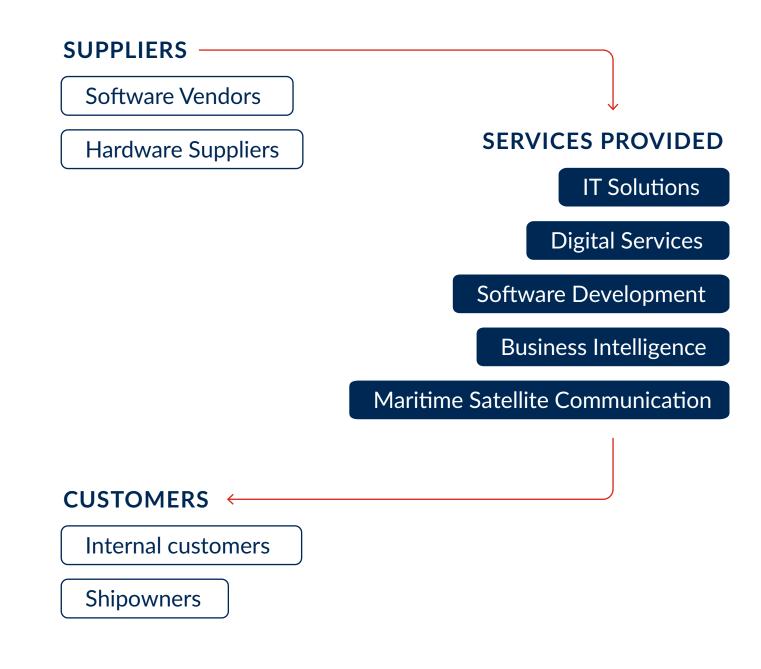
Companies

**Net Result** Euro – Million



Country

#### The Value Chain



#### Our activities' perimeter

Fratelli Cosulich Group's IT division provides innovative services using cutting-edge technology. We provide tailored solutions and seamless connectivity through our areas of expertise in Information Technologies, Business Intelligence, Software Development, Marketing, Project Management, and Maritime Satellite Communication. This unit is critical in providing reliable technology, web, and software solutions to improve efficiency, knowledge sharing, and cost reduction across our business units.



#### INSIGHT

### Using technologies to create connections among operations

The acquisition was concluded by GeneSYS Informatica, the corporate IT entity within the Fratelli Cosulich Group. GeneSYS is a company with 30 years of experience in corporate technologies solutions.



With the acquisition of Argenton & Soci, Fratelli Cosulich Group has taken a significant step forward, providing now also satellite telecommunications capabilities, creating immediate synergies with its IT, shipowning and yachting activities.

The company was founded in Genoa in 1986 and has since grown to become a major Italian player in the maritime satellite communications industry, providing services specifically tailored to commercial ships and superyachts worldwide.

With extensive experience and key partnerships with industry leaders such as KVH, Navarino, Speedcast and others, Argenton & Soci provides a comprehensive suite of certified technical assistance and commercial support for satellite communication hardware and software.

This extensive service portfolio ensures seamless connectivity and operational efficiency for high-demanding customers trading worldwide.




The acquisition was concluded by GeneSYS Informatica, the corporate IT entity within the Fratelli Cosulich Group. GeneSYS is a company with 30 years of experience in corporate technologies solutions, that operates in IT Infrastructure, Software development, Business Intelligence solutions and Digital communication.

Now with a strategic alignment aimed at bolstering market presence and fostering new avenues of growth. Matteo Cosulich, Vice-Chairman of the Group, President GeneSYS Informatica and CEO of Fratelli Cosulich Group, underscores that it follows the first acquisition of Comunico S.r.l. in 2020, this move further solidifies their commitment to growth through mergers and acquisitions, enhancing service offerings and diversifying the portfolio offer.



27






In 2023, our Insurance Broking Business Unit met significant milestones, expanding our service portfolio and market reach. We completed the General & Product Liability Master Program for the Group's Trade and Manufacturing businesses and the Cargo Insurance Master Program for the Freight Forwarding business. This strengthened our ability to provide comprehensive coverage and risk management solutions that are tailored to our clients' needs.

We also launched a comprehensive Trade Credit Master Program, which expanded on the existing Bunker Oil Trade Credit Insurance coverage. This initiative, along with the implementation of a dedicated Marine Claims Handling team, ensures that we are there for our clients in every situation, even in situations that are not strictly insurance-related. This reinforces our commitment to comprehensive support and excellence, instilling a sense of security and trust in our clients.

Our team has grown with new professionals to support the expansion of our activities, reflecting our ongoing pursuit of excellence. These strategic enhancements have improved our operational efficiency and strengthened our market position, allowing us to provide superior value to our clients and stakeholders.

Overall, 2023 was a year of strategic growth and enhanced capabilities for our Insurance Broking Business Unit. It has established itself as a market leader, reaffirming our commitment to providing tailored, high-quality solutions. This should reassure our stakeholders and instill confidence in our ability to meet their needs.



#### **KPIs**

**EBITDA** Euro – Million



**Net Result** Euro – Million

Country

The Value Chain

#### SUPPLIERS

**Reinsurance Companies** Risk Assessment Firms SERVICES PROVIDED Insurance Brokerage **Risk Management** Claims handling Shipping Companies Logistic operators **Public Entities** 

#### Our activities' perimeter

Cosulich Assicurazioni S.r.l., established in 2011, is the dedicated insurance department of our Group, with offices located in Genoa. Initially focused on serving our maritime clients, we now provide comprehensive consultancy and analysis, specializing in risk management, policy drafting, claims handling, and employee assistance. Our goal is to support both our Group companies and their clients, particularly in the logistics sector.








### **Business & Leisure Travel**

In 2023, our Business and Leisure Travel Unit, which included Fratelli Cosulich S.p.A. and Griffin Marine Travel Italy, delivered outstanding results. Fratelli Cosulich S.p.A. achieved its best economic performance in 20 years, outpacing pre-pandemic revenue. We strengthened collaborations with public and private sector companies, including Trasteel, to improve internal Group synergies.

To meet the changing needs of business travellers, we partnered with innovative startups to provide team-building and workshop activities. These initiatives foster a positive and inclusive workplace culture, transforming traditional business travel into enriching experiences. Our commitment to sustainability has led us to adopt eco-friendly practices and assist clients with green travel policies.

We increased our workforce in Trieste and Naples to handle increased workloads. Our consolidation services expanded, forming a network of agencies throughout Italy that rely on Fratelli Cosulich for their air ticketing needs. In the Leisure segment, we provided one-of-a-kind travel solutions by leveraging our Welcome Travel network, cementing our position as a leader.

Griffin Marine Travel Italy maintained a stable performance, compensating for lost work with new contracts and recovering key accounts. Despite challenges, we delivered consistent revenue and successfully managed unfavourable exchange rates. Looking ahead, our primary goal remains maintaining high service levels and maximising profit while navigating a competitive sector in collaboration with our shareholders.



#### **KPIs**

**EBITDA** Euro – Million

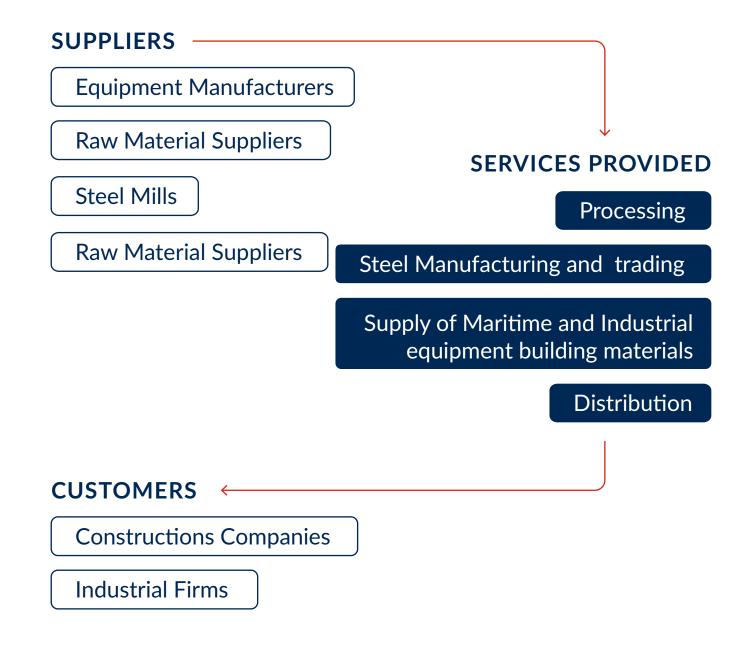


**Companies Countries** 

**Net Result** Euro – Million




#### The Value Chain



#### Our activities' perimeter

Our Business and Leisure Travel unit, active since 1922, offers comprehensive travel solutions for corporate clients, maritime personnel, B2B clients, and final customers. With a focus on personalized experiences, our professional team creates tailored itineraries that exceed expectations. This department is a key part of our business, and whether it's business travel, specialized services for seafarers, travel management solutions, or bespoke travel experiences, we always deliver integrated solutions that meet diverse needs.





### Manning and Training

In 2023, our Manning and Training business unit, which includes Fratelli Cosulich S.p.A. and Gente di Mare, experienced significant growth. New customers and expanded contracts caused a substantial increase in our activities. Fratelli Cosulich SpA worked to increase its market share in the oil and gas sector, drawing on its extensive experience to remain a reliable partner. With increased shipowning activity, the Manning office effectively managed crews worldwide.

Our strategic acquisition of Gente di Mare was a significant step in enhancing our training capabilities. As a certified centre, Gente di Mare provides tailored courses that address specific needs at its Leghorn location. In 2023, Gente di Mare expanded its focus beyond cargo and ferry crews, entering into agreements for yacht crew training.

The addition of new offices in Genoa and Trieste further strengthens our ability to serve major Italian ports, demonstrating our strategic vision and commitment to growth. Our maritime training strategy focuses on resource optimization and professional development, reinforcing our industry leadership. Improving training and recruitment processes has strengthened our market position and added value to stakeholders.

Overall, 2023 represented measurable progress for our Manning and Training business unit, with a continued commitment to high-quality service and operational excellence.



#### **KPIs**

**EBITDA** Euro – Million

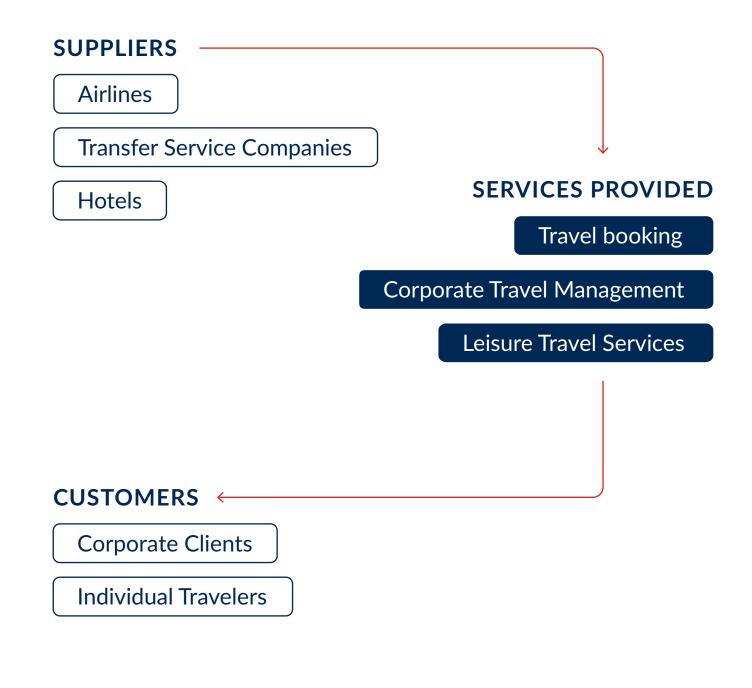


**Net Result** Euro – Million

Country

Companies

### The Value Chain



#### Our activities' perimeter

The Manning and Training unit of Fratelli Cosulich Group offers staffing and crewing services to industries such as Oil & Energy and maritime. With our expertise in crew management, we provide effective solutions for filling all ranks and meeting diverse personnel requirements. Our Italian Training center offers a wide range of certifications for the different personell required onboard and onshore.





### Warehousing and Depot

The Fratelli Cosulich Group's warehousing sector is a diverse and important part of our logistics operations, combining strengths from various regions to provide tailored global solutions, improving service offerings and operational efficiency.

In 2023, our Turkish operations produced satisfactory results, broadening our client base and diversifying commodities through customs services, picking, and distribution. This expanded our portfolio and solidified our position in the Turkish market.

We plan significant investments in Italy, Slovenia, and Croatia to improve facilities and assets, thereby expanding this synergistic sector and supporting our shipping and logistics operations. In Milan, we expanded beyond warehousing to include distribution to final customers and groupage container services for various European destinations, cementing Milan as a key logistics hub. At the Ambro Terminal in Marghera, we expanded our customers' base and container repair activity, doubling our space for more efficient logistics, cross-docking, and container storage, significantly increasing operational capacity and services.

Our warehouse and depot services, under Morgan 4Ship and Fratelli Cosulich do Brasil (FCdB), provide tailored global solutions. Since acquiring Morgan 4Ship's bonded warehouse in Leghorn in 2018, we expanded maritime capabilities with flexible fiscal handling and storage solutions. Our 6,000-square-meter Macaè office and warehouse in Brazil continue to play an important role in our global logistics network. In 2023, we began food and beverage groupage and storage operations, incorporating a photovoltaic plant for power needs. Additionally, we partnered with a major Italian eCommerce distributor, opening new development opportunities.



#### **KPIs**

**EBITDA** Euro – Million



Companies

**Net Result** Euro – Million

Countries

8

Storage Equipment Providers	
IT Systems Providers	$\checkmark$
Port Services	SERVICES PROVIDED
)	Warehousing services
	Depot Management
	Inventory Control

### Our activities' perimeter

Manufacturers

The Value Chain

Our Warehousing and Depot unit offers diversified and tailored solutions to meet customer needs. With multiple facilities across Italy and international locations, we provide storage for various goods, including foodstuffs, and specialize in container handling, maintenance, and cleaning. Our strategic locations near ports and airports ensure efficient connections, while promoting synergic cooperation with other business units within the Fratelli Cosulich Group for high-quality and well-timed services to our customers.



#### INSIGHT

# **TRASGO vertical logistics** comprehensive solutions

TRASGO provides a robust response to the changing logistical needs, and innovation is enabling us to provide our customers with real solutions. However, what really matters is showing that, just like in life, finding the right partners to create the conditions for joint investment is crucial.





Thanks to the efforts made last year, Fratelli Cosulich Group has announced in the first days of 2024 the acquisition of TRASGO, a leader in integrated logistics in Italy. A significant financial investment made together with COSCO Europe, through the affiliated company COSCOS, marks a pivotal expansion in the group's logistics capabilities.

320 UNITS

日 310K

Founded in 1981 in Novara, Italy, TRASGO has steadily evolved into a powerhouse in the logistics sector. The company offers a broad spectrum of services, including transport, warehousing, customs operations, cargo handling, but also trade fair logistics, and direct warehouse management. With 14 warehouse facilities spanning nearly 300,000 square meters and a fleet exceeding 320 trucks and handling units, TRASGO's infrastructure positions it as a key player in the industry.

By integrating TRASGO's extensive network and expertise, the Group aims to deliver seamless logisti-



cs solutions across various sectors, highlighting the importance of forging international partnerships and creating synergies that add significant value to all stakeholders.

Chairman Augusto Cosulich emphasized the acquisition's strategic importance, stating, "A significant milestone for the Fratelli Cosulich Group. TRASGO provides a robust response to the changing logistical needs, and innovation is enabling us to provide our customers with real solutions. However, what really matters to me is showing that, just like in life, finding the right partners to create the conditions for joint investment is crucial. It's time to underline that it is possible to grow together".

As TRASGO embarks on its new chapter under the Fratelli Cosulich Group, we are confident that combining strengths and shared vision promise to drive innovation and deliver unparalleled logistics solutions.

32



3.

# 2023 Consolidated Financial Statement



2023 has concluded, and I would like to use classical music to describe our journey in the last 365 days. Suppose music and companies are similar, where the first is the culmination of meticulously scored notes played together by musicians, and the latter is the harmony of operational numbers and accounting teams' efforts under the genius of its management.

Well, as already shared, 2022 was exceptional due to a series of macroeconomic factors that we managed to exploit positively at our convenience. And it followed our best year ever in 2021, which seemed unbeatable. After such extraordinary years, 2023 could be seen as a significant downturn. However, just like some classical music that can show beauty from the change of the tone, 2023 will be recorded as our second-best year ever. As you see, an actual fall but a continuous growth, cleansed of extraordinary events.

Despite the challenges of higher interest rates and stable low freight rates, bunker fuel and steel prices, our financial performance for 2023 remained robust. Our turnover, at €1.9 billion, saw a 14% decrease, primarily due to these macroeconomic factors. However, this was not a decline in our activities, but a testament to our ability to navigate through adverse conditions. Our EBITDA, at €49.9 million, showed a 27% decrease, reflecting the impact of investments and macroeconomic factors on the outcome. Yet, it also underscored the effectiveness of our strategy. The Group Net Result was €30.2 million, a 42% decrease from our best-ever year result, but resulting in our second-best year ever yet. Our Consolidated Net Equity, which includes third-party shares, has continued to rise, approaching now

€250 million. Our equity ratios involving both EBITDA and Net Equity remain those of an investment-grade company, very far from the covenants imposed by Financial institutions.

The independent external Creditreform, a leading European provider of business information and credit ratings, will, once again, assess our financial results. Our Group rating "BB stable" obtained through 2022 performances demonstrates transparency and operational excellence, putting us on par with other vital players in the global competitive landscape. Being the Chief Financial Officer is not only about inspection of numbers, but mostly about creating human relationships with the top management and stakeholders, building a common ground of trust. I am pleased by the human and professional relationship we built with the international bank system who recognized and supported our Group' strategy: thanks to their assistance, we were able to turn several of our business ideas into reality. They helped us to increase our financial strength, concluding better investments, targeting a growth in business and job opportunities rather than just short-term gains.

In 2023, we made significant investments, securing four vessels, including two Dry Cargo vessels and two new Bunker Tankers Vessels, totaling almost €50 million in assets. Additionally, we concluded five M&A operations across all business units and established six new companies to expand our market presence.

The Group is very powerful because we are determining our tomorrow



with a 360° approach, including our ESG initiatives that reflect our commitment to sustainability and responsible business practices. Our Corporate ESG plan has now gained momentum and you will find more information in this Annual Report: our target is to be fully compliant in advance compared to the 2025 regulations impacting all companies. Thanks to Giulia Cosulich, our ESG Corporate Director, and her team for the extraordinary work conducted so far. We hope to inspire others and positively contribute to the environment and society by setting a virtuous example in our industry.

In conclusion, my tribute goes to the Cosulich family's steady management, which has built a Group I am proud to represent for over 20 years now. Their greatest qualities are the combination of their simplicity and wisdom, transforming teams' ideas into actions and providing power and strength to value-added business flows. This means one thing, we are a Group with a goal: Empowering Business Ideas.

**Stefano Abate** CFO of Fratelli Cosulich Group



34



Fratelli Cosulich Group's EBITDA for 2023 was Euro 49.933 thousand, reflecting a 27% decrease compared to 2022. This reduction underscores the impact of significant investments and macroeconomic factors, yet also highlights the effectiveness of our strategic approach. The net profit attributable to Fratelli Cosulich Group's shareholders was Euro 23.007 thousand in 2023, marking a 42% decrease from the previous year. Nevertheless, this still represents our second-best year ever, emphasizing our ability to navigate challenging conditions.

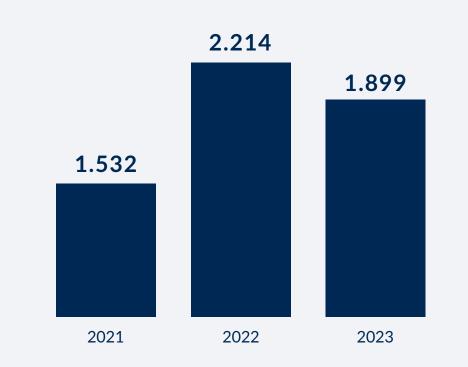
The total net equity, including third-party shares, reached Euro 249.874 thousand in 2023. This steady growth in equity demonstrates our commitment to reinvesting earnings and creating strong foundations for future growth. Notably, third-party net equity accounted for Euro 23.200 thousand of this total, reflecting our collaborative approach and stakeholder confidence.

Throughout 2023, we continued to invest strategically. Our capital expenditure included the acquisition of four vessels, totaling nearly Euro 50 million in assets. Additionally, we completed six M&A operations and established six new companies, further expanding our market presence and enhancing our competitive edge. Despite higher interest rates and decreasing freight rates, our companies delivered remarkable results.

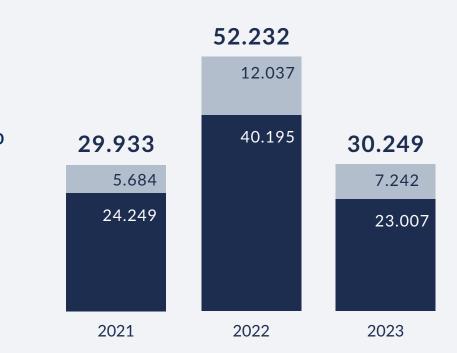
In conclusion, the Group's ability to navigate through adverse conditions, make strategic investments, and maintain a stable equity growth highlights our resilience and forward-looking vision. **Turnover** Fratelli Cosulich Group Euro - Millions

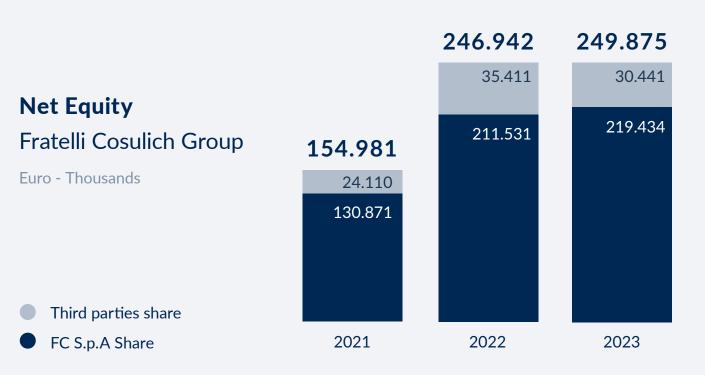
**Net Profit** Fratelli Cosulich Group Euro - Thousands

Third parties shareFC S.p.A Share













A. OPERATING CASH FLOW	31/12/2023	31/12/2022	RATIOS, THOUSANDS EURO	2023		202	2
1. Profit (loss) before tax, interest, dividends and Asset disposal	35.964.347	64.377.982		30.684		46.701	
2. Cash Flow before Working Capital movements	52.910.820	74.449.209	E.B.I.T./Net Invested	3	3,9% —		12,7%
3. Cash Flow after Working Capital movements	70.963.896	50.766.191		783.208		0,0%	
A. Operating Cash Flow	72.840.538	48.868.097		30.684		46.701	
			E.B.I.T./Turnover	1.899.952	1,6% —	0,0%	2,1%
B. INVESTMENT CASH FLOW	31/12/2023	31/12/2022		1.077.732		0,0 %	
Tangible Assets investments	-69.707.226	-21.425.491	E.B.I.T.D.A./Turnover	49.933		68.675	3,1%
Intangible Assets investments	-3.890.925	-5.519.899		1.899.952	2,6% —	0,0%	
Financial Assets investments	4.485.742	-34.245.692					
B. Investment Cash Flow	-69.112.409	-61.191.082	N.F.P./E.B.I.T.D.A.	-100.333	-2,0 —	-79.824	-1,2
				49.933	-2,0	0,0	
C. FINANCIAL CASH FLOW	31/12/2023	31/12/2022	N.F.P./Net equity	-100.333		-79.824	32%
C. Financial Cash Flow	8.408.159	38.721.501			40% —		
				249.875		0%	
D. INCREASE/DECREASE OF CASH (A+B+C)	31/12/2023	31/12/2022		-100.333		-79.824	
			N.F.P./Non-current fixed assets		33% —	0%	-32%
Cash as at 01/01	109.029.435	82.630.919		304.807		0%	
Cash as at 31/12	121.165.723	109.029.435					

A. OPERATING CASH FLOW	31/12/2023	31/12/2022	RATIOS, THOUSANDS EURO	2023		202	22
1. Profit (loss) before tax, interest, dividends and Asset disposal	35.964.347	64.377.982		30.684		46.701	
2. Cash Flow before Working Capital movements	52.910.820	74.449.209	E.B.I.T./Net Invested		3,9%		12,7%
3. Cash Flow after Working Capital movements	70.963.896	50.766.191		783.208		0,0%	
A. Operating Cash Flow	72.840.538	48.868.097		30.684		46.701	
			E.B.I.T./Turnover	1.899.952	1,6%	0,0%	2,1%
B. INVESTMENT CASH FLOW	31/12/2023	31/12/2022				_,	
Tangible Assets investments	-69.707.226	-21.425.491	E.B.I.T.D.A./Turnover	49.933	2,6%	68.675	3,1%
Intangible Assets investments	-3.890.925	-5.519.899		1.899.952		0,0%	
Financial Assets investments	4.485.742	-34.245.692					
B. Investment Cash Flow	-69.112.409	-61.191.082	N.F.P./E.B.I.T.D.A.	-100.333	-2,0	-79.824	-1,2
				49.933		0,0	
C. FINANCIAL CASH FLOW	31/12/2023	31/12/2022		-100.333		-79.824	
C. Financial Cash Flow	8.408.159	38.721.501	N.F.P./Net equity		-40%		-32%
				249.875		0%	
D. INCREASE/DECREASE OF CASH (A+B+C)	31/12/2023	31/12/2022		-100.333		-79.824	
			N.F.P./Non-current fixed assets		-33%		-32%
Cash as at 01/01	109.029.435	82.630.919		304.809		0%	
Cash as at 31/12	121.165.723	109.029.435					

A. OPERATING CASH FLOW	31/12/2023	31/12/2022	RATIOS, THOUSANDS EURO	2023		202	22
1. Profit (loss) before tax, interest, dividends and Asset disposal	35.964.347	64.377.982		30.684		46.701	
2. Cash Flow before Working Capital movements	52.910.820	74.449.209	E.B.I.T./Net Invested		3,9% 783.208		12,7%
3. Cash Flow after Working Capital movements	70.963.896	50.766.191		783.208		0,0%	
A. Operating Cash Flow	72.840.538	48.868.097		30.684		46.701	
			E.B.I.T./Turnover	1.899.952	1,6%	0,0%	2,1%
B. INVESTMENT CASH FLOW	31/12/2023	31/12/2022					
Tangible Assets investments	-69.707.226	-21.425.491	E.B.I.T.D.A./Turnover	49.933	2,6%	68.675	3,1%
Intangible Assets investments	-3.890.925	-5.519.899		1.899.952		0,0%	
Financial Assets investments	4.485.742	-34.245.692				_,	
B. Investment Cash Flow	-69.112.409	-61.191.082	N.F.P./E.B.I.T.D.A.	-100.333	-2,0	-79.824	-1,2
				49.933		0,0	
C. FINANCIAL CASH FLOW	31/12/2023	31/12/2022		-100.333		-79.824	
C. Financial Cash Flow	8.408.159	38.721.501	N.F.P./Net equity		-40%		32%
				249.875		0%	
D. INCREASE/DECREASE OF CASH (A+B+C)	31/12/2023	31/12/2022		-100.333		-79.824	
D. INCREASE/DECREASE OF CASH (ATD+C)	31/12/2023	31/12/2022	N.F.P./Non-current fixed assets		-33%		-32%
Cash as at 01/01	109.029.435	82.630.919		304.809		0%	
Cash as at 31/12	121.165.723	109.029.435					

A. OPERATING CASH FLOW	31/12/2023	31/12/2022	RATIOS, THOUSANDS EURO	2023		202	22
1. Profit (loss) before tax, interest, dividends and Asset disposal	35.964.347	64.377.982		30.684		46.701	
2. Cash Flow before Working Capital movements	52.910.820	74.449.209	E.B.I.T./Net Invested		3,9%		— 12,7%
3. Cash Flow after Working Capital movements	70.963.896	50.766.191		783.208		0,0%	
A. Operating Cash Flow	72.840.538	48.868.097		30.684		46.701	
			E.B.I.T./Turnover		1,6%		2,1%
	21/12/2022	21/12/2022		1.899.952		0,0%	
B. INVESTMENT CASH FLOW	31/12/2023	31/12/2022	E.B.I.T.D.A./Turnover	49.933	2,6% -	68.675	- 3,1%
Tangible Assets investments	-69.707.226	-21.425.491					
Intangible Assets investments	-3.890.925	-5.519.899		1.899.952	2,070	0,0%	5,170
Financial Assets investments	4.485.742	-34.245.692					
B. Investment Cash Flow	-69.112.409	-61.191.082	N.F.P./E.B.I.T.D.A.	-100.333	2.0	-79.824	-1,2
				49.933	-2,0	0,0	
C. FINANCIAL CASH FLOW	31/12/2023	31/12/2022		-100.333		-79.824	
C. Financial Cash Flow	8.408.159	38.721.501	N.F.P./Net equity		-40%		32%
				249.875		0%	
				-100.333		-79.824	
D. INCREASE/DECREASE OF CASH (A+B+C)	31/12/2023	31/12/2022	N.F.P./Non-current fixed assets		-33%		-32%
Cash as at 01/01	109.029.435	82.630.919		304.809		0%	
Cash as at 31/12	121.165.723	109.029.435					





# Balance sheet & Income statement

ASSETS	31/12/2023	31/12/2022
B. FIXED ASSETS		
INTANGIBLE ASSETS		
1) Incorporation procedure cost	4.282	6.336
4) Concessions, licences and similar	558.182	488.626
7) Consolidation differences	10.795.516	9.588.732
8) Other	1.587.129	1.708.367
TOTAL INTANGIBLE ASSETS	12.945.109	11.792.063
I TANGIBLE ASSETS 1) Land and buildings	21.839.152	22.012.908
2) Plant and machinery	5.054.654	5.097.00
2 bis) Ships	133.510.083	74.419.923
<ul><li>3) Fixtures, fitting, tools and equipment</li></ul>	697.895	1.040.09
4) Other tangible assets	5.297.612	4.021.002
5) Other fixed assets in progress	17.955.671	20.442.52
TOTAL TANGIBLE ASSETS	184.355.067	127.033.450
<ol> <li>Shares in:</li> <li>a) Subsidiaries</li> </ol>	472.027	603.713
b) Affiliated Companies	84.922.238	84.154.854
d bis) Other shares	46.331	99.14
2) Receivables		
b) From affiliated companies		
Receivable within next year	15.875.927	16.531.864
c) From parent companies		
Receivable within next year	1.400.000	1.400.000
d bis) From Others		
Receivable within next year	66.461	44.290
Not Receivable within next year 3) Other Investments	4.725.495	4.795.494 58.65
•	407 500 470	
TOTAL INVESTMENTS	107.508.479	107.688.013
STOCKS		
4) Finished goods for resale	7.476.133	9.784.105
TOTAL STOCK	7.476.133	9.784.105
I ACCOUNTS RECEIVABLE 1) From debtors		
Receivable within next year	308.737.879	263.234.072
3) From Affiliated Companies		
Receivable within next year	2.268.104	8.393.074
5) From Companies subject to control of Parent Companies		
5 bis) Taxes receivable		
Receivable within next year	7.385.456	4.124.122
5 ter) Taxes advance payment Receivable within next year	3.553.554	2.461.500
quater) From Others		
Receivable within next year	8.972.417	7.820.54
	330.917.410	286.033.320
<ul><li>II NOT FIXED INVESTMENTS</li><li>6) Other investments</li></ul>	14.887.657	11.808.890
TOTAL NOT FIXED ASSETS	14.887.657	11.808.890
V LIQUID ASSETS		
1) Bank and postal deposits	120.410.175	108.048.450
2) Cheques	313.164	488.833
3) Cash and cash equivalents	442.384	492.152
TOTAL LIQUID ASSETS	121.165.723	109.029.43
TOTAL CURRENT ASSETS C.	474.446.923	416.655.750
D. TOTAL PREPAYMENTS AND ACCRUED INCOME	3.952.262	3.906.865
TOTAL ASSETS (A+B+C+D)	783.207.840	667.076.145

LIABILITIES	31/12/2023	31/12/2022
A. NET EQUITY		
I Share Capital	2.000.000	2.000.000
IV Legal reserve	400.000	400.000
VII Re-evaluation reserves	4.866.433	4.866.433
4) Free reserve	2.115.213	2.115.213
VIII Group retained earnings carry forwards	193.805.182	168.713.913
IX Group Net profit of the year	23.006.958	40.195.226
X Negative Reserve for own shares	-6.760.000	-6.760.000
TOTAL GROUP NET EQUITY	219.433.786	211.530.785
XI Third parties Net Equity	23.199.091	23.374.665
XII Third parties Net profit of the year	7.241.877	12.036.589
TOTAL CONSOLIDATED NET EQUITY A.	249.874.754	246.942.039
B. PROVISION FOR LIABILITIES AND CHARGES		
1) Provision for pensions and similar obligations	555.607	469.406
2) Provision for deferred income taxes	932.896	641.274
3) Negative financial derivatives instruments	-	-
4) Other provisions	11.552.561	10.590.513
TOTAL PROVISION FOR LIABILITIES AND CHARGE B.	13.041.064	11.701.193
C. TOTAL STAFF SEVERANCE FUND	3.957.646	3.609.695

TOTAL A	CCOUNTS PAYABLE D.	506.959.309	400.540.624
	Receivable within next year	35.958.910	11.128.824
14)	Other accounts payable		
	Receivable within next year	3.275.221	2.490.935
13)	Social security		
	Receivable within next year	2.253.239	7.866.474
12)	Taxes payable		
11)	Accounts payable to parent companies		
	Receivable within next year	3.736.228	3.826.518
10)	Accounts payable to affiliated companies		
	Receivable within next year	225.349.220	174.565.661
7)	Accounts payable to suppliers		
	Not Receivable within next year	4.092.933	4.977.251
	Receivable within next year	1.390.896	1.104.785
5)	Accounts payable to third party lenders		
	Not Receivable within next year	107.046.687	62.390.993
	Receivable within next year	123.855.975	132.189.183
4)	Accounts payable to banks		

TOTAL LIABILITIES (A+B+C+D+E)

E. TOTAL ACCRUALS AND DEFERRED INCOME

783.207.840 667.076.145

4.282.594

9.375.067

D. ACCOUNTS PAYABLE

	31/12/2023	31/12/2022
A. REVENUES		
1) Turnover	1.887.324.690	2.206.881.361
2) Inventory change (finished and semi-finis.prod.)	-72.834	205.258
5) Other income	12.700.034	7.099.696
TOTAL REVENUES A.	1.899.951.890	2.214.186.315
B. COST OF SALE		
6) Raw materials and consumables	-1.582.813.358	-1.852.326.482
7) Rendering of services	-198.824.025	-243.150.754
<ul><li>8) Enjoyments of third parties property</li><li>9) Wages</li></ul>	-3.641.311	-3.367.281
a) Salaries and wages	-46.323.229	-36.785.516
b) Social security	-8.728.174	-7.187.287
c) Staff severance fund	-1.477.294	-1.510.242
d) Provident fund	-525.656	-438.875
e) Other costs for employees	-844.935	-668.187
10) Depreciation and amortisation		
a) Amortisation on intangible assets	-2.737.877	-1.842.233
b) Amortisation on tangible assets	-12.385.615	-10.557.207
c) Other wirte-downs of assets		
d) Write-downs of receivable (current assets)	-4.038.197	-4.829.342
<ul> <li>11) Inventory change, raw materials and consumables</li> <li>12) Pick records</li> </ul>	-2.189.074	2.668.073
<ul><li>12) Risk reserve</li><li>13) Other provisions</li></ul>	-88.042	-4.744.982
<ul><li>13) Other provisions</li><li>14) Other expenses</li></ul>	-4.651.557	-2.744.908
TOTAL COST OF SALE B.	-1.869.268.344	-2.167.485.221
DIFFERENCE BETWEEN REVENUES AND EXPENSES (A-B)	30.683.546	46.701.094
C. FINANCIAL INCOME AND COSTS		
<ul><li>15) Income from share in:</li><li>a) Controlling companies</li></ul>		
b) Affiliated companies	6.303.878	4.335.707
e) Other companies	14.131	1.003.707
16) Other financial income	1.101	
c) of current assets	-	
d) Other financial income	3.962.921	1.702.204
17) Interest payable and similar costs	-13.970.698	-8.597.949
Bis) Profit/Loss on exchange rate	974.593	3.825.236
TOTAL FINANCIAL INCOME AND COSTS C.	-2.715.175	1.265.198
D. OFFSETTING ADJUSTMENTS OF FINANCIAL ASSETS		
18) Write-ups:		
a) of shareholdings	20.560.927	23.168.116
19) Write downs:	-16.254.719	-9.316.464
	-10.234./17	7.010.10
a) of shareholdings		
a) of shareholdings TOTAL OFFSETTING ADJUSTMENTS OF FINANCIAL ASSETS D.	<b>4.306.208</b>	13.851.652
a) of shareholdings		
a) of shareholdings TOTAL OFFSETTING ADJUSTMENTS OF FINANCIAL ASSETS D.	4.306.208	13.851.652
<ul> <li>a) of shareholdings</li> <li>TOTAL OFFSETTING ADJUSTMENTS OF FINANCIAL ASSETS D.</li> <li>RESULT BEFORE TAXES (A-B+-C+-D+-E)</li> <li>20) Taxes on income for the year</li> </ul>	<b>4.306.208</b> <b>32.274.579</b> -2.025.744	<b>13.851.652</b> <b>61.817.94</b> -9.586.129
<ul> <li>a) of shareholdings</li> <li>TOTAL OFFSETTING ADJUSTMENTS OF FINANCIAL ASSETS D.</li> <li>RESULT BEFORE TAXES (A-B+-C+-D+-E)</li> <li>20) Taxes on income for the year</li> </ul>	<b>4.306.208</b> <b>32.274.579</b> -2.025.744	<b>13.851.652</b> <b>61.817.944</b> -9.586.129



#### **GROUP'S PROFILE**

The Fratelli Cosulich S.p.A. Group carries out its business in the maritime services sector through almost all the companies in the Group.

In addition to carrying out the ordinary holding activity, the parent company operates as a shipping agent and general agent for major international shipping companies.

As far as the Group is concerned, the main activities are identifiable in bunker trading, shipping and shipping agency activities, and shipping and road transport.

Always through the parent company, Fratelli Cosulich S.p.A. and its subsidiaries provide crew management services, brokerage services on bunkering, maritime agency services for important shipowners and mega yachts, to finish with services relating to air and tourist transport.

Through the subsidiary Genesys Informatica S.r.I., Comunico S.r.I., and the newly acquired Argenton & Soci S.r.I., service activities are carried out in the IT sector, with particular reference to the trade and installation of hardware and software products, consultancy and design activities in the industries mentioned above and customized business intelligence and data management solutions as well as satellite telecommunications services for naval equipment.

Finally, through Link Industries S.p.A. and its related companies, the Group operates as a trader in the market for insulating materials and iron products.

Through the shareholding in the Trasteel Group, an international trader operating in the steel sector, the distribution of electrodes and refractories, non-ferrous metals, and the controlling interests held by the latter, the Cosulich Group is strengthened in the industrial sector of transformation of steel.

On a consolidated basis, at the above indicated date, the Group is formed by following companies:

- Fratelli Cosulich S.p.A.
- Agence Maritime Tropezienne Sarl
- Agenzia Marittima Saidelli S.r.l.

- Ambro Terminal S.r.l.
- Archimede Gruden S.r.l.
- Arco Denizcilik Servis A.Ş.

•	Argosy	S.r.l.
	,	•

- Calle de Mar S.r.l.
- Catalano & Cosulich Shipping Services Cannes Sarl
- Catalano & Cosulich Shipping Services SAM
- Comunico S.r.l.
- Coscat Cannes SCI
- Coscat SCIM
- Cosulich Assicurazioni S.r.l.
- Express Adriatica S.r.l.
- Express Chita Co. Ltd
- Express Global International Ltd
- Express S.r.l.
- Express Usa Inc.
- Fratelli Cosulich (HK) Ltd
- Fratelli Cosulich Bunkers (HK) Ltd
- Fratelli Cosulich Bunkers (S) PTE Ltd
- Fratelli Cosulich Comercio e Servicos Ltda
- Fratelli Cosulich Europe Cons. Econ. E Part. Lda
- Fratelli Cosulich France Sas
- Fratelli Cosulich Greece SMPC
- Fratelli Cosulich LNG 2 S.r.l.
- Fratelli Cosulich LNG S.r.l.
- Fratelli Cosulich Middle East DMCC
- Fratelli Cosulich Monaco SAM

- Fratelli Cosulich Monfalcone S.r.l.
- Fratelli Cosulich Turkey Ltd
- Fratelli Cosulich Unipessoal S.A.
- Fratelli Cosulich USA LLC
- Genesys Informatica S.r.l.
- Gente di Mare S.r.l.
- Gruden Usa Inc.
- La Route du Sud SAM
- Link Industries S.p.A.
- Link Trading (HK) Ltd
- Link Trading Beijing Ltd
- Lorma Logistic S.r.l.
- Luvitrans International S.r.l.
- Marlines S.r.l. Shipping Agency
- Menton Service Auto Sarl
- MESCO International Forwarding Inc.
- Monaco Engineers Sarl
- Monaco Yacht Partner Sarl
- Monte-Carlo Rent@Car Sarl
- Morgan 4Ship S.r.l.
- NE Logistic S.r.l.
- Pimlico Shipping Ltd
- Sea Trend Holding S.r.l.
- Vulcania S.r.l.

The subject statement of accounts ends with a Group's profit equal to Euro 23.006.958 and a profit equal to Euro 7.241.877 in favour of third parties for a total equal to Euro 30.248.835.



\_\_\_\_

STRUCTURE AND CONTEN	T OF THE CONS	OLIDATION ST	ATEMEN	ITS OF ACC	COUNT	SUBSIDIARY COMPANY	HEAD OFFICE	SHARE CAPITAL	DIRECT	INDIRECT	BUSINESS ACTIVITY
						Eveness Clabel let 1 td	Falinstand	L -+ E0 000		100.000%	China and transmeter
The consolidation statements	of account have b	een edited in co	onformity	with the ru	les provided for the para III	Express Global Int. Ltd Express Chita Ltd	Felixstowe Shangai	Lst 50.000 CNY 5.949.085		100,000% 71,67%	Shipping services and transports Shipping services
(articles going from n. 25 to 4						Express S.r.l.	Naples	Euro 99,000	71,67%	/1,0//0	Shipping services
						Express USA Inc	New York	Usd 1.000	71,0770	71,67%	Shipping services
accounting principles recomm	ended by the Com	mission for the	definition	of the acco	ounting principles of the Na-	Fratelli Cosulich (HK) Ltd	Hong Kong	Usd 69.231	19,998%	68,574%	Bunker trading, catering
tional Councils of the Busines	s Consultants and	the Certified P	ublic Acco	ountants. In	particular, the schemes and	Fratelli Cosulich Bunkers (HK) Ltd	Hong Kong	Usd 12.820	1,,,,,,,,,,,,,,,,,,,,,,,,,,,,,,,,,,,,,,	53,143%	Bunker trading
the contents of the consolidate	ed balance sheet a	nd of the consc	lidated pr	rofit and los	s account are the ones fore-	Fratelli Cosulich Bunkers Pte Ltd	Singapore	Usd 13.816.228		88,572%	Bunker trading e Shipowning
seen by the Italian Civil Code,	duly modified as re	equired by the a	rt. 32 of t	he I D n. 12	7/91. The explanatory notes	Fratelli Cosulich Com. e Serv. Ltda	Macaé	Real 444.350		99,990%	Shipping services and catering
•		. ,			• • •	Fratelli Cosulich Europe Lda	Madeira	Euro 5.000	100,00%		Holding
have the function to provide with the portraying, the analysis and sometimes the integration of the balance sheet's data and it contains the information required by the art. n. 38 of the L.D. 127/91. Furthermore, it provides with all			Fratelli Cosulich Greece SMPC	Athens	Euro 100.000		100,00%	Broker di bunker			
data and it contains the inform	nation required by	the art. n. 38 of	the L.D. 1	L2//91. Furt	hermore, it provides with all	Fratelli Cosulich LNG 2 S.r.l.	Genoa	Euro 10.000	100,00%	`	Shipowning
needed supplementary inform	ation to give a true	e and correct po	ortraying,	even if not s	specifically required by law.	Fratelli Cosulich LNG S.r.l.	Genoa	Euro 10.000	100,00%		Shipowning
						Fratelli Cosulich Middle East DMCC	Dubai	AED 50.000	100,00%		Bunker trading
The consolidation balance she	et is made in comr	varison with nre		r's one		Fratelli Cosulich Monaco SAM	Monaco	Euro 225.000		100,00%	Bunker trading
						Fratelli Cosulich Shipmanagement	Genoa	Euro 10.000	100,00%		Shipowning
The balance sheets used for the	e consolidation are	formed by balar	nce sheets	s as at 31st L	December 2022 approved by	Fratelli Cosulich Turkey Ltd	Istanbul	TRY 500.000		100,000%	Shipping services and transports
the shareholders' meetings or,	missing these latte	r, on the base o	fbalance	sheets' proje	ects approved by the Boards	Fratelli Cosulich Unipessoal S.A.	Madeira	Euro 1.000.000	100,00%		Bunker trading
of Directors closed as at 31st D	December. Closing	dates of the bala	ance sheet	ts of the Gro	up's companies are all equal.	Fratelli Cosulich USA LLC	New York	Usd 20.000		100,000%	Bunker trading
						Genesys Informatica S.r.l.	Genoa	Euro 78.000	95,50%		IT services
						Gente di Mare S.r.l.	Leghorn	Euro 10.000	90,00%		Seafarers training
						La Route du Sud SAM	Monaco	Euro 150.000		68,500%	Inland transportation
SCOPE OF CONSOLIDATIO	COPE OF CONSOLIDATION					Link Indutries S.p.A.	Genoa	Euro 500.000	100,00%		Trading of raw materials
						Link Trading (Beijng) Ltd	Beijing	Rmb 1.168.755		88,572%	Trading of raw materials
As far as the just ended financi	ial year is concerne	ed, we remark th	e followir	ng changes i	n comparison with the situa-	Link Trading (HK) Ltd	Hong Kong	Usd 1.282		88,572%	Trading of raw materials
tion recorded at the end of 20		,		0 0		Lorma Logistic S.r.l.	Venice	Euro 50.000		60,080%	Inland transportation
tion recorded at the end of 20						Luvitrans International S.r.l.	Milan	Euro 110.000		43,00%	Shipping services
						Marlines S.r.l. Shipping Agency	S. Giorgio Nogaro	Euro 104.000	80,00%		Shipping services
SUBSIDIARY COMPANY	HEAD OFFICE	SHARE CAPITAL	DIRECT	INDIRECT	BUSINESS ACTIVITY	Menton Service Auto Sarl	Menton	Euro 45.00		69,900%	Shipping services and transports
Fratelli Cosulich S.p.A.	Trieste	Euro 2.000.000			Air and Sea services	Mesco International Forwarding Inc.	lzmir	TRY 8,000,000		51,00%	Shipping services and transports
Agence Maritime Tropezienne Sarl	Monaco	Euro 13.000		59,420%	Shipping services	Monaco Yacht Partner Sarl	Monaco	Euro 15.000		100,00%	Shipping services
Agenzia Marittima Saidelli S.r.l.	Savona	Euro 208.000	80,00%		Shipping services	Monte-Carlo Rent@Car	Monaco	Euro 120.000		69,200%	Shipping services and transports
Ambro Terminal	Milan	Euro 50.000		60,080%	Shipping services	Morgan 4Ship S.r.l.	Leghorn	Euro 10.000		83,250%	Catering and warehouse
Archimede Gruden S.r.l.	Marghera	Euro 97.381		43,00%	Shipping services	NE Logistic S.r.l.	Venice	Euro 20.000		60,080%	Inland transportation
Archimede Gruden USA Inc	New York	USD 1.000		43,00%	Shipping services	Pimlico Shipping Ltd	Malta	USD 1350		0,00%	Shipowning
Arco Denizcilik	Istanbul	TRY 75.000		100,000%	Shipping services and transports	Sea Trend Holding S.r.l.	Leghorn	Euro 1.553.000	83,25%		Catering and warehouse
Argenton & Soci S.r.l.	Genoa	Euro 10.000		52,520%	IT services	Vulcania S.r.l.	Genoa	Euro 10.000	80,00%		Holding ed Shipowning
Argosy S.r.I.	Leghorn	Euro 22.000	100,00%		Shipping services						
Calle de Mar S.r.l.	Venice	Euro 10.000	100,00%		Shipping services	Concerning the year just ende	d it should be not	ted that the con	nanies T	akoradi Cate	aring Company Ltd. Officin
Catalano & Cosulich France Sarl	Cannes	Euro 25.000		69,201%	Shipping services						
Catalano & Cosulich SAM	Monaco	Euro 153.000		69,900%	Shipping services	Elettro Meccaniche S.r.l., Geos	S.r.I., Catalano Sr	nipping Services	Indonesi	a PMA, Cat	alano Shipping Services NA
Comunico S.r.l.	Genoa	Euro 20.150		51,00%	IT services	Ltd, Fratelli Cosulich France Sa	s, and Fratelli Cos	ulich Monfalcor	ne S.r.l. ar	e not includ	ed in the consolidation are
Coscat Cannes SCI	Cannes	Euro 1.000		68,502%	Shipping services	as they have been liquidated o	r are in the of liqu	idation, inactive	or not ye	et considere	d relevant for the corporate
Coscat SCIM	Monaco	Euro 1.000		68,502%	Shipping services	purpose and/or non-material ba	alance sheet value	es, compared to	the conse	lidated data	Argenton & Soci S r L Fra
Cosulich Assicurazioni S.r.l.	Genoa	Euro 10.000	100,00%		Insurance Broking			•			
Express Adriatica S.r.l.	Venice	Euro 10.000	50,00%	25,835%	Shipping services	telli Cosulich Shipmanagement vear just ended.	. J.I.I., and Calle d	e mar S.r.i. all e	ntered th	e scope of 1	un consolidation during the



\_\_\_\_\_ cine NZ

40

There are no companies included in the consolidation with the proportional method.

Investments constituting fixed assets in associated companies, the size of which was considered relevant for purposes of the consolidation, are valued using the equity method.

While equity investments in associated companies and other companies whose size can be considered irrele are valued at cost.

Associated companies are those companies of which Fratelli Cosulich S.p.A. controls, directly or indirectly, at one fifth of the votes that can be exercised in the ordinary shareholders' meeting.

The list of associated companies valued using the equity method is shown here:

AFFILIATED COMPANY	HEAD OFFICE	SHARE CAPITAL	DIRECT	INDIRECT	<b>BUSINESS ACTIVITY</b>
AEGIDA D.O.O.	Rijeka	Euro 100.000		35,84%	Holding
Arcese Cosulich Ireland Ltd	Dublino	Euro 100.000		50,00%	Shipping services
Arcese Cosulich Lojistik Ltd Şti	Istanbul	TRY 14.517.950		50,00%	Shipping services
Arkas Italia S.r.l.	Genoa	Euro 20.000	50,00%		Shipping services
Arko Shipping d.o.o.	Koper	Euro 20.000		35,84%	Shipping services
Arko Shipping d.o.o.	Rijeka	Euro 5.309		35,84%	Shipping services
C&C Transport	Monfalcone	Euro 50.000		50,00%	Shipping services
CISCATO & COMPANY S.r.I.	Vicenza	Euro 100.000	40,00%		Shipping services
CMP S.r.l.	Turin	Euro 20.000		24,83%	Industrial activity
Cosco Shipping Lines (Italy) S.r.l.	Genoa	Euro 100.000	40,00%		Shipping services
Coscos S.r.l.	Genoa	Euro 400.000	50,00%		Shipping services
Depolink d.o.o Belgrade	Belgrade	RSD 5.868.780		23,65%	Shipping services
Depolink d.o.o. Koper	Koper	Euro 7.500		17,92%	Shipping services
Depolink Rijeka	Rijeka	Euro 2.654		25,23%	Shipping services
Dragon Maritime Adria d.o.o.	Rijeka	HRK 4.000.000		35,84%	Shipping services
Dragon Maritime d.o.o.	Koper	Euro 100.000		35,84%	Shipping services
Dragon Maritime SEE d.o.o.	Belgrade	RSD 17.754.900		23,65%	Shipping services
Ecos S.r.l.	Genoa	Euro 10.000	40,00%		Shipping services
Express Global BV	Antwerp	Euro 20.000		35,84%	Shipping services
Femo Bunker S.r.I.	Genoa	Euro 25.500	45,00%		Shipping services
Griffin Marine Travel S.r.l.	Genoa	Euro 10.200	50,00%		Business Travel
Ispadue S.p.a.	Pordenone	Euro 2.064.000		24,83%	Industrial activity
Italmare Lojistik Servis AS	Istanbul	TRY 500.000		50,00%	Shipping services
Marina Molo Vecchio S.r.l.	Genoa	Euro 50.000		31,50%	Shipping services
Marina Molo Vecchio Supply S.r.l.	Genoa	Euro 50.000		49,31%	Shipping services
OC Lines	Istanbul	TRY 440.000		50,00%	Shipping services
Officine Tecnosider S.r.l.	Udine	Euro 10.000.000		18,84%	Industrial activity
Opera Maritime Sarl	Monaco	Euro 19.950		24,81%	Shipping services
Pesto Sea Group La Spezia S.r.l.	La Spezia	Euro 20.000		22,50%	Shipping services
Pesto Sea Group S.r.l.	Genoa	Euro 26.000	45,00%		Shipping services
Profilmec S.p.A.	Turin	Euro 4.810.000		24,83%	Industrial activity
Rolm S.r.l.	Cuneo	Euro 300.000		18,75%	Industrial activity

	AFFILIATED COMPANY	HEAD OFFICE	SHARE CAPITAL	DIRECT	INDIRECT	<b>BUSINESS ACTIVITY</b>
	Saimare S.p.A.	Genoa	Euro 2.000.000	20,00%		Shipping services
or the	SIM S.r.l.	Teramo	Euro 780.000		12,42%	Industrial activity
	Simmor D.O.O.	Rijeka	Euro 20.000		38,84%	Shipping services
levant	Sultan Antrepo SA	Istanbul	TRY 8.000.000		50,00%	Shipping services
icvant	Tamac S.r.l.	Massa	Euro 10.000		36,95%	Industrial activity
	TPG Express d.o.o.	Koper	Euro 77.086		25,08%	Shipping services
t least	TPG Express d.o.o.	Rijeka	Euro 99.250		28,24%	Shipping services
	Trasteel International SA	Lugano	Euro 560.802		36,95%	Trading of raw materials
	Trasteel Trading DMCC	Dubai	UAE 200.000		36,95%	Trading of raw materials
	Viale S.r.I.	Imperia	Euro 20.000		22,95%	Shipping services
	Yugotub D.o.o.	Nova Pazova	Euro 3.255.959		27,71%	Industrial activity

## **CONSOLIDATION PRINCIPLES**

The criteria and methods used for the editing of the consolidation balance sheet are the following:

a) the balance sheets used for the consolidation are the financial statements of each company. These financial statements are duly reclassified and modified in order to uniform them to the accounting principles and the evaluation criteria of the Parent company, which principles are in line with the ones foreseen by the art. 2423 and following ones of the Italian Civil Code and with the ones recommended by CONSOB.


b) In the editing of the consolidated balance sheet, the credit and the debit balances as well as the proceeds and the duties of the companies included into the consolidation are fully considered. While the credit and the debit balances as well as the proceeds and the duties, the profits and the losses originated by operations made among companies included in the consolidation are not taken into account.

c) The book value of investments in companies included in the consolidation is eliminated against their corresponding fractions of the net equity pertaining to the controlled companies.

The difference between the book value of shareholding investments, which is eliminated, and the corresponding share of equity, which is assumed, is put as an adjustment of the consolidated net equity. In case of acquisitions, the above said difference is attributed to the elements of the credit and debit balances of the companies included in the consolidation. Any eventual residual, if negative, is indicated in a specific item called consolidation reserve, i.e., when it is attributable to forecasts of economical adverse results, it is put under an item called "consolidation fund for future risks and duties"; if it is positive, it is indicated under an asset of the profit account named "consolidation difference".

The capital amount and the reserves amounts of the controlled companies corresponding to shares owned by third


































parties is booked in the item relevant to the net equity called "third parties' capital and reserves", the consolidation of the consoli economical result corresponding to third parties' shareholdings is booked in the item "profit (loss) of the final year pertaining to third parties".

d) Leasing operations have been calculated according to IAS 17 dispositions.

#### **ASSESSMENT CRITERIA**

The assessment criteria employed for the editing of the consolidated balance sheet as at 31/12/2023 are the following:

#### Intangible assets

The intangible assets are registered at their purchase' cost and they are exclusively constituted by expenses multi-year use like installation and broadening costs, research costs for development and advertising, concessi licenses, trademarks and rights, other assets.

The amounts are net of amortization rates, which have been calculated on regular basis and in relation to the possibility to use the assets.

The assets, which economic value at financial year's ending results to be over time lower to their cost, written according to the above said criteria, are devalued up to their economic value. If the reasons for this write-de cease to exist, the cost is reinstated.

#### **Tangible assets**

The tangible assets are booked in the balance sheet at their purchase cost, including the relevant ancillary cha and adjusted in their respective amortization rates and relevant accrued devaluation.

Broadening, modernization and transformation costs, together with maintenance costs with incremental nature capitalized and amortized according to the source of income' business life to which they refer. Maintenance and pair costs, without increasing nature, are booked in the profit and loss account referred to the period during w they are burdened. If any, the capital gains and the capital losses following alienations and source of income trans combine to the formation of the result of the financial year in which they occurred. The amount shown on the ba ce sheet came out through the adjustment of the historic cost of the relevant ordinary amortization fund, calcul on the base of the rates deemed suitable for the representation of the residual business life of the asset.

The applied amortization rates meet the conservative criteria and they follow the amortization plan already esta shed in line with the estimated residual possibility of utilization of each asset.

lated	
ncial	

The rates are the following:

- Lands and buildings
- Unspecific machineries and plants 15%
- Owned vessels
- 25% • Vehicles and motorbikes
- Electronic machinery 20%

#### • Switchboards 20% • Mobile phones and accessories 20%

- Furniture and fittings 12%
- Ordinary office machines 12%

#### Leased assets

The parent company and the subsidiaries hold the following buildings and plants under financial lease:

3%

5%

DESCRIPTION	COST	EXPIRING YEAR	CASH SURRENDER VALUE	COMPANY
Buildings	765.000	2027	7.650	Fratelli Cosulich S.p.A.
Buildings	770.100	2028	77.010	Fratelli Cosulich S.p.A.
Buildings	937.041	2032	9.370	Fratelli Cosulich S.p.A.
Buildings	3.389.718	2031	169.486	Fratelli Cosulich S.p.A.
Buildings	3.623.266	2025	365.000	Link Trading Co. S.p.A.
Buildings	2.506.400	2036	250.640	Sea Trend Holding S.r.l.
Tractors	78.000	2024	3.900	Lorma Logistic S.r.l.
Tractors	78.000	2024	3.900	Lorma Logistic S.r.l.
Tractors	79.400	2024	3.900	Lorma Logistic S.r.l.
Tractors	79.400	2024	3.900	Lorma Logistic S.r.l.
Tractors	78.000	2025	3.900	Lorma Logistic S.r.l.
Tractors	119.000	2023	23.000	Lorma Logistic S.r.l.
Tractors	79.178	2025	792	Lorma Logistic S.r.l.
Tractors	79.178	2025	792	Lorma Logistic S.r.l.
Tractors	79.178	2025	792	Lorma Logistic S.r.l.
Tractors	96.500	2029	965	Lorma Logistic S.r.l.
Tractors	96.500	2029	965	Lorma Logistic S.r.l.
Tractors	96.500	2029	965	Lorma Logistic S.r.l.
Tractors	96.500	2029	965	Lorma Logistic S.r.l.
Tractors	96.500	2029	965	Lorma Logistic S.r.l.
Tractors	96.500	2029	965	Lorma Logistic S.r.l.
Tractors	128.000	2024	6.400	Lorma Logistic S.r.l.
Tractors	128.000	2024	6.400	Lorma Logistic S.r.l.
Tractors	81.000	2026	810	Lorma Logistic S.r.l.
Tractors	81.000	2026	810	Lorma Logistic S.r.l.
Tractors	81.000	2026	810	Lorma Logistic S.r.l.
Tractors	81.000	2026	810	Lorma Logistic S.r.l.
Tractors	126.000	2024	6.300	Ne Logistic S.r.l.
Tractors	126.000	2024	6.300	Ne Logistic S.r.l.
Tractors	126.000	2024	26.000	Ne Logistic S.r.l.
Tractors	126.000	2024	26.000	Ne Logistic S.r.l.
Tractors	126.000	2024	26.000	Ne Logistic S.r.l.



CASH SURRENDER VALUE	COMPANY
770	Ne Logistic S.r.l.
770	Ne Logistic S.r.l.
770	Ne Logistic S.r.l.
800	Ne Logistic S.r.l.
800	Ne Logistic S.r.l.
	770 770 770 800

Properties on lease have been accounted using the financial method, as foreseen by the international accounting principle n.17, because it better highlights the economic aspect of the financial leasing operation, in order to obtain an economic-financial situation of the Group reflecting the actual nature of the leasing contracts in force and not simply their legal nature. We wish to specify, in fact, that the legal form of the leasing contract establishes that the tenant does not buy up the ownership of the property on lease. Anyway, in the financial leasing the tangible and financial reality is such that the tenant buys up the economic benefits of the property on lease, during the most of its economic life, in exchange for the commitment to pay an amount due rounding the current value and the relevant financial charges.

This methodology, in few words, as far as the profit and loss account is concerned, provides for:

- Overriding of the leasing rents accounted
- Accounting of interests over the financed capital
- Accounting of amortization rates over the value of acquired properties
- Accounting of financial year's taxes and deferred taxes in relation to the above said fluctuations

As far as the statement of assets and liabilities is concerned:

- The registration of the properties in the assets
- The registration of the residual debt in the liabilities
- The registration of the deferred taxes

#### **Financial assets**

All shareholdings in subsidiaries and other companies, not evaluated through the equity method, are registered at purchase or signing cost. This value is not very far from the one resulting from their evaluation through the net equity method. The credits registered in this item have been evaluated at their nominal value, being partly interest-bearing credits and partly credits collectable within the following financial year.

#### Inventory

Severance pay provisions The evaluation of inventories has been made at average cost, calculated according to the purchase costs of each single property, in respect of the lower amount between cost and possible bargain value. It deals with finished The severance pay provisions relevant to the employees is allocated in order to cover the whole debit accrued against them by the companies of the Group in conformity with the law in force and the national labor contracts products and goods (insulating materials and iron products) purchased by Link Industries S.p.A., by Link Trading and company's addendums. As far as the parent company is concerned, we point out that – following the changes Beijing Ltd., and stored c/o third parties' warehouses under delivering to the final consignee, as well as finished

products purchased by Fratelli Cosulich S.p.A., by Fratelli Cosulich Do Brazil Ltda and by Morgan 4Ship S.r.l., stored c/o owned warehouses or vessels' store rooms on which catering and victualling services are carried out; finally, we report about the residual portion of materials held in the warehouse for the maintenance of the vehicle fleet of the logistics companies headed by Lorma Logistic S.r.l.

#### **Receivables not being assets**

The sales' credits are registered in the balance sheet at their presumed bargain value. These amounts result from the difference between the nominal values of the credits and the adjustments registered in the amending item called "fund on credit risks", shown on the balance and which directly decreases the positive value of the item it is referring to; the amounting of this fund reasonably corresponds to the entity of the risk for the missing collection of credits. Other credits are registered at their nominal value which, moreover, is equal to the presumed bargain value. We underline that – as per Law rules and regulations – we have provided to override the credits/debits among the consolidated companies.

#### Cash assets

The cash assets are represented by the currency deposited c/o the bank accounts' and the social funds. The cash assets in foreign currency have been converted in Euro on the base of rates of exchange referred to the period of financial year's end.

#### Accruals and deferrals

In this item you will find amounts relevant to costs and proceeds common to two or more financial years, with the aim of putting in practice the accrual basis.

#### **Net Equity**

The Net Equity are the owned means of the Group, i.e. the assets brought by the shareholders, the following capital increases and the profits not shared. Under this item they are included but shown separately under ad-hoc sub-items, the capital and the reserves pertinent to third parties as well as the amount concerning the financial year's result pertinent to third parties.

#### **Provisions for risks and charges**

Provisions are made to cover probable or definite losses or debts which amounts or due dates were not definable at the closing of the accounting period.

The deferred taxes are allocated per competence on the base of the current rate at the balance sheet's date. The item "Deferred taxes" is mainly referred to the cancellation of fiscal entries (ex: advance amortizations) as well as balance sheet's entries which taxation is postponed according to the fiscal laws in force.





















\_\_\_\_

taken to the institution of the Severance Pay by the Law 27/12/2006 n. 296 and relevant enforcing decrees - the severance pay accrued by the single employees starting from 1st January 2007, is periodically remitted by the companies to the supplementary social security fund chosen by the single employee or, missing this latter choice, to the INPS Treasury Fund.				The balance indicated refers to the goodwill pai Marittima Saidelli S.r.I., of Fratelli Cosulich Mona of Comunico S.r.I., of Archimede Gruden S.r.I., Inc. and Monaco Yacht Partner Sarl to which w	aco SAM, of Lorma Logistic S.r.I., of N Marlines S.r.I. Shipping Agency, ME	NE Logistic S.r.l., o ESCO Internation	of Argosy S.r.l., al Forwarding
Debts Debts are registered at their nominal value. As done for credits among companies of the Group, also for provided for their cancellation in conformity with the laws in Costs and profits	-	npanies of the Gr	oup we have	S.r.l. This difference emerges from comparing the be the dates on which the purchase and sale trans- over ten years, based on the expected recovery item are attributable to acquisitions and deprec	actions were completed. The consol of the higher price paid with future	lidation differenc	e is amortized
The costs and profits have been calculated on accrual basis a				OTHER INTANGIBLE ASSETS	2023	2022	DELTA
Profits and revenues, costs and charges are registered net of	returns, discounts, allo	owances and boni	uses.	Final Value	1.587.129	1.708.367	-121.238
The balance sheet's data originally expressed in foreign current at year's end for the balance sheet entries, while the average income statements. Hereunder we indicate the composition of the consolidated a statement. We underline that the single items do not result	rate of exchange of th assets and liabilities, a	e year has been a nd of the consolic	applied to the dated income	Among other intangible assets, we notice the eassets. TANGIBLE ASSETS			r uni u par ties
year. This is due to the effect caused by the increasing of con	solidation area.			LAND AND BUILDINGS	2023	2022	DELTA
				Final Value	21.839.152	22.012.908	-173.756
INTANGIBLE FIXED ASSETS START-UP AND EXPANDING COSTS	2023	2022	DELTA	The amount is relevant to buildings owned by c lease contracts according to IAS 17.	companies of the Group, or held by t	the same, thanks	to reclassified
Final Value	4.282	6.336	-2.054				
	7.202	0.000	2.034	PLANTS AND MACHINERIES	2023	2022	DELTA
The start-up and expanding costs mainly refer to expenses b	ourdened for the estal	blishment of the o	companies of	Final Value	5.054.654	5.097.005	-42.351
the Group.				They are related mainly to the trucks of Lorma L	ogistic S.r.l. and generic plants used	by the companies	s of the Group.
PERMISSIONS, LICENSES, TRADE MARKS AND SIMILAR RIGHTS	2023	2022	DELTA	VESSELS	2023	2022	DELTA
Final Value	558.182	488.626	69.556	Final Value	133.510.083	74.419.923	59.090.160
With reference to the above item, we notice purchases of sof	tware licenses made b 2023	y the companies o 2022	of the Group. Delta	Regarding the group's fleet, the following should The only significant change to report among the is the sale of the M/V Cecilia Cosulich.	d be noted:		
Final Value	10.795.516	9.588.732	1.206.784	The M/V Vulcania has been joined by the M/V	Stellina M/V Saturnia and M/V Ca	nt Vovchuk The	first three are
				The My Valeania has been joined by the M/ V	$\mathcal{I}$		

taken to the institution of the Severance Pay by the Law 27/12/2006 n. 296 and relevant enforcing decrees - the severance pay accrued by the single employees starting from 1st January 2007, is periodically remitted by the companies to the supplementary social security fund chosen by the single employee or, missing this latter choice, to the INPS Treasury Fund.				Marittima Saidelli S.r.I., of Fratelli Cosulich Monaco SAM, of Lorma Logistic S.r.I., of NE Logistic S.r.I., of Argosy S.r.I.,			
<b>Debts</b> Debts are registered at their nominal value. As done for credits among companies of the Group, also for provided for their cancellation in conformity with the laws in	•	npanies of the Gr	oup we have	This difference emerges from comparing the the dates on which the purchase and sale tran over ten years, based on the expected recove item are attributable to acquisitions and depr	nsactions were completed. The conso ery of the higher price paid with future	lidation difference	e is amortized
<b>Costs and profits</b> The costs and profits have been calculated on accrual basis a	and prudence basis.						
Profits and revenues, costs and charges are registered net of	<sup>r</sup> returns, discounts, allo	owances and bonu	uses.	OTHER INTANGIBLE ASSETS	2023	2022	DELTA
				Final Value	1.587.129	1.708.367	-121.238
The balance sheet's data originally expressed in foreign curre at year's end for the balance sheet entries, while the average income statements.	rate of exchange of th	ie year has been a	pplied to the	Among other intangible assets, we notice the assets.	e expenses burdened and capitalized t	for operations on	third parties'
Hereunder we indicate the composition of the consolidated statement. We underline that the single items do not result	to be always compara			TANGIBLE ASSETS			
year. This is due to the effect caused by the increasing of cor	nsolidation area.			LAND AND BUILDINGS	2023	2022	DELTA
				Final Value	21.839.152	22.012.908	-173.756
INTANGIBLE FIXED ASSETS				The amount is relevant to buildings owned by lease contracts according to IAS 17.	y companies of the Group, or held by t	he same, thanks t	o reclassified
START-UP AND EXPANDING COSTS	2023	2022	DELTA	lease contracts according to IAS 17.			
Final Value	4.282	6.336	-2.054	PLANTS AND MACHINERIES	2023	2022	DELTA
The start we and every dimensionly refer to every				Final Value	5.054.654	5.097.005	-42.351
The start-up and expanding costs mainly refer to expenses the Group.	burdened for the esta	Disniment of the C	companies of	They are related mainly to the trucks of Lorma	a Logistic S.r.l. and generic plants used	by the companies	of the Group.
PERMISSIONS, LICENSES, TRADE MARKS AND SIMILAR RIGHTS	2023	2022	DELTA	VESSELS	2023	2022	DELTA
Final Value	558.182	488.626	69.556	Final Value	133.510.083	74.419.923	59.090.160
With reference to the above item, we notice purchases of so	ftware licenses made b	y the companies o	of the Group.	Regarding the group's fleet, the following sho	uld be noted:		
CONSOLIDATION DIFFERENCES	2023	2022	DELTA	The only significant change to report among the sale of the $M/V$ Cocilia Coculich	the naval assets of the subsidiary Frate		ers (5) Pte Ltd
Final Value	10.795.516	9.588.732	1.206.784	is the sale of the M/V Cecilia Cosulich. The $M/V/Vulcenie has been joined by the M/V$	V Stalling NAVI Saturnia and NAVI Ca	ot Vouchule The	first three are
				The M/V Vulcania has been joined by the M/	v Steinna, M/ v Saturnia, and M/ v Ca	μι, νοντημκ. Της Ι	inst unree are

taken to the institution of the Severance Pay by the Law 27/12/2006 n. 296 and relevant enforcing decrees - the severance pay accrued by the single employees starting from 1st January 2007, is periodically remitted by the companies to the supplementary social security fund chosen by the single employee or, missing this latter choice, to the INPS Treasury Fund.				Marittima Saidelli S.r.I., of Fratelli Cosulich Monaco SAM, of Lorma Logistic S.r.I., of NE Logistic S.r.I., of Argosy S.r.I.			
Debts							
Debts are registered at their nominal value.	for the debte among com	ananias of the Cre		This difference emerges from comparing the b	book value of the equity investments	s and the related r	net equity on
As done for credits among companies of the Group, also f provided for their cancellation in conformity with the laws	•	inpanies of the Gro	Sup we have	the dates on which the purchase and sale trans	sactions were completed. The conso	lidation difference	is amortized
				over ten years, based on the expected recover	y of the higher price paid with future	profits. The move	ments of this
Costs and profits				item are attributable to acquisitions and depre	eciation for the year.		
The costs and profits have been calculated on accrual basis	and prudence basis.				0000	2222	DELTA
Profits and revenues, costs and charges are registered net of	of returns, discounts, allo	owances and bonu	ises.	OTHER INTANGIBLE ASSETS	2023	2022	DELTA
				Final Value	1.587.129	1.708.367	-121.238
Criteria for the conversion of foreign currencies				Among other intensible cosets we notice the	average burdened and conitalized	for operations on	thind pontion?
The balance sheet's data originally expressed in foreign cu	-		•	Among other intangible assets, we notice the	expenses burdened and capitalized	for operations on	third parties
at year's end for the balance sheet entries, while the average income statements.	ge rate of exchange of th	ie year has been af	pplied to the	assets.			
Hereunder we indicate the composition of the consolidate statement. We underline that the single items do not resu year. This is due to the effect caused by the increasing of co	Ilt to be always compara				2022	2022	
•	Ilt to be always compara			LAND AND BUILDINGS	2023	2022	DELTA
statement. We underline that the single items do not resu	Ilt to be always compara				<b>2023</b> 21.839.152	<b>2022</b> 22.012.908	<b>DELTA</b> -173.756
statement. We underline that the single items do not resu	Ilt to be always compara			LAND AND BUILDINGS	21.839.152	22.012.908	-173.756
statement. We underline that the single items do not result year. This is due to the effect caused by the increasing of co	Ilt to be always compara			LAND AND BUILDINGS Final Value	21.839.152	22.012.908	-173.756
statement. We underline that the single items do not result year. This is due to the effect caused by the increasing of control <b>INTANGIBLE FIXED ASSETS</b>	Ilt to be always compara onsolidation area.	able with ones of t	the previous	LAND AND BUILDINGS Final Value The amount is relevant to buildings owned by	21.839.152	22.012.908	-173.756
statement. We underline that the single items do not result year. This is due to the effect caused by the increasing of control of the increasing of the increas	Ilt to be always compara onsolidation area. 2023 4.282	able with ones of t 2022 6.336	the previous DELTA -2.054	LAND AND BUILDINGS Final Value The amount is relevant to buildings owned by lease contracts according to IAS 17.	21.839.152 companies of the Group, or held by t	22.012.908 the same, thanks to	-173.756 o reclassified
statement. We underline that the single items do not result year. This is due to the effect caused by the increasing of control of the increasing of control of the start-up and expanding costs mainly refer to expenses	Ilt to be always compara onsolidation area. 2023 4.282	able with ones of t 2022 6.336	the previous DELTA -2.054	LAND AND BUILDINGSFinal ValueThe amount is relevant to buildings owned by lease contracts according to IAS 17.PLANTS AND MACHINERIES	21.839.152 companies of the Group, or held by 1 2023	22.012.908 the same, thanks to 2022	-173.756 o reclassified DELTA
statement. We underline that the single items do not result year. This is due to the effect caused by the increasing of contract of the increasing of contract of the second state of the	Ilt to be always compara onsolidation area. 2023 4.282	able with ones of t	the previous DELTA -2.054	LAND AND BUILDINGSFinal ValueThe amount is relevant to buildings owned by lease contracts according to IAS 17.PLANTS AND MACHINERIES	21.839.152 companies of the Group, or held by f 2023 5.054.654	22.012.908 the same, thanks to 2022 5.097.005	-173.756 o reclassified DELTA -42.351
statement. We underline that the single items do not result year. This is due to the effect caused by the increasing of control of the increasing of control of the start-up and expanding costs mainly refer to expenses	Ilt to be always compara onsolidation area. 2023 4.282	able with ones of t	the previous DELTA -2.054	LAND AND BUILDINGS         Final Value         The amount is relevant to buildings owned by lease contracts according to IAS 17.         PLANTS AND MACHINERIES         Final Value         They are related mainly to the trucks of Lorma I	21.839.152 companies of the Group, or held by f 2023 5.054.654 Logistic S.r.l. and generic plants used	22.012.908 the same, thanks to 2022 5.097.005 by the companies of	-173.756 o reclassified DELTA -42.351 of the Group.
statement. We underline that the single items do not result year. This is due to the effect caused by the increasing of compared to the effect caused by the increasing of caused to the effect caused by the increasing of caused to the effect caused by the increasing of caused to the effect caused by the increasing of caused to the effect caused by the increasing of caused to the effect caused by the increasing of caused to the effect caused by the increasing of caused to the effect caused by the increasing of caused to the effect caused by the increasing of caused to the effect caus	It to be always compara onsolidation area. 2023 4.282 s burdened for the estat	able with ones of t 2022 6.336	the previous DELTA -2.054	LAND AND BUILDINGSFinal ValueThe amount is relevant to buildings owned by lease contracts according to IAS 17.PLANTS AND MACHINERIESFinal ValueThey are related mainly to the trucks of Lorma I VESSELS	21.839.152 companies of the Group, or held by f 2023 5.054.654 Logistic S.r.l. and generic plants used 2023	22.012.908 the same, thanks to 2022 5.097.005 by the companies of 2022	-173.756 o reclassified DELTA -42.351 of the Group. DELTA
statement. We underline that the single items do not result year. This is due to the effect caused by the increasing of con- INTANGIBLE FIXED ASSETS START-UP AND EXPANDING COSTS Final Value The start-up and expanding costs mainly refer to expenses the Group. PERMISSIONS, LICENSES, TRADE MARKS AND SIMILAR RIGHTS	It to be always compara onsolidation area. 2023 4.282 s burdened for the estat	able with ones of t 2022 6.336 blishment of the co 2022	the previous DELTA -2.054 companies of DELTA	LAND AND BUILDINGS         Final Value         The amount is relevant to buildings owned by lease contracts according to IAS 17.         PLANTS AND MACHINERIES         Final Value         They are related mainly to the trucks of Lorma I	21.839.152 companies of the Group, or held by f 2023 5.054.654 Logistic S.r.l. and generic plants used	22.012.908 the same, thanks to 2022 5.097.005 by the companies of	-173.756 o reclassified DELTA -42.351 of the Group.
statement. We underline that the single items do not result year. This is due to the effect caused by the increasing of constant of the increasing of constant of the start-up and expanding costs mainly refer to expenses the Group.	It to be always compara onsolidation area. 2023 4.282 s burdened for the estat 2023 558.182	able with ones of t 2022 6.336 blishment of the co 2022 488.626	the previous           DELTA           -2.054           companies of           DELTA           69.556	LAND AND BUILDINGS         Final Value         The amount is relevant to buildings owned by lease contracts according to IAS 17.         PLANTS AND MACHINERIES         Final Value         They are related mainly to the trucks of Lorma I         VESSELS         Final Value	21.839.152 companies of the Group, or held by f 2023 5.054.654 Logistic S.r.I. and generic plants used 2023 133.510.083	22.012.908 the same, thanks to 2022 5.097.005 by the companies of 2022	-173.756 o reclassified DELTA -42.351 of the Group. DELTA
statement. We underline that the single items do not resuly year. This is due to the effect caused by the increasing of constant of the increasing of	It to be always compara onsolidation area. 2023 4.282 s burdened for the estat 2023 558.182 software licenses made b	able with ones of t 2022 6.336 blishment of the co 2022 488.626 by the companies o	the previous           DELTA           -2.054           companies of           DELTA           69.556           of the Group.	LAND AND BUILDINGS         Final Value         The amount is relevant to buildings owned by lease contracts according to IAS 17.         PLANTS AND MACHINERIES         Final Value         They are related mainly to the trucks of Lorma I         VESSELS         Final Value         Regarding the group's fleet, the following should	21.839.152 companies of the Group, or held by f 2023 5.054.654 Logistic S.r.I. and generic plants used 2023 133.510.083	22.012.908 the same, thanks to 2022 5.097.005 by the companies of 2022 74.419.923	-173.756 o reclassified DELTA -42.351 of the Group. DELTA 59.090.160
statement. We underline that the single items do not resuly year. This is due to the effect caused by the increasing of constant of the increasing of constant of the start-up and expanding costs mainly refer to expenses the Group. PERMISSIONS, LICENSES, TRADE MARKS AND SIMILAR RIGHTS Final Value	It to be always compara onsolidation area. 2023 4.282 s burdened for the estat 2023 558.182	able with ones of t 2022 6.336 blishment of the co 2022 488.626	the previous           DELTA           -2.054           companies of           DELTA           69.556	LAND AND BUILDINGS         Final Value         The amount is relevant to buildings owned by lease contracts according to IAS 17.         PLANTS AND MACHINERIES         Final Value         They are related mainly to the trucks of Lorma I         VESSELS         Final Value	21.839.152 companies of the Group, or held by f 2023 5.054.654 Logistic S.r.I. and generic plants used 2023 133.510.083	22.012.908 the same, thanks to 2022 5.097.005 by the companies of 2022 74.419.923	-173.756 o reclassified DELTA -42.351 of the Group. DELTA 59.090.160

























leased on a Time Charter basis, while the Capt. Vovchuk is on a Bare Boat Charter, from the Maltese subsidiary **FIXED FINANCIAL ASSETS INVESTMENTS IN SUBSIDIARIES** 2023 2022 DELTA Final Value 472.027 603.713 -131.686 We remark that the detected amounts are referred to the book value of the unconsolidated subsidiaries by full consolidation method. **INVESTMENTS IN AFFILIATED** 2023 2022 DELTA DELTA Final Value 84.922.238 84.154.854 767.384 2.202 It deals with investments in affiliated, directly or indirectly held by Fratelli Cosulich S.p.A. The same have been evaluated through the equity method and the result of such evaluation is shown in the equity' reconciliation prospect and in the Group's result. For further details please see the list reported in the paragraph relevant to the scope of consolidation. DELTA **INVESTMENTS IN OTHER COMPANIES** DELTA 2023 2022 6.610 Final Value 46.331 99.141 -52.810 This item refers to minority interests held by consolidated companies and evaluated - in their balance sheets - on the basis of the cost method. DELTA **RECEIVABLES FROM AFFILIATED** 2023 DELTA 2022 6.850 15.875.927 Final Value 16.531.864 - 655.937 The credit in question represents financial positions with affiliated companies with an annual or interim maturity, automatically renewable based on their operational needs. The main position relates to receivables from the associate Trasteel. **RECEIVABLES FROM PARENT COMPANIES** 2023 2022 DELTA Final Value 1.400.000 1.400.000 The credit in question represents the loan granted by Fratelli Cosulich S.p.A. to the parent company Cosulich International S.r.l., funds necessary for the acquisition of the shares previously held by the Vespa family or by other minority shareholders in Fratelli Cosulich S.p.A. **OTHER ACCOUNTS RECEIVABLES** DELTA 2023 2022 Final Value 4.791.956 4.839.784 -47.828

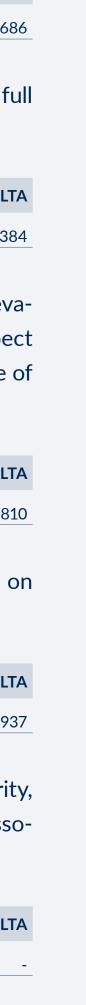
INDUSTRIAL EQUIPMENT	2023	2022	DE
Final Value	697.895	1.040.097	-342

Pimlico Shipping Ltd. The river ships Hoverla A, Mont Blanc A, and Monte Rosa A were sold at the end of 2023 and replaced by the M/V Portofino and, in January 2024, the M/V Kherson. These two vessels join the bulk carrier M/V Tzarevna, all of which are leased on a Bare Boat Charter from the subsidiary Vulcania S.r.l. Finally, it should be noted that in October 2023, the M/V Alice Cosulich, the group's first Small Scale LNG Bunker Vessel, was delivered to Fratelli Cosulich LNG S.r.l. by the Chinese CIMC SOE shipyard. It has been chartered on a Time Charter basis for seven years to Titan Supply BV. It deals with equipment used by Fratelli Cosulich Do Brazil for storing the provisions needed to perform the catering activity. The amount is relevant to the purchase of vehicles, furniture and fixtures, electrical and electronic machines, needed to perform the ordinary performance of the companies of the Group. Furthermore, with regard to vehicles held under lease agreements, we have provided to make the reclassification as per IAS 17. The amounts recorded in this item represent the advances paid to the Chinese shipyard CIMC SOE for the construction of the second LNG barge M/V Paolina Cosulich, two LNG barges ordered by the subsidiaries Fratelli Cosulich LNG 2 S.r.l., with delivery scheduled for March 2024. The aggregate figure of the tangible assets includes the capital goods owned by the Group. For information relevant to investments made during the financial year 2023, by consolidation companies and relevant financial movements, please see the management Report and the singular company's financial statements.

OTHER TANGIBLE ASSETS	2023	2022	DE
Final Value	5.297.612	4.021.002	1.276

OTHER FIXED ASSETS AND ADVANCES	2023	2022	DI
Final Value	17.955.671	20.442.521	-2.486









\_\_\_\_

The item in question summarizes the medium	• • • •		security depo-	RECEIVABLES FOR ADVANCE TAX PAYMENTS	2023	2022	DELTA
sits and loans granted to third parties and oth	her financing operations functional to	the business.		Final Value	3.553.554	2.461.506	1.092.048
CURRENT ASSETS				The advance tax payments are relevant to inferable time to tory notes of each consolidated company.	e differences. Their descrip	tion is indicated in	the explana-
FINISHED PRODUCTS AND COMMODITIES	2023	2022	DELTA	OTHER ACCOUNTS RECEIVABLES	2023	2022	DELTA
Final Value	7.476.133	9.784.105	-2.307.972	Final Value	8.972.417	7.820.547	1.151.870
<ul> <li>The above item includes the values of the inverse of following companies:</li> <li>Fratelli Cosulich S.p.A.</li> <li>Link Industries S.p.A.</li> </ul>	<ul> <li>Morgan 4Ship S.r.l.</li> <li>Lorma Logistic S.r.l.</li> </ul>	·	balance sheets	The most significant amounts are relevant to credits clapanies, for advanced amounts in the name and on behavior are included also miscellaneous receivables due to advare receivables.	alf of the same companies;	; furthermore, in t	this item they
<ul><li>Genesys Informatica S.r.l.</li><li>Argenton &amp; Soci S.r.l.</li></ul>	<ul><li>Monaco Yacht Partne</li><li>Fratelli Cosulich Shipr</li></ul>			FINANCIAL OPERATIONS NOT BEING FIXED ASSETS	2023	2022	DELTA
<ul> <li>Fratelli Cosulich Comercio e Servicos Ltda</li> </ul>				Final Value	14.887.657	11.808.890	3.078.767
ACCOUNTS RECEIVABLES Final Value	<b>2023</b> 308.737.879	<b>2022</b> 263.234.071	<b>DELTA</b> 45.503.808	Iano & Cosulich Shipping Services SAM, and Comunico LIQUID ASSETS Final Value	S.r.l. 2023 121.165.723	<b>2022</b> 109.029.435	<b>DELTA</b> 12.136.288
Accounts' receivables are formed by the sale	s credits claimed by the Group toward	ds third parties. Th	hose amounts		121.103.725	107.027.405	12.100.200
are recorded net of the relevant statutory bac arose, no significant provisions were made by			articular issues	The balance represents the liquid assets and the existence. The real amount relevant to the cash at banks has been			
AFFILIATED COMPANIES RECEIVABLES	2023	2022	DELTA				
Final Value	2.268.104	8.393.074	-6.124.970	ACCRUALS AND DEFERRALS			
The affiliated companies' receivables operatine med mainly by the Parent company Fratelli C		are formed by sale	es credits clai-	ACCRUALS AND DEFERRALS Final Value	<b>2023</b> 3.952.262	<b>2022</b> 3.906.865	<b>DELTA</b> 45.397
TAX RECEIVABLES	2023	2022	DELTA	They measure income and charges which competence is	s made in advance or postp	oned compared to	the cash col-
Final Value	7.385.456	4.124.122	3.261.334	lection and expenditure. Therefore, regardless of the date the costs and revenues.			
Among the tax credits the most significant an vity and from the tax credits for advance pay		ginating from the	business acti-				

DELTA -2.307.972 the balance sheets S.r.l. ery single product, DELTA 45.503.808	Final Value         The advance tax payments are relevant to inferable time tory notes of each consolidated company.         OTHER ACCOUNTS RECEIVABLES         Final Value         The most significant amounts are relevant to credits of panies, for advanced amounts in the name and on beh are included also miscellaneous receivables due to advareceivables.         FINANCIAL OPERATIONS NOT BEING FIXED ASSETS         Final Value         The item in question is attributable to financial investments were made by Fratelli Cosulich S.p.A. lano & Cosulich Shipping Services SAM, and Comunico	2023 8.972.417 Claimed by the parent componies ance payments made on be 2023 14.887.657 ments made over the years . as well as the subsidiaries	2022 7.820.547 Dany towards repression ; furthermore, in the shalf of suppliers are 2022 11.808.890 by the group's cor	DELTA 1.151.870 sented coma is item they ad non-trade DELTA 3.078.767
-2.307.972 the balance sheets S.r.l. ery single product, DELTA	tory notes of each consolidated company.         OTHER ACCOUNTS RECEIVABLES         Final Value         The most significant amounts are relevant to credits of panies, for advanced amounts in the name and on behare included also miscellaneous receivables due to advareceivables.         FINANCIAL OPERATIONS NOT BEING FIXED ASSETS         Final Value         The item in question is attributable to financial investments were made by Fratelli Cosulich S.p.A.	2023 8.972.417 Claimed by the parent componies ance payments made on be 2023 14.887.657 ments made over the years . as well as the subsidiaries	2022 7.820.547 Dany towards repression ; furthermore, in the shalf of suppliers are 2022 11.808.890 by the group's cor	DELTA 1.151.870 sented com is item they id non-trade DELTA 3.078.767
-2.307.972 the balance sheets S.r.l. ery single product, DELTA	Final Value         The most significant amounts are relevant to credits of panies, for advanced amounts in the name and on behare included also miscellaneous receivables due to advareceivables.         FINANCIAL OPERATIONS NOT BEING FIXED ASSETS         Final Value         The item in question is attributable to financial investments were made by Fratelli Cosulich S.p.A.	elaimed by the parent comp half of the same companies ance payments made on be 2023 14.887.657 ments made over the years . as well as the subsidiaries	7.820.547 Dany towards repre ; furthermore, in the chalf of suppliers ar 2022 11.808.890 by the group's cor	1.151.870 sented com is item they id non-trade DELTA 3.078.767
he balance sheets S.r.l. ery single product, DELTA	The most significant amounts are relevant to credits of panies, for advanced amounts in the name and on beh are included also miscellaneous receivables due to adva receivables. FINANCIAL OPERATIONS NOT BEING FIXED ASSETS Final Value The item in question is attributable to financial investments main investments were made by Fratelli Cosulich S.p.A.	elaimed by the parent comp half of the same companies cance payments made on be 2023 14.887.657 ments made over the years . as well as the subsidiaries	oany towards repre ; furthermore, in th ehalf of suppliers an <b>2022</b> 11.808.890 by the group's cor	sented com is item they id non-trade DELTA 3.078.767
S.r.l. ery single product, DELTA	<ul> <li>panies, for advanced amounts in the name and on behare included also miscellaneous receivables due to advareceivables.</li> <li>FINANCIAL OPERATIONS NOT BEING FIXED ASSETS</li> <li>Final Value</li> <li>The item in question is attributable to financial investments were made by Fratelli Cosulich S.p.A.</li> </ul>	half of the same companies ance payments made on be 2023 14.887.657 ments made over the years . as well as the subsidiaries	; furthermore, in the chalf of suppliers an 2022 11.808.890 by the group's cor	nis item they ad non-trade DELTA 3.078.767 apanies. The
ery single product, DELTA	Final Value The item in question is attributable to financial investr main investments were made by Fratelli Cosulich S.p.A.	14.887.657 ments made over the years . as well as the subsidiaries	11.808.890 by the group's cor	3.078.767
ery single product, DELTA	Final Value The item in question is attributable to financial investr main investments were made by Fratelli Cosulich S.p.A.	14.887.657 ments made over the years . as well as the subsidiaries	11.808.890 by the group's cor	3.078.767
DELTA	main investments were made by Fratelli Cosulich S.p.A.	. as well as the subsidiaries	, 0 .	•
-3.303.000	LIQUID ASSETS	2023	2022	DELTA
	Final Value	121.165.723	109.029.435	12.136.288
s. Those amounts o particular issues DELTA	The balance represents the liquid assets and the existence. The real amount relevant to the cash at banks has beer			•
-6.124.970	ACCRUALS AND DEFERRALS			
sales credits clai-	ACCRUALS AND DEFERRALS Final Value	<b>2023</b> 3.952.262	<b>2022</b> 3.906.865	<b>DELTA</b> 45.397
DELTA	They measure income and charges which competence i	s made in advance or postp	oned compared to	the cash col
3.261.334				
4 9 <b>y</b> 2 2	oy sales credits clai- 2 DELTA	Accruals AND DEFERRALS         Accruals AND DEFERRALS         Final Value         DELTA         2       Jean Accrual and charges which competence in lection and expenditure. Therefore, regardless of the competence in the compete	Accruals AND DEFERRALS       2023         accruals AND DEFERRALS       2023         Final Value       3.952.262         DELTA       They measure income and charges which competence is made in advance or postp         accruals and expenditure. Therefore, regardless of the date of payment, they correct	ACCRUALS AND DEFERRALS ACCRUALS AND DEFERRALS Final Value 2 DELTA ACCRUALS AND DEFERRALS ACCRUALS AND DEFERRALS They measure income and charges which competence is made in advance or postponed compared to the second seco

The item in question summarizes the medium / lo	• • •	. ,	ecurity depo-	RECEIVABLES FOR ADVANCE TAX PAYMENTS	2023	2022	DELTA
sits and loans granted to third parties and other	financing operations functional to	the business.		Final Value	3.553.554	2.461.506	1.092.048
CURRENT ASSETS				The advance tax payments are relevant to inferable time to tory notes of each consolidated company.	e differences. Their descrip	otion is indicated in	the explana
FINISHED PRODUCTS AND COMMODITIES	2023	2022	DELTA	OTHER ACCOUNTS RECEIVABLES	2023	2022	DELTA
Final Value	7.476.133	9.784.105	-2.307.972	Final Value	8.972.417	7.820.547	1.151.870
<ul> <li>The above item includes the values of the inventor of following companies:</li> <li>Fratelli Cosulich S.p.A.</li> <li>Link Industries S.p.A.</li> </ul>	<ul> <li>Morgan 4Ship S.r.l.</li> <li>Lorma Logistic S.r.l.</li> </ul>	·	alance sheets	The most significant amounts are relevant to credits cla panies, for advanced amounts in the name and on beha are included also miscellaneous receivables due to adva receivables.	alf of the same companies	; furthermore, in th	his item they
<ul><li>Genesys Informatica S.r.l.</li><li>Argenton &amp; Soci S.r.l.</li></ul>	<ul><li>Monaco Yacht Partne</li><li>Fratelli Cosulich Shipr</li></ul>			FINANCIAL OPERATIONS NOT BEING FIXED ASSETS	2023	2022	DELTA
<ul> <li>Fratelli Cosulich Comercio e Servicos Ltda</li> </ul>				Final Value	14.887.657	11.808.890	3.078.767
ACCOUNTS RECEIVABLES Final Value	<b>2023</b> 308.737.879	<b>2022</b> 263.234.071	<b>DELTA</b> 45.503.808	lano & Cosulich Shipping Services SAM, and Comunico S	S.r.l. 2023	2022	DELTA
				Final Value	121.165.723	109.029.435	12.136.288
Accounts' receivables are formed by the sales creater are recorded net of the relevant statutory bad de arose, no significant provisions were made by an <b>AFFILIATED COMPANIES RECEIVABLES</b>	bt provision accrued. During the fi	scal year, as no pa		The balance represents the liquid assets and the existence The real amount relevant to the cash at banks has been			-
Final Value	2.268.104	8.393.074	-6.124.970	ACCRUALS AND DEFERRALS			
The affiliated companies' receivables operating in med mainly by the Parent company Fratelli Cosu		are formed by sale	es credits clai-	ACCRUALS AND DEFERRALS Final Value	<b>2023</b> 3.952.262	<b>2022</b> 3.906.865	<b>DELTA</b> 45.397
TAX RECEIVABLES	2023	2022	DELTA	They measure income and charges which competence is	made in advance or postn	oned compared to	the cash col
Final Value	7.385.456	4.124.122	3.261.334	lection and expenditure. Therefore, regardless of the da			

DELTA -2.307.972 the balance sheets S.r.l. ery single product, DELTA 45.503.808	Final Value         The advance tax payments are relevant to inferable time tory notes of each consolidated company.         OTHER ACCOUNTS RECEIVABLES         Final Value         The most significant amounts are relevant to credits of panies, for advanced amounts in the name and on beh are included also miscellaneous receivables due to advareceivables.         FINANCIAL OPERATIONS NOT BEING FIXED ASSETS         Final Value         The item in question is attributable to financial investments were made by Fratelli Cosulich S.p.A. lano & Cosulich Shipping Services SAM, and Comunico	2023 8.972.417 Claimed by the parent componies ance payments made on be 2023 14.887.657 ments made over the years . as well as the subsidiaries	2022 7.820.547 Dany towards repression ; furthermore, in the shalf of suppliers are 2022 11.808.890 by the group's cor	DELTA 1.151.870 sented coma is item they ad non-trade DELTA 3.078.767
-2.307.972 the balance sheets S.r.l. ery single product, DELTA	tory notes of each consolidated company.         OTHER ACCOUNTS RECEIVABLES         Final Value         The most significant amounts are relevant to credits of panies, for advanced amounts in the name and on behare included also miscellaneous receivables due to advareceivables.         FINANCIAL OPERATIONS NOT BEING FIXED ASSETS         Final Value         The item in question is attributable to financial investments were made by Fratelli Cosulich S.p.A.	2023 8.972.417 Claimed by the parent componies ance payments made on be 2023 14.887.657 ments made over the years . as well as the subsidiaries	2022 7.820.547 Dany towards repression ; furthermore, in the shalf of suppliers are 2022 11.808.890 by the group's cor	DELTA 1.151.870 sented com is item they id non-trade DELTA 3.078.767
-2.307.972 the balance sheets S.r.l. ery single product, DELTA	Final Value         The most significant amounts are relevant to credits of panies, for advanced amounts in the name and on behare included also miscellaneous receivables due to advareceivables.         FINANCIAL OPERATIONS NOT BEING FIXED ASSETS         Final Value         The item in question is attributable to financial investments were made by Fratelli Cosulich S.p.A.	elaimed by the parent comp half of the same companies ance payments made on be 2023 14.887.657 ments made over the years . as well as the subsidiaries	7.820.547 Dany towards repre ; furthermore, in the chalf of suppliers ar 2022 11.808.890 by the group's cor	1.151.870 sented com is item they id non-trade DELTA 3.078.767
he balance sheets S.r.l. ery single product, DELTA	The most significant amounts are relevant to credits of panies, for advanced amounts in the name and on beh are included also miscellaneous receivables due to adva receivables. FINANCIAL OPERATIONS NOT BEING FIXED ASSETS Final Value The item in question is attributable to financial investments main investments were made by Fratelli Cosulich S.p.A.	elaimed by the parent comp half of the same companies cance payments made on be 2023 14.887.657 ments made over the years . as well as the subsidiaries	oany towards repre ; furthermore, in the chalf of suppliers an 2022 11.808.890 by the group's cor	sented com is item they id non-trade DELTA 3.078.767
S.r.l. ery single product, DELTA	<ul> <li>panies, for advanced amounts in the name and on behare included also miscellaneous receivables due to advareceivables.</li> <li>FINANCIAL OPERATIONS NOT BEING FIXED ASSETS</li> <li>Final Value</li> <li>The item in question is attributable to financial investments were made by Fratelli Cosulich S.p.A.</li> </ul>	half of the same companies ance payments made on be 2023 14.887.657 ments made over the years . as well as the subsidiaries	; furthermore, in the chalf of suppliers an 2022 11.808.890 by the group's cor	nis item they ad non-trade DELTA 3.078.767 apanies. The
ery single product, DELTA	Final Value The item in question is attributable to financial investr main investments were made by Fratelli Cosulich S.p.A.	14.887.657 ments made over the years . as well as the subsidiaries	11.808.890 by the group's cor	3.078.767
ery single product, DELTA	Final Value The item in question is attributable to financial investr main investments were made by Fratelli Cosulich S.p.A.	14.887.657 ments made over the years . as well as the subsidiaries	11.808.890 by the group's cor	3.078.767
DELTA	main investments were made by Fratelli Cosulich S.p.A.	. as well as the subsidiaries	, 0 .	•
-3.303.000	LIQUID ASSETS	2023	2022	DELTA
	Final Value	121.165.723	109.029.435	12.136.288
s. Those amounts o particular issues DELTA	The balance represents the liquid assets and the existence. The real amount relevant to the cash at banks has beer			•
-6.124.970	ACCRUALS AND DEFERRALS			
sales credits clai-	ACCRUALS AND DEFERRALS Final Value	<b>2023</b> 3.952.262	<b>2022</b> 3.906.865	<b>DELTA</b> 45.397
DELTA	They measure income and charges which competence i	s made in advance or postp	oned compared to	the cash col
3.261.334				
4 9 <b>y</b> 2 2	oy sales credits clai- 2 DELTA	Accruals AND DEFERRALS         Accruals AND DEFERRALS         Final Value         DELTA         2       Jean Accrual and charges which competence in lection and expenditure. Therefore, regardless of the competence in the compete	Accruals AND DEFERRALS       2023         accruals AND DEFERRALS       2023         Final Value       3.952.262         DELTA       They measure income and charges which competence is made in advance or postp         accruals and expenditure. Therefore, regardless of the date of payment, they correct	ACCRUALS AND DEFERRALS ACCRUALS AND DEFERRALS Final Value 2 DELTA ACCRUALS AND DEFERRALS ACCRUALS AND DEFERRALS They measure income and charges which competence is made in advance or postponed compared to the second seco

vity and from the tax credits for advance payments paid by the companies.























#### **NET EQUITY**

SHARE CAPITAL	2023	2022	DELTA
Final Value	2.000.000	2.000.000	

The item "Share Capital" registered in the liabilities for an amount equal to Euro 2.000.000 includes the Net Equity of the parent company. The capital results to be fully undersigned and paid-up. The value of Net Equity of other consolidated companies, together with other Net Equity accounting entries, has been cancelled in the consolidation report against the values of the relevant shareholdings.

REVALUATION RESERVE	2023	2022	DELTA
Final Value	4.866.433	4.866.433	-

The item includes the value of the revaluation reserve set aside on the basis of the provisions of Legislative Decree 104/2020 which allowed the possibility of revaluing one's tangible fixed assets.

The parent company Fratelli Cosulich S.p.A., following the preparation of a specific appraisal by a third party, has chosen to revalue some assets belonging to the buildings category, recording a specific equity reserve, and also means to opt for obtaining the recognition of the revaluation in question also for tax purposes, thus subjecting the revaluation to the substitute tax.

LEGAL RESERVE	2023	2022	DELTA
Final Value	400.000	400.000	-

The item includes the value of the legal reserve of the holding company.

FREE RESERVE	2023	2022	DE
Final Value	2.115.213	2.115.213	

The item includes the value of free reserves of the holding company.

EARNINGS CARRIED FORWARD	2023	2022	DELTA
Final value	193.805.182	168.713.913	25.091.269

The noticed increase, compared with the retained earnings registered in the statutory financial statements 2022 of the parent company, refers to the equity effect of the cancellation accounts of subsidiaries' shareholdings, of consolidation accounts relevant to the assets held on lease, of the consolidation accounts generated by the equity evaluations of associated shareholdings.

	NEGATIVE RESERVE FOR TREASURY SHARES (HELD IN PORTFOLIO)	2023	2022	DELT
<b>N</b>	Final Value	-6.760.000	-6.760.000	

The negative reserve for treasury shares held in the portfolio was set aside following the finalization of the acquisition of 16,900 treasury shares.

Final Value	23.006.958	40.195.226	-17.188.268
OPERATING PROFIT (LOSS)	2023	2022	DELTA

Effects on the fiscal year result of the parent company, coming from consolidation reports, is summarized in the attached reconciliation statement. The reduction in net result is mainly attributable to the normalization of operating margins across all business sectors. It remains, however, one of the highest results historically achieved by the Group.

Final Value	23.199.091	23.374.665	-175.574
THIRD PARTIES' CAPITAL AND RESERVES	2023	2022	DELTA

Under this item it is indicated the share of Companies' equity belonging to third parties.

THIRD PARTIES OPERATING PROFIT (LOSS)	2023	2022	DELT
Final Value	7.241.877	12.036.589	-4.794.71

Similarly, to the above, under this item it is indicated the profit share obtained by the consolidated companies, belonging to third parties.

## DELTA

-

## **PROVISION FOR RISKS AND CHARGES**

PROVISION FOR PENSION LIABILITIES	2023	2022	DELTA
Final Value	555.607	469.406	86.20

The item indicates the total provision set aside on yearly basis by the parent company in favor of the employees' net of utilizations.

TAXES FUND	2023	2022	DELTA
Final Value	932.896	641.274	291.622



























Above fund refers to the accrued accounting treatment of the tax relief relevant to the adjustments aimed to cancel the liabilities exclusively of fiscal nature.

OTHER PROVISIONS FOR RISKS AND CHARGES	2023	2022	DELTA
Final Value	11.552.561	10.590.513	962.048

The balance represents the sum of the funds set aside by the companies of the Group, which are congruous consistent with the risks assessed at the balance sheet date. For details on the individual funds, please refer to statutory financial statements of the individual Group companies. The most significant amount was set aside Fratelli Cosulich S.p.A. in order to cover the risk of potential liabilities arising from the Tecnoservice transact The increase recognized during the year was estimated on the basis of generic country risk to cover possible u reseeable circumstances of political and economic nature which could translate into risks for the Group.

#### **RESERVE FOR SEVERANCE INDEMNITIES**

SEVERANCE INDEMNITIES	2023	2022	DELTA
Final Value	3.957.646	3.609.695	347.951

The set aside amount represents the real debt of the companies of the Group towards the employees working at that date, net of advances paid.

The total for the group is divided as follows:

Fratelli Cosulich S.p.A.	Euro 338.949
• Fratelli Cosulich Shipmanagement S.r.l.	Euro 9.319
• Link Industries S.p.A.	Euro 621.467
• Express Adriatica S.r.l.	Euro 67.507
• Lorma Logistic S.r.l.	Euro 688.957
Ambro Terminal S.r.l.	Euro 80.119
• Express S.r.l	Euro 535.463
• Archimede Gruden S.r.l.	Euro 455.823
• Luvitrans S.r.l.	Euro 201.786
<ul> <li>Morgan 4Ship S.r.l</li> </ul>	Euro 88.310
Genesys Informatica S.r.l.	Euro 295.096
Comunico S.r.l.	Euro 33.626
Argenton & Soci S.r.l.	Euro 165.696
• Agenzia Marittima Saidelli S.r.l.	Euro 91.161
Cosulich Assicurazioni S.r.l.	Euro 8.026

• Argosy S.r.l.	Euro 21.193
<ul> <li>Marlines S.r.l. Shipping Agency</li> </ul>	Euro 239.827
• Gente di Mare S.r.l.	Euro 1.557
Catalano & Cosulich France Sarl	Euro 13.765

## LIABILITIES

and
o the
le by
tion.
unfo-

LIABILITIES DUE TO BANKS	2023	2022	DELT
Final Value	230.902.662	194.580.176	36.322.48


This amount is payable beyond the next fiscal year for EUR 107,046,687, and the remaining balance is entirely payable within the fiscal year. Against a decrease in short-term debts of approximately EUR 8 million, there is an increase of about EUR 44 million due to investments in naval assets made during the fiscal year.

The short-term bank debts mainly refer to the following positions:

Fratelli Cosulich S.p.A.	Euro 44.507.090
Fratelli Cosulich S.A.	Euro 39.407.992
<ul> <li>Express Global International Ltd</li> </ul>	Euro 26.914
Fratelli Cosulich U.S.A. Inc.	Euro 10.103.291
• Fratelli Cosulich LNG S.r.l.	Euro 2.093.829
• Link Industries S.p.A.	Euro 4.920.297
• Lorma Logistic S.r.l.	Euro 1.052.863
Ambro Terminal S.r.l.	Euro 52.683
• NE Logistic S.r.l.	Euro 95.743
• Express S.r.l.	Euro 778.947
• Morgan 4Ship S.r.l.	Euro 170.144
Comunico S.r.l.	Euro 469
• Vulcania S.r.l.	Euro 3.973.275
Pimlico Shipping Ltd	Euro 2.843.892
<ul> <li>Marlines S.r.I. Shipping Angency</li> </ul>	Euro 971.950
• Fratelli Cosulich Bunkers Sing. Pte Ltd	Euro 12.760.181
Monaco Yacht Partner Sarl	Euro 96.415

Final Value	5.483.829	6.082.036	-598.20
LIABILITIES DUE TO OTHER LENDERS	2023	2022	DELT







This balance is determined by the liabilities claimed b companies of the Group.	y the banks, for finance lea	se operations in f	force with the	ACCRUALS AND DEFERRALS			
				ACCRUALS AND DEFERRALS	2023	2022	DELI
PAYABLES TO SUPPLIERS	2023	2022	DELTA	Final Value	9.375.067	4.282.594	5.092.47
Final Value	225.349.220	174.565.661	50.783.559				
The item "Payables" includes the payables to suppliers nal value.	of the Group and they resul	t to be registered	at their nomi-	They measure incomes and charges which appropr in respect to the cash collection and expenditure; t reflecting on an accrual basis the costs and profits.	they are therefore, regardless of t	-	
LIABILITIES DUE TO AFFILIATED COMPANIES	2023	2022	DELTA				
Final Value	3.736.228	3.826.518	-90.290	PAYABLES AND RECEIVABLES WITH DURATION	ON OF MORE THAN 5 YEARS		
plementary business fields.	2022	2022	DELTA	5 years. These include the remaining lease payme years by the Group's companies, as well as the por	rtion of a 12-year naval financing	provided by th	e Bper - Ban
TAX LIABILITIES	2023	2022	DELTA	Popolare di Sondrio and Cassa Depositi e Prestiti (S	SACE guarantee) to the subsidiary	Fratelli Cosulio	h LNG S.r.l. f
Final Value	2.253.239	7.866.474	-5.613.235	the purchase of the M/V Alice Cosulich, the first S	mall Scale LNG Bunker Vessel in t	the Group's fle	et.
The item is including the payables of the Group owed to	o the Financial Administratic	on for the income	taxes relevant	DESCRIPTION		DUE DATE	OVER 5 YEAR
				DESCRIPTION Fratelli Cosulich S.p.A.		<b>DUE DATE</b> 2032	OVER 5 YEAF
to the financial year of the consolidation companies, for	or the withholdings made or						OVER 5 YEAF 179.12 678.52
	or the withholdings made or			Fratelli Cosulich S.p.A.		2032	179.12
to the financial year of the consolidation companies, for and other staff and other payables owed to the Nation	or the withholdings made or nal Treasury.	n allowances paid	to employees	Fratelli Cosulich S.p.A. Fratelli Cosulich S.p.A.		2032 2031	179.12 678.5
to the financial year of the consolidation companies, for	or the withholdings made or			Fratelli Cosulich S.p.A. Fratelli Cosulich S.p.A. Sea Trend Holding S.r.I Morgan 4Ship S.r.I.		2032 2031 2036	179.12 678.53 1.131.23

This balance is determined by the liabilities claimed by companies of the Group.	the banks, for finance lea	se operations in f	force with the	ACCRUALS AND DEFERRALS			
companies of the Group.				ACCRUALS AND DEFERRALS	2023	2022	DELT
PAYABLES TO SUPPLIERS	2023	2022	DELTA	Final Value	9.375.067	4.282.594	5.092.4
Final Value	225.349.220	174.565.661	50.783.559				
The item "Payables" includes the payables to suppliers or nal value.	f the Group and they resu	lt to be registered	at their nomi-	They measure incomes and charges which appro in respect to the cash collection and expenditur reflecting on an accrual basis the costs and prof	e; they are therefore, regardless of	-	
LIABILITIES DUE TO AFFILIATED COMPANIES	2023	2022	DELTA				
Final Value	3.736.228	3.826.518	-90.290	PAYABLES AND RECEIVABLES WITH DURA	TION OF MORE THAN 5 YEARS	;	
plementary business fields.	2023	2022	DELTA	5 years. These include the remaining lease pay years by the Group's companies, as well as the p Popolare di Sondrio and Cassa Depositi e Presti	portion of a 12-year naval financing	g provided by th	ie Bper - Ban
TAX LIABILITIES Final Value	<b>2023</b> 2.253.239	<b>2022</b> 7.866.474	<b>DELTA</b> -5.613.235	Popolare di Sondrio and Cassa Depositi e Prestit the purchase of the M/V Alice Cosulich, the firs	ti (SACE guarantee) to the subsidiar	y Fratelli Cosulio	ch LNG S.r.l. fo
The item is including the payables of the Group owed to to the financial year of the consolidation companies, for and other staff and other payables owed to the Nationa	the withholdings made of			DESCRIPTION Fratelli Cosulich S.p.A. Fratelli Cosulich S.p.A. Sea Trend Holding S.r.I Morgan 4Ship S.r.I.		<b>DUE DATE</b> 2032 2031 2036	OVER 5 YEAF 179.12 678.52 1.131.23
LIABILITIES DUE TO SOCIAL SECURITY INSTITUTIONS	2023	2022	DELTA	Fratelli Cosulich LNG S.r.l.		2033	18.439.9
				Total Debts over 5 years			20.428.8
Final Value	3.275.221	2.490.935	784.286				

This balance is determined by the liabilities claimed by companies of the Group.	the banks, for finance lea	se operations in f	force with the	ACCRUALS AND DEFERRALS			
companies of the Group.				ACCRUALS AND DEFERRALS	2023	2022	DELT
PAYABLES TO SUPPLIERS	2023	2022	DELTA	Final Value	9.375.067	4.282.594	5.092.4
Final Value	225.349.220	174.565.661	50.783.559				
The item "Payables" includes the payables to suppliers or nal value.	f the Group and they resu	lt to be registered	at their nomi-	They measure incomes and charges which appro in respect to the cash collection and expenditur reflecting on an accrual basis the costs and prof	e; they are therefore, regardless of	-	
LIABILITIES DUE TO AFFILIATED COMPANIES	2023	2022	DELTA				
Final Value	3.736.228	3.826.518	-90.290	PAYABLES AND RECEIVABLES WITH DURA	TION OF MORE THAN 5 YEARS	;	
plementary business fields.	2023	2022	DELTA	5 years. These include the remaining lease pay years by the Group's companies, as well as the p Popolare di Sondrio and Cassa Depositi e Presti	portion of a 12-year naval financing	g provided by th	ie Bper - Ban
TAX LIABILITIES Final Value	<b>2023</b> 2.253.239	<b>2022</b> 7.866.474	<b>DELTA</b> -5.613.235	Popolare di Sondrio and Cassa Depositi e Prestit the purchase of the M/V Alice Cosulich, the firs	ti (SACE guarantee) to the subsidiar	y Fratelli Cosulio	ch LNG S.r.l. fo
The item is including the payables of the Group owed to to the financial year of the consolidation companies, for and other staff and other payables owed to the Nationa	the withholdings made of			DESCRIPTION Fratelli Cosulich S.p.A. Fratelli Cosulich S.p.A. Sea Trend Holding S.r.I Morgan 4Ship S.r.I.		<b>DUE DATE</b> 2032 2031 2036	OVER 5 YEAF 179.12 678.52 1.131.23
LIABILITIES DUE TO SOCIAL SECURITY INSTITUTIONS	2023	2022	DELTA	Fratelli Cosulich LNG S.r.l.		2033	18.439.9
				Total Debts over 5 years			20.428.8
Final Value	3.275.221	2.490.935	784.286				

companies of the Group.							
				ACCRUALS AND DEFERRALS	2023	2022	DEL
PAYABLES TO SUPPLIERS	2023	2022	DELTA	Final Value	9.375.067	4.282.594	5.092.4
Final Value	225.349.220	174.565.661	50.783.559				
The item "Payables" includes the payables to suppliers on nal value.	of the Group and they resul	lt to be registered	at their nomi-	They measure incomes and charges which appropriate in respect to the cash collection and expenditure; the reflecting on an accrual basis the costs and profits.			
LIABILITIES DUE TO AFFILIATED COMPANIES	2023	2022	DELTA				
Final Value	3.736.228	3.826.518	-90.290	PAYABLES AND RECEIVABLES WITH DURATION	OF MORE THAN 5 YEARS		
The debts, due to affiliates, are mainly trade payables of plementary business fields.	the parent company owed	to companies ope	erating in com-	There are no receivables with a duration of more than 5 years. These include the remaining lease payments	-		
The debts, due to affiliates, are mainly trade payables of plementary business fields.	the parent company owed	to companies ope	erating in com-	5 years. These include the remaining lease payments	s on three financial leasing op	perations under	aken in rece
	the parent company owed 2023	to companies ope 2022	erating in com- DELTA	5 years. These include the remaining lease payments years by the Group's companies, as well as the portio Popolare di Sondrio and Cassa Depositi e Prestiti (SAG	s on three financial leasing op on of a 12-year naval financing CE guarantee) to the subsidiar	perations under g provided by th y Fratelli Cosulio	aken in rece e Bper - Ban h LNG S.r.l. f
plementary business fields.			-	5 years. These include the remaining lease payments years by the Group's companies, as well as the portion	s on three financial leasing op on of a 12-year naval financing CE guarantee) to the subsidiar	perations under g provided by th y Fratelli Cosulio	aken in rece e Bper - Ban h LNG S.r.l. f
plementary business fields.	<b>2023</b> 2.253.239	<b>2022</b> 7.866.474	DELTA -5.613.235	5 years. These include the remaining lease payments years by the Group's companies, as well as the portio Popolare di Sondrio and Cassa Depositi e Prestiti (SAG	s on three financial leasing op on of a 12-year naval financing CE guarantee) to the subsidiar	perations under g provided by th y Fratelli Cosulio	aken in rece e Bper - Ban h LNG S.r.l. f et.
plementary business fields.          TAX LIABILITIES         Final Value	2023 2.253.239 o the Financial Administratio	<b>2022</b> 7.866.474 on for the income	DELTA -5.613.235 taxes relevant	5 years. These include the remaining lease payments years by the Group's companies, as well as the portio Popolare di Sondrio and Cassa Depositi e Prestiti (SAG the purchase of the M/V Alice Cosulich, the first Sma	s on three financial leasing op on of a 12-year naval financing CE guarantee) to the subsidiar	perations under g provided by th y Fratelli Cosulio the Group's flee	aken in rece e Bper - Ban h LNG S.r.l. f et. over 5 year
plementary business fields.          TAX LIABILITIES         Final Value         The item is including the payables of the Group owed to to the financial year of the consolidation companies, for	2023 2.253.239 o the Financial Administration or the withholdings made or	<b>2022</b> 7.866.474 on for the income	DELTA -5.613.235 taxes relevant	5 years. These include the remaining lease payments years by the Group's companies, as well as the portio Popolare di Sondrio and Cassa Depositi e Prestiti (SAG the purchase of the M/V Alice Cosulich, the first Sma DESCRIPTION	s on three financial leasing op on of a 12-year naval financing CE guarantee) to the subsidiar	perations under g provided by th y Fratelli Cosulio the Group's flee DUE DATE	aken in rece e Bper - Ban h LNG S.r.l. f et. over 5 year 179.12
plementary business fields.          TAX LIABILITIES         Final Value	2023 2.253.239 o the Financial Administration or the withholdings made or	<b>2022</b> 7.866.474 on for the income	DELTA -5.613.235 taxes relevant	5 years. These include the remaining lease payments years by the Group's companies, as well as the portion Popolare di Sondrio and Cassa Depositi e Prestiti (SAC the purchase of the M/V Alice Cosulich, the first Sma DESCRIPTION Fratelli Cosulich S.p.A.	s on three financial leasing op on of a 12-year naval financing CE guarantee) to the subsidiar	perations under g provided by th y Fratelli Cosulio the Group's flee DUE DATE 2032	caken in rece e Bper - Ban ch LNG S.r.l. f et. OVER 5 YEAF 179.12 678.53
plementary business fields.          TAX LIABILITIES         Final Value         The item is including the payables of the Group owed to to the financial year of the consolidation companies, for and other staff and other payables owed to the National Statement of the Stat	2023 2.253.239 o the Financial Administration or the withholdings made or al Treasury.	2022 7.866.474 on for the income n allowances paid	DELTA -5.613.235 taxes relevant to employees	5 years. These include the remaining lease payments years by the Group's companies, as well as the portio Popolare di Sondrio and Cassa Depositi e Prestiti (SAG the purchase of the M/V Alice Cosulich, the first Sma DESCRIPTION Fratelli Cosulich S.p.A. Fratelli Cosulich S.p.A.	s on three financial leasing op on of a 12-year naval financing CE guarantee) to the subsidiar	perations under provided by the provided by the pratelli Cosulion the Group's flew DUE DATE 2032 2031	caken in rece e Bper - Ban ch LNG S.r.l. f et. OVER 5 YEAF 179.12 678.52 1.131.23
plementary business fields.          TAX LIABILITIES         Final Value         The item is including the payables of the Group owed to to the financial year of the consolidation companies, for	2023 2.253.239 o the Financial Administration or the withholdings made or	<b>2022</b> 7.866.474 on for the income	DELTA -5.613.235 taxes relevant	5 years. These include the remaining lease payments years by the Group's companies, as well as the portio Popolare di Sondrio and Cassa Depositi e Prestiti (SAG the purchase of the M/V Alice Cosulich, the first Sma DESCRIPTION Fratelli Cosulich S.p.A. Fratelli Cosulich S.p.A. Sea Trend Holding S.r.l Morgan 4Ship S.r.l.	s on three financial leasing op on of a 12-year naval financing CE guarantee) to the subsidiar	perations under provided by the provided by the pratelli Cosulio the Group's flee DUE DATE 2032 2031 2036	aken in recei e Bper - Band h LNG S.r.l. fo

This item refers to payables due at the end of the year to the institutions for the amounts due by the companies of the Group.

OTHER PAYABLES	2023	2022	DELTA
Final Value	35.958.910	11.128.824	24.830.086

The debts of this account, payable within twelve months, are mainly represented by the parent company's debts for collections made on behalf of the represented shipowners, the debts of companies acting as customs agents who collect taxes to be paid to Customs in January of the following fiscal year, as well as the liabilities of all consolidated companies to employees for salaries accrued in the fiscal year but paid in the following year. Additionally, there are debts to shareholders for dividends declared but not yet distributed by Vulcania S.r.l. and Fratelli Cosulich do Brazil, as well as a debt of approximately EUR 2.2 million by Fratelli Cosulich LNG S.r.l. for the deposit received from Titan at the time of chartering the M/V Alice Cosulich.

## **TURNOVER AND REVENUES BREAKDOWN**


The revenues coming from sales and services of the group amount in total to Euro 1.887.324.690 and they are divided in the following business services' typologies:

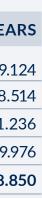
TURNOVER AND SERVICES	2023	2022	DELTA
Tourism industry	4.441.324	3.302.209	1.139.115
Manning And Catering	27.096.354	21.930.354	5.166.000
Trading And Bunker Commission	1.569.970.621	1.831.268.232	-261.297.611
Shipping Agency And Shipowning	93.679.816	72.738.713	20.941.104
Freight Forwarding and Logistics	151.278.371	230.368.113	-79.089.742
Trading In Insulating Materials And Iron Derivatives	35.528.876	45.033.642	-9.504.766
Information Technologies	5.329.328	2.240.098	3.089.230
Total Turnover And Services	1.887.324.690	2.206.881.361	-319.556.671



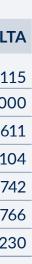












#### **OTHER REVENUE AND EXTRAORDINARY INCOME**

Regarding the item under examination, the most significant amounts are recorded in the financial statements the parent company, the subsidiaries Fratelli Cosulich Unipessoal SA, Fratelli Cosulich Bunkers (S) Pte Ltd, other subsidiaries for amounts less than one million.

For the parent company, this includes corporate services and rent invoiced to affiliated companies, compensation received by the Holding's directors and returned by them, active contingencies recorded for amounts unclaimed by represented shipowners and expired, or non-existent liabilities released in the financial statements of the subsidiary Fratelli Cosulich Unipessoal SA. Not to be overlooked are insurance reimbursements for damages to armed ships collected by the Singapore company, as well as a substantial capital gain recorded by the same company on the sale of the M/V Cecilia Cosulich.

#### **CLASSIFICATION OF FINANCIAL INCOME AND CHARGES**

The income is classified in banks interest' receivables, other financial income, exchange gain, dividends from othe holdings.

FINANCIAL INCOME	2023	2022	DELTA
Final Value	11.255.523	9.863.147	1.392.376
FINANCIAL INCOME	2023	2022	DELTA
Dividends	6.318.009	4.335.707	1.982.302
Other Financial income:			
- Other Financial Income	3.962.921	1.702.204	2.260.717
- Profits On Foreign Exchange	974.593	3.825.236	-2.850.643
Total Financial income	11.255.523	9.863.147	1.392.376
FINANCIAL COSTS	2023	2022	DELTA
Interest payable and similar costs	-13.970.698	-8.597.949	-5.372.749
Total Financial Costs	-13.970.698	-8.597.949	-5.372.749

The above indicated item is composed by banks' payable interests, bank commissions and exchange differences noticed on currency entries and on derivatives contracts undersigned by subsidiaries, and, finally, by financial payables linked to lease contracts following the international accounting principle n.17 stated by IASC.

## **VALUE ADJUSTMENTS TO FINANCIAL ASSETS**

ts of	VALUE ADJUSTMENTS TO FINANCIAL ASSETS	2023	2022	DELT
and	Revaluations	20.560.927	23.168.116	-2.607.18
	Devaluations	-16.254.719	-9.316.464	-6.938.25

Main adjustments relate to write-downs and revaluations of investments in unconsolidated subsidiaries and affiliates companies determined by applying equity valuation.

## **AVERAGE NUMBER OF EMPLOYEES**

In the following prospect it is indicated the average employees' number of the Group:

ГА	Total Employees	1.604
	Seafarers	869
	Office Employees	622
	Middle Managers	84
er	Managers	29
	GROUP'S EMPLOYEES	2023

## **DIRECTORS AND STATUTORY AUDITORS' FEES**

The fees paid to directors of the companies of the group are divided as follows:

Fratelli Cosulich S.p.A.	Euro 412.224
• Link Industries S.p.A.	Euro 110.000
Genesys Informatica S.r.l.	Euro 170.000
• Comunico S.r.l.	Euro 45.000
• Express S.r.l.	Euro 73.696
• Archimede Gruden S.r.l.	Euro 285.720
• Express Adriatica S.r.l.	Euro 20.800
<ul> <li>Agenzia Marittima Saidelli S.r.l.</li> </ul>	Euro 26.000
• Lorma Logistic S.r.l.	Euro 30.000
• Ne Logistic S.r.l.	Euro 41.000
Ambro Terminal S.r.l.	Euro 12.000
Cosulich Assicurazioni S.r.l.	Euro 141.022









•	Marlines S.r.l. Shipping Agency	Euro 349.011
•	Fratelli Cosulich LNG S.r.l.	Euro 121.693
•	Calle de Mar S.r.l.	Euro 9.745
•	Fratelli Cosulich Monaco SAM	Euro 585.000
•	Fratelli Cosulich Bunkers (S) Pte Ltd	USD 114.512

The fees paid to the Statutory Auditors Committee of the companies of the Group are divided as follows:

Fratelli Cosulich S.p.A.	Euro 15.000
• Link Industries S.p.A.	Euro 20.027
• Express S.r.l.	Euro 14.560
• Archimede Gruden S.r.l.	Euro 22.500
• Lorma Logistic S.r.l.	Euro 12.668

#### **DIVIDEND-RIGHT SHARES AND BONDS ISSUED BY THE COMPANY**

No company of the group has issued dividend-right shares and bonds convertible in shares, securities or similar values.

#### **GROUPING OF ITEMS**

We underline that the company has not made any grouping of items preceded by Arabic numerals, as, instead, optionally foreseen by art. 2423 ter. of the Italian Civil Code.

#### **BELONGING TO VARIOUS ITEMS**

We underline that there is no element in receivables and payables belonging to more than one item of the bala sheet scheme.

#### **ADDITIONAL INFORMATION**

This consolidated balance sheet, formed by statement of assets and liabilities, income statement and explanatory tes, represents in a real and correct way the shareholders equity and the financial statement as well as the net p of the financial year referred to the consolidated companies. It complies with accounting books and records of subsidiaries and with the financial statements edited by the companies included in the scope of consolidation.

We attach to the explanatory notes the following documents:

- reconciliation statement between the net profit and net equity of the holding company and the values of the consolidated balance sheet
- the statement of assets and liabilities
- consolidated reclassified income statement

#### The Chairman of the Board of Directors

Cav. Lav. Augusto Cosulich

Genoa, 29th May 2024

## NET PROFIT AND NET EQUITY OF FRATELLI COSULICH S.P.A. AND THE GROUP


The Reconciliation statement, for the financial year closed as at 31st December 2023, between net equity and net profit registered in the Statutory Financial Statements of the holding company Fratelli Cosulich S.p.A. and the equal balance data, is the following:

## Reconciliation statement between net profit and net equity of Fratelli Cosulich S.p.A. and the Group


DESCRIPTION	NET ASSETS 2023	<b>RESULT 202</b>
Financial statement Fratelli Cosulich S.p.A.	37.318.553	7.613.24
Subsidiaries' equity cancellation	117.956.096	11.058.35
Affiliates equity evaluation and other shares	76.119.778	3.561.79
Leasing indexation as per law 17	4.185.279	298.19
Intercompany elisions	-786.297	-239.69
Provision for credit and other risks	-13.729.101	1.247.58
Other changes	-1.630.522	-532.52
Net equity and Group's profit	219.433.786	23.006.95
Net equity and third parties' profit	23.199.091	7.241.97
Net equity and total profits	242.632.877	30.248.83




















\_\_\_\_\_

## FRATELLI COSULICH GROUP CONSOLIDATED FINANCIAL STATEMENT **RECLASSIFIED AT 31ST DECEMBER 2023**

ASSET AND LIABILITY STATEMENT (data in thousands of Euro)	31.12.2023	31.12.2022	INCOME STATEMENT (data in thousands of Euro)	31.12.2023	31.12.2022
Intangible fixed assets	12.945	11.792	Turnover and services	1.887.325	2.206.881
Tangible fixed assets	184.355	127.033	Other income and revenues	12.627	7.305
Shareholdings and other financial fixed assets	107.508	107.688			
			Value of production	1.899.952	2.214.186
Fixed capital	304.809	246.514			
			Consumption of raw materials and consumable stores	-1.585.002	-1.849.658
Stocks	7.476	9.784	Services	-198.824	-243.151
Receivables	330.917	286.033	Other management and operating expenses	-8.293	-6.112
Accruals and deferrals	3.952	3.907			
Short term current assets	342.346	299.724	Added value	107.833	115.265
Liabilities	-270.573	-199.878	Personnel costs	-57.899	-46.590
Accruals and defferals	-9.375	-4.283			
Short term current assets	-279.948	-204.161	EBITDA	49.933	68.675
Net capital	62.398	95.563	Amortization, depreciation and impairment	-19.162	-17.229
			Provisions	-88	-4.745
Exployees severance fund	-3.958	-3.610			
			EBIT	30.684	46.701
Other medium-long term liabilities (risk fund)	-13.041	-11.701			
			Financial income and charges	1.591	15.117
Net invested capital	350.208	326.766			
			Profit or loss before taxes	32.275	61.818
Group's net equity	219.434	211.531			
Third parties net equity	30.441	35.411	Income taxes	-2.026	-9.586
Shareholders funding	-	-			
Medium/Long term financial borrowing	111.140	67.368	Profit or loss before interests of shareholding third parties	30.249	52.232
Short term financial net position	-10.807	12.456			
			Profit or loss due to shareholding third parties	7.242	12.037
Own equity and financial debts	350.208	326.766			

## FRATELLI COSULICH GROUP CONSOLIDATED FINANCIAL STATEMENT **RECLASSIFIED AT 31ST DECEMBER 2023**

2022

52



Messrs. Shareholders,

We submit herewith for your approval, the Financial Statements of your Company as at 31st December 2023. The financial year has closed with a positive outcome, before the tax allowance equal to Euro 32.274.579 and decreasing to Euro 23.006.958 after the tax allowance of the business year equal to Euro 2.025.744 and due to the profit of third parties equal to Euro 7.241.877.

#### THE GROUP

As at this Balance Sheet reference date the Group is formed by the following subsidiaries:

- Fratelli Cosulich S.p.A.
- Agence Maritime Tropezienne Sarl
- Agenzia Marittima Saidelli S.r.l.
- Ambro Terminal S.r.l.
- Archimede Gruden HK
- Archimede Gruden S.r.l.
- Arco Denizcilik Servis A.Ş.
- Argenton & Soci S.r.l.
- Argosy S.r.l.
- Calle de Mar S.r.l.
- Catalano & Cosulich Shipping Services Cannes Sarl
- Catalano & Cosulich Shipping Services SAM
- Comunico S.r.l.
- Coscat Cannes SCI
- Coscat SCIM
- Cosulich Assicurazioni S.r.l.

- Express Adriatica S.r.l.
- Express Chita Co. Ltd
- Express Global International Ltd
- Express S.r.l.
- Express Usa Inc.
- Fratelli Cosulich (HK) Ltd
- Fratelli Cosulich Bunkers (HK) Ltd
- Fratelli Cosulich Bunkers (S) PTE Ltd
- Fratelli Cosulich Comercio e Servicos Ltda
- Fratelli Cosulich Europe Cons. Econ. E Part. Lda
- Fratelli Cosulich France Sas
- Fratelli Cosulich Greece SMPC
- Fratelli Cosulich LNG 2 S.r.l.
- Fratelli Cosulich LNG S.r.l.
- Fratelli Cosulich Middle East DMCC
- Fratelli Cosulich Monaco SAM

- Fratelli Cosulich Shipmanagement S.r.l.
- Fratelli Cosulich Turkey Ltd
- Fratelli Cosulich Unipessoal S.A.
- Fratelli Cosulich USA LLC
- Genesys Informatica S.r.l.
- Gente di Mare S.r.l.
- Gruden Usa Inc.
- La Route du Sud SAM
- Link Industries S.p.A.
- Link Trading (HK) Ltd
- Link Trading Beijing Ltd
- Lorma Logistic S.r.l.

- Luvitrans International S.r.l.
- Marlines S.r.l. Shipping Agency
- Menton Service Auto Sarl
- MESCO International Forwarding Inc.
- Monaco Engineers Sarl
- Monaco Yacht Partner Sarl
- Monte-Carlo Rent@Car Sarl
- Morgan 4Ship S.r.l.
- NE Logistic S.r.l.
- Pimlico Shipping Ltd
- Vulcania S.r.l.

In relation to the financial year just concluded, it should be noted that the companies Takoradi Catering Company Ltd, Officine Elettro Meccaniche S.r.l., Geos S.r.l., Catalano Shipping Services Indonesia PMA, Catalano Shipping Services NZ Ltd, Fratelli Cosulich France Sas, Fratelli Cosulich Monfalcone S.r.l. are not included in the consolidation area as they are not yet considered relevant due to their corporate purpose and/or immaterial balance sheet values compared to the consolidated data, inactive or liquidated/under liquidation.

During the financial year just ended, the companies Argenton & Soci S.r.l., Fratelli Cosulich Shipmanagement S.r.l. entered the scope of full consolidation. and Calle de Mar S.r.l.

As you know, the Group's main activity, in terms of turnover, is linked to bunker trading. Considering the effect on Ebitda, in the last three financial years, activities related to logistics and armament have also assumed considerable importance.









With regard to the latter, it should be noted that during 2023 the construction of the first Small Scale LNG Bunker Vessel owned by the Group, M/V Alice Cosulich, was completed, chartered starting from September 2023. The delivery and related charter of the sister ship M/V Paolina Cosulich will follow in March 2024.

During 2023, the weight of industrial activity remains significant, thanks to the excellent result obtained by subsidiary Link Industries S.p.A. and the expansion of the Trasteel group which, also during the financial year concluded, continued its growth policy through acquisition with the finalization of the LIFI S.r.l., Trasteel Engin ring Polska Sp. Zo.o. operations, and Trasteel Inginerie S.r.l.

Wanting to make a brief summary of the activities carried out by the companies included in the consolidation a they can be summarized as follows:

- Bunker trading/broking activity carried out by the companies Fratelli Cosulich Unipessoal SA, Fratelli Cosu Bunkers (HK) Ltd, Fratelli Cosulich S.p.A, Fratelli Cosulich Bunkers (S) PTE Ltd, Fratelli Cosulich Monaco SAM, telli Cosulich Middle East DMCC, Fratelli Cosulich USA LLC, Fratelli Cosulich Greece SMPC and Fratelli Cosu France.
- Shipping activity, carried out by Fratelli Cosulich Bunkers (S) Pte Ltd through the management of owned sl rented on a time charter basis in the port of Singapore to the main oil majors, by Pimlico Shipping Ltd and by Vulcania S.r.l. through time charter and bareboat contracts of the bulk carriers acquired between September 2015 and December 2023.
- Activities related to maritime services, from maritime recommendation to the management of scheduled services provided by represented shipping companies, to national and international shipments, to the management of container road transport, to the management of crews, to the intermediation service on bunkering, to the catering and on-board provision service, and finally to the activity relating to air, passenger and tourist transport, carried out by the parent company Fratelli Cosulich S.p.A. and by the subsidiaries Fratelli Cosulich Comercio e Servicos Ltda, Agenzia Marittima Saidelli S.r.l., Express Global International Ltd, Catalano & Cosulich Shipping Services SAM and its subsidiaries, Fratelli Cosulich Turkey Ltd, Arco Denizcilik Servis A.Ş, MESCO International Archimede Gruden S.r.l. and its subsidiaries and finally through Marlines S.r.l. Shipping Agency.
- The costs for the purchase of goods and raw materials for the year amount to Euro 1,582,813,358 and record a Forwarding Inc., Express S.r.I., Express Adriatica S.r.I., Lorma Logistic S.r.I., NE Logistic S.r.I., Ambro Terminal S.r.I., decrease of 15% compared to the values at the end of 2022. The costs for services and supplies for the year amount to Euro 198,824,025 and record a decrease of 18% compared to the values recorded in the previous year. stries S.p.A. and Link Trading (Beijing) Ltd. Both of these contractions are explained by the same reasons described for the value of production. The added value remains substantially identical compared to the same period in 2022, and this is explained by the particular, they deal with the trade and installation of hardware and software products, consultancy and design
- Trading activities of raw materials including insulating materials and iron derivatives, carried out by Link Indu-• Insurance brokerage activity carried out by Cosulich Assicurazioni S.r.l. • Activities in the IT sector carried out by Genesys Informatica S.r.l., Comunico S.r.l. and Argenton & Soci S.r.l. In proportional change in revenues and direct costs, maintaining the record profitability recorded in 2022. activities, creation of customized business intelligence and data management solutions, as well as the supply and assistance of satellite communication services for cargo vessels and Mega Yachts.

DESCRIPTION	2023	2022	CHANGE
A. REVENUES	1.887.324.690	2.206.881.361	-14
Other revenues	12.627.200	7.304.954	73
B. VALUE OF PRODUCTION	1.899.951.890	2.214.186.315	-14
Costs for services and purchase of raw materials	-1.582.813.358	-852.326.482	-15
Costs for services and performance of services by third parties	-198.824.025	-243.150.754	-18
C. VALUE ADDED	118.314.507	118.709.079	C
Labor Cost	-57.899.288	-46.590.106	24
Costs for leased assets	-3.641.311	-3.367.281	8
Other operating expenses	-6.840.631	-76.835	8803
D. GROSS OPERATING MARGIN (M.O.L.)	49.933.277	68.674.857	-27
Depreciation and amortization	-19.249.731	-21.973.763	-12
E. OPERATING RESULT (M.O.)	30.683.546	46.701.094	-34
Financial income and expenses	-2.715.175	1.265.198	-315
Value adjustments of financial assets	4.306.208	13.851.652	-69
F. RESULT BEFORE TAXES	32.274.579	61.817.944	-48
Income tax for the year	-2.025.744	-9.586.129	-79
G. NET RESULT OF THE FINANCIAL YEAR	30.248.835	52.231.815	-42

## **Operating Results Table (period 1st January – 31st December)**

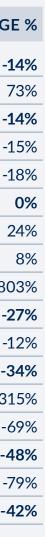
#### **GENERAL TREND**

The performance of the financial year just ended recorded a 14% decrease in the value of production, which went from Euro 2,214,186,315 to Euro 1,899,951,890. With the same volumes, the contraction in turnover is mainly attributable, for all business areas, to the generalized decrease in the market price of bunkers, as well as in intermediated maritime freight, which led to a transversal contraction in invoiced revenues.

Labor costs recorded an increase of 24% compared to the same period in 2022.

Other management costs, including the item relating to the change in inventories of raw materials and goods,













recorded a significant increase compared to 2022 due to the movement recorded during the year by the group companies.

The gross operating margin went from 68,674,857 Euros in the previous year to 49,933,277 Euros in 2023, wi decrease of 27%.

The net operating margin goes from a value of 46,701,094 Euros in the previous year to a positive result 30,683,546 Euros in 2023.

The overall result of financial management shows a significant decline, going from a profit of Euro 15,116,850 2022 to a profit of Euro 1,591,033 for the financial year just concluded.

Financial charges were heavily impacted by the significant increase in the cost of money during the year, wh generated financial charges of 13,970,698 Euros compared to 8,597,949 Euros in the previous year.

The associated companies generated an overall positive effect of 10,610,086 Euros (18,187,359 Euros in the p vious year), as a result of the dividends collected in the period (6,303,878 Euros against 4,335,707 Euros in previous period) and of the equity valuation net of the same (with a surplus value of Euro 4,306,208 compared Euro 13,851,652 in the previous period).

As happened in 2022, thanks to the trend of the Euro/USD exchange rate on currency positions at the end of year, a positive effect of approximately 974,593 was recorded (3,825,236 Euros in 2022).

The pre-tax result is equal to Euro 32,274,579 compared to Euro 61,817,944 in 2022. The consolidated result (group + third parties) goes from Euro 52,231,815 in 2022 to Euro 30,248,835 in 2023 The group result goes from Euro 40,195,226 in 2022 to Euro 23,006,958 in 2023.

The group's net assets increase from Euro 211,530,785 in 2022 to Euro 219,433,786 this year. Consolidated equity (group + third parties) goes from Euro 246,942,039 in 2022 to Euro 249,874,754 this year. The change net equity, in addition to the allocation of the 2022 result to reserves, is attributable to investments made in s reholdings, which determine a positive effect on the assets and consequently on the equity, due to the applicat of the principles of full consolidation and evaluation to Equity of the same.


At the end of 2023, the Group had 1,604 employees.

The summary of the main values of the last two financial years allows us to compare the most significant data the 2023 financial year, appropriately reclassified for management purposes.

After several years of growth in margins in all the Group's business areas, a contration was recorded, following normalization of market prices. Therefore, despite the stability of the volumes and traffic managed, there was a w sening of the group's operating result, mainly caused by the increase in personnel and warehouse management co

oup	The maintenance of high rental levels in the bulk carriers sector has made it possible to maintain high margins, once again generating an excellent result in the economic accounts of the Vulcania S.r.I. subsidiaries. and Pimlico Shipping Ltd.
th a	
	Free from the residual effects of the pandemic, even the sectors most affected in the past linked to the tourism sector, business travel, cruises and catering, carried out for passenger ferries and the related logistics and wa-
t of	rehouse activities dedicated to them, recorded a performance positive generated an excellent operating result.
	Regarding the performance of the bunker trading activity, which during 2022 had recorded an extraordinarily high
0 in	margin compared to the historical market trend, in 2023 the return normalized, repositioning itself on values con- sistent with the average of past financial years.
nich	sistent with the average of past mancial years.
	The "Bunker Trading" turnover, the group's main activity, at the end of the financial year stood at approximately
ore- the	1,579 million Euros compared to approximately 1,831 million in 2022.
d to	The tons of trading processed during 2023 are in line with those of the previous year but, as mentioned, with a normalized margin compared to the peak reached in 2022. They are spread across all geographical areas and all the
the	main world markets and ports, thanks to the coverage guaranteed by the corporate structure.
	During 2023 the EUR/USD exchange rate went from a price of 1.0666 on 31/12/2022 to 1.105 on 31/12/2023. The average exchange rate, most relevant in determining the effect on an economic level, went from 1.0530 in
3.	2022 to 1.0813 in 2023.
	Analyzing the result of financial management, we note, despite the increase in dividends from associated compa-
net	nies, an overall worsening mainly due to a significant increase in interest expense and a decrease in other financial
e in	income which, despite a good return performance of investment funds The investment held recorded a significant
sha-	contraction in the item exchange gains. The main value adjustments to financial assets relate to the revaluation
tion	and devaluation of investments in associated companies, effects determined by the equity valuation of the same. From the equity valuation of associated companies, a positive effect of 4.3 million is recorded, as a result of the dif-
	ference between the devaluation resulting from the distribution of dividends and the revaluation calculated pro-rata
	on the profits achieved in 2023. The significant decrease compared to the previous year is attributable to the norma-
a of	lization of the results of all associated companies, especially in the industrial sector linked to the steel market.
	Income taxes for the year recorded in 2023 amount to Euro 2,025,744, a clear decrease compared to the amount recorded in 2022 equal to Euro 9,586,129.
the	Finally, it is always necessary to remember the economic effect generated on management costs by existing lea-
vor- sts.	sing contracts, for an evaluation of which please refer to the specific tables included in the explanatory notes.






















The table below highlights the capital structure in the perspective of revenues and expenditures and the percen-For further details, please refer to the statutory financial statements of the companies included in the scope of tage of coverage of the invested capital by Shareholders' equity. consolidation.

#### **ANALYSIS OF ASSETS AND LIABILITIES**

We have prepared some reclassification prospects to supply a complete informative report on the financial and economical position of the Group Fratelli Cosulich S.p.A.

Here below you will find the report covering the economical trend of financial year 2023, and relevant comparison with year 2022:

DESCRIPTION	2023	2022	DELTA %
VALUE of PRODUCTION	1.899.951.890	2.214.186.315	-14%
Costs for purchases and personnel	-1.839.536.671	-2.142.067.342)	-14%
Depreciation	-15.123.492	-12.399.440)	22%
Write-downs	-4.126.239	-9.574.323)	-57%
Other net operating costs	-10.481.942	-3.444.116)	204%
Operating Margin	30.683.546	46.701.094	-34%
Financial net income (loss)	1.591.033	15.116.850	-89%
Income Taxes	-2.025.744	-9.586.129)	-79%
NET RESULT	30.248.835	52.231.815	-42%

## **PROFITABILITY INDEXES**

DESCRIPTION	2023	2022
R.O.E. (return on equity)	12,1%	20,6%
R.O.I. (return on investment)	9,9%	21,2%
R.O.S. (return on sales)	1,6%	2,4%

Profitability indexes supply information on the Company's income performance.

Credit risk represents the Group's exposure to potential losses resulting from the non-fulfillment of the obligations, both commercial and financial, assumed by the counterparties. To mitigate this risk, the Group has put in place Return on equity (R.O.E.) obtained by comparing net result to owners' equity, shows the profitability referred to various internal procedures. Extensions of payment are granted only to customers of proved solvency, dunning the invested capital as risk capital. letters are punctually sent, also for the purpose to ascertain in good time possible financial straits of the customers. Finally, measures for the coercive credit collection are promptly taken, in case of failures to pay.

Return on Investment (R.O.I.), obtained by comparing EBITDA to the invested capital, shows the profitability deriving from activities employment in the company.

The Return on Sales (R.O.S.) is obtained by comparing operating margin and the turnover.

#### **FINANCIAL POSITION**

The net debt load at 31 December 2023, which consistency is compared, for due info, to the corresponding data at 31 December 2022, is showed hereunder.

DESCRIPTION	2023	2022	DELTA
Short-term financial liabilities	125.246.871	133.293.968	-6,049
Financial debt in the medium to long term	111.139.620	67.368.244	64,975
Cash or equivalent	136.053.380	120.838.325	12,59
DEBTS AGAINST BANKS AND SHAREHOLDERS	100.333.111	79.823.887	25,69
Other loans	1.400.000	1.400.000	0,00
FINANCIAL LOANS AND SECURITIES	4.725.495	4.795.494	-1,46
Financial debts to related parties	6.125.495	6.195.494	-1,13
NET DEBT	94.207.616	73.628.393	27,955

#### MAIN RISKS AND UNCERTAINTIES

We do not remark, by present knowledge of management and on the basis of business trend, any risk situation for the business continuity.

In the current financial year, the available indicators, thanks to a mechanical, balanced and exhaustive analysis of the Company's situation, allow forecasting that she will maintain a satisfactory success on the reference markets.

#### **CREDIT RISK**















#### MARKET RISK AND EXCHANGE-RATE RISK

Market risk represents the risk deriving from the use of financial instruments and/or fluctuations of future finan flows, for prices or exchange-rates or interest rates variations.

The Company is exposed to the risk of fluctuation of exchange-rates and especially of exchange rate US Dollar/Eu This risk is attenuated by a careful management of treasury.

#### **LIQUIDITY RISK**

We report that:

- There are debt instruments or other lines of credit for facing the needs of liquidity;
- The Group owns deposits c/o banks for satisfying the need of liquidity;
- There is not significant concentration of liquidity risk both from the financial activities' point of view and f the financing sources.

The liquidity risk, in short, is monitored by a careful management policy on treasury and by an appropriate ava bility of lines of credit put at our disposal by the banks.

#### **RISK ON INTEREST RATES**

The risk on interest rate to which the Company is exposed is exclusively produced by short and long-term b financings that for the most provide with a variable rate application.

The Directors punctually monitor rates trend with the aim of adopting the most suitable financial strategies.

#### **INFORMATION ON STAFF AND WORK ENVIRONMENT**

In consideration of the social role played by the company, as highlighted also by the document of the Natio Council of Chartered Accountants and Accounting Experts relating to the management report, it is conside appropriate to provide the following information relating to the working environment and personnel.

The Group carries out its business in compliance with current legislation on labor and the environment.

For some years now, the company has set itself the goal of outlining the directives for setting up a model aimed at The Group of companies, as far as Italian activities are concerned, has met all obligations set in the new Consolisafeguarding and growing a culture of safety in the workplace, also from the point of view of prevention a culture dated Act n. 81/08 for safety and prevention of accidents at work.

	aimed at respecting the environment, defending against pollution in all its forms and managing the environmenta impacts deriving from its activities.
ancial	
Euro.	In particular, we point out that during the year there were no deaths at work of the personnel registered in the matriculation register, nor were there any serious accidents at work that resulted in serious or very serious injurie to the personnel registered in the employee register for which it was ascertained a corporate responsibility.
	Furthermore, during the year, no charges were recorded in relation to occupational diseases on employees or for mer employees and legal actions due to "mobbing" for which the company was declared responsible.
	Finally, we specify that no damage has ever been caused to the environment in carrying out the corporate purpose
	CODE FOR PERSONAL DATA PROTECTION
from	
vaila-	As far as the Italian and European subsidiaries are concerned, the Group has undertaken a series of actions to comply with the European Regulation on the "protection of personal data" GDPR (679/2016), starting from the operating model adopted in the field of privacy based on Legislative Decree 196/2003, with the ultimate goal o compliance with regulatory requirements.
	After a survey and mapping of personal data processing and risk level assessments, the following activities wer carried out:
bank	<ul> <li>Adoption of a "Manual on the protection of personal data" defined by the Parent Company;</li> <li>Analysis and assessment of the impacts of the New Regulation on the current organizational and operational model (also in terms of existing IT systems) adopted in the field of privacy and definition of an Organizational Structure regarding personal data;</li> </ul>
	<ul> <li>Creation and adoption of information for all interested parties;</li> <li>Implementation of a Dick Assessment, DDIA and adaption of registers for any possible Data Preach.</li> </ul>
tional dered	<ul> <li>Implementation of a Risk Assessment, DPIA and adoption of registers for any possible Data Breach;</li> <li>Action plan and implementation of IT control and security systems (e.g. policies for information security, acces control to systems and applications, development and maintenance of infrastructure systems, detection and management of vulnerabilities, management of accidents etc).</li> </ul>
	CONSOLIDATED ACT FOR SAFETY AND PREVENTION OF WORK ACCIDENTS






















With this aim, we have identified the empowered person as delegated party for the coordination of the safety matters. This person has been adequately empowered for all needed actions in compliance to the regulation force and the maintenance of prescribed safety standards.

The proxy has been regularly recorded at Genoa Public Register of Companies.

The Company has also appointed the Prevention and Protection Service Managers of the various branches updating of the Risk Evaluation Document within the terms stated by the above mentioned Consolidated Act been performed.

#### **UNI EN ISO 9001:2015 QUALITY MANAGEMENT SYSTEM CERTIFICATION**

With the visit of RINA carried out on 24 and 28 November 2023 at the Genoa offices and on the same date videoconference mode, on the activity carried out at the Trieste offices, Fratelli Cosulich S.p.A. obtained the tification to the new ISO 9001 2015 standard with the confirmation of its certificate in January 2027.

#### **INVESTMENTS AND RESEARCH AND DEVELOPMENT ACTIVITIES**

As per art. 2428, comma 2, number 1 of the Italian Civil Code, we state that there are no research and development activities to be reported, being significant for the Group's performance.

#### **COSTS AND REVENUES**

The value of production at 31st December 2023 has been equal to Euro 1.899.951.890 and it is splitted as follow

VALUE OF PRODUCTION	2023	2022	DELTA %
Revenues from touristic business	4.441.324	3.302.209	1.139.115
Catering and Manning revenues	27.096.354	21.930.354	5.166.000
Bunker trading revenues and bunker fees	1.569.970.621	1.831.268.232	-261.297.611
Ship-owning and shipping agency revenues	93.679.816	72.738.713	20.941.104
Revenues from freight forwarding and logistics activities	151.278.371	230.368.113	-79.089.742
Insulated materials and iron products trading revenues	35.528.876	45.033.642	-9.504.766
IT revenues	5.329.328	2.240.098	3.089.230
Stock changes	-72.834	205.258	-278.092
Other revenues	12.700.034	7.099.696	5.600.338
Total value of production	1.899.951.890	2.214.186.315	-314.234.424

Total costs of production	1.869.268.344	2.167.485.221	-298.216.87
Other management charges	4.651.557	2.744.908	1.906.64
Other provisions			
Provisions for risks	88.042	4.744.982	-4.656.94
Change of raw materials and goods stock	2.189.074	-2.668.073	4.857.14
Bad debts provision	4.038.197	4.829.341	-791.14
Other assets' write-down			
Amortization for tangible assets	12.385.615	10.557.207	1.828.40
Amortization for intangible assets	2.737.877	1.842.233	895.64
Other personnel costs	844.935	668.187	176.74
Pension liabilities and similar	525.656	438.875	86.78
Staff leaving indemnity	1.477.294	1.510.241	(32.94
Social security contributions	8.728.174	7.187.287	1.540.88
Wages and salaries	46.323.229	36.785.516	9.537.72
For leasing of assets	3.641.311	3.367.281	274.03
For third parties' services	198.824.025	243.150.754	-44.326.72
For the purchase of services and raw materials	1.582.813.358	1.852.326.482	-269.513.12
COSTS OF PRODUCTION	2023	2022	DELTA
		-	
The total costs recorded during the financial year 2	2022 have been Euro 1.869.26	8.344 as per below	v detail:

## **Employees**

In the following scheme you will find the average number of employees of the Group, divided into categories:

	Staff employees	662
Α %	Crew	869
	Total manpower	1.604

## Amortization and staff leaving indemnity

As far as amortizations are concerned, they are calculated on the base of tax rates representing the economic-technical life of incomes.

The staff leaving indemnity fund represents the Group's debt as such on the base of actual laws and contracts in force.

















#### **RELATIONSHIP WITH SUBSIDIARIES AND AFFILIATES**

Commercial dealings with subsidiaries and affiliates, if existent, are made at normal cost values or at market o ditions.

Please see explanatory note for economic/financial dealings with subsidiaries and affiliates.

During the Business year, the Company has maintained commercial relations with subsidiaries and affiliates. So relations, not including non-standard and/or unusual operations, are ruled by average market conditions.

#### **INVESTMENTS**

As regards logistics linked to the bulk sector, the M/V Vulcania and the M/V Stellina were joined by the M/V turnia and M/V Capt. Vovchuk the first three chartered to Time Charter, while the Capt Vovchuk to Bare Boat the Maltese subsidiary Pimlico Shipping Ltd.

During the exercise, the river ships Hoverla A, Mont Blanc A and Monte Rosa A were sold to be replaced by M/V Portofino at the end of 2023 and by the M/V Kherson in January 2024. The latter two thus join the bulk rier M/V Tzarevna and all are rented to Bare Boat by the subsidiary Vulcania S.r.l.

In October 2023, the Chinese CIMC SOE shipyard delivered the M/V Alice Cosulich, the group's first Small So LNG Bunker Vessel, to Fratelli Cosulich LNG S.r.l., and was chartered by the latter to Time Charter for 7 years the Titan company Supply BV.

The fleet renewal policy in Singapore continues, which currently has 5 barges, to guarantee ships that are tecl cally suitable for the rental requests of the oil majors.

In September 2023, the agreement was reached for the sale of the M/V Cecilia Cosulich which will be replaced May 2024 by the M/V Marta Cosulich (methanol ready vessel).


In relation to activities linked to the steel market, we highlight the acquisition by the Trasteel Group, 36.95% c trolled by Fratelli Cosulich S.p.A., of the majority stake in Lifi S.r.l., a company based in Turin specialized in the p duction of electrowelded steel tubes. precision for automotive sector use, as well as the acquisition of the con package of two previous commercial partners, Trasteel Engineering Polska Sp. Zo.o. and Trasteel Inginerie S with offices in Poland and Romania respectively.

Finally, it is worth highlighting the acquisition or establishment of new shareholdings operating in the Group's st tegic sectors:

- Establishment of the subsidiary Fratelli Cosulich Shipmanagment S.r.l. operating in the technical sector of Sr Scale LNG bunker vessels delivered and rented on a time charter basis.
- Establishment of Argo Cosulich Shipmanagement, a naval management company established in Malaysia for

	future management of the second Small Scale LNG Bunker Vessel due for delivery in March 2024 M/V Paol Cosulich.
con-	• Establishment of Olive S.r.l. creative agency that provides corporate communication services at group level a for the external market.
	• Establishment of Catalano Shipping Services Singapore Pte Ltd, operating as shipping agent for Mega Yachts
buch	<ul> <li>Acquisition of a majority share in the company Argenton &amp; Soci S.r.l., operating in the satellite communication sector for cargo vessels and Mega Yachts.</li> </ul>
	<ul> <li>Acquisition of a majority share in the company Adriatic Ship Supply Agency d.o.o. operating as shipchandl and catering provision for Mega Yachts.</li> </ul>
	<ul> <li>Acquisition of the controlling stake of Ciscato &amp; Company S.r.l. operating in the conventional cargo shipp sector.</li> </ul>
Sa- ., by	<ul> <li>Acquisition of 24,81% of Opera Maritime S.a.r.l. company operating in the naval rental sector and in the margerial and commercial operational management of cargo ships.</li> </ul>
the	
car-	TREASURY SHARES/SHARES OF PARENT COMPANIES
	No new treasury share purchase transactions were finalized in 2023. Only the transaction carried out in 2020
cale s to	mains today, with the purchase of treasury shares for a total amount of 6.760.000 Euro.
	NOTABLE EVENTS OCCURRED AFTER FINANCIAL YEAR'S CLOSURE
hni-	As reported the 2024 financial year an energianal performance is expected in line with the 2022 data in terms
ed in	As regards the 2024 financial year, an operational performance is expected in line with the 2023 data in terms volumes. The margins recorded during the 2023 financial year should be confirmed during 2024, without therefore generating significant improvement effects compared to the year just ended.
con-	In January 2024, a strategic operation in the logistics field was finalized by the associated company Coscos S
oro-	with the acquisition of the company TRASGO S.r.l., a company operating in the integrated logistics sector and p
ntrol	vider of transport, warehousing, goods handling, customs operations and direct management of warehouses.
5.r.l.,	
	As indicated previously, we would like to point out that in January 2024 the M/V Kherson was delivered to the subsidiary Vulcania S.r.I. (regularly chartered to Bare Boat) and that in March 2024 the second Small Scale Li
stra-	Bunker Vessel of the fleet, M/V Paolina Cosulich, regularly chartered to Time Charter to an important Oil Ma was delivered.
mall	
the	

















































## **OPERATIONAL/BUSINESS/MANAGEMENT OUTLOOK**

While we push you to look at the Explanatory Notes and Financial Statement of the single consolidated companies for getting more accurate analysis, we herewith grant and ensure that we will continue to work in order to improve the management, through the rationalization of the operative structure, the costs and the investments, by motivating and sensitizing the personnel and the staff, essential for getting our objectives.

Dear Shareholders,

\_\_\_\_\_

we suggest then to approve the consolidated balance sheet for the financial year 2023, closing with a net Group's profit equal to Euro 23.006.958.

Genoa, 29th May 2024

The Chairman of the Board of Directors Cav. Lav. Augusto Cosulich



\_\_\_\_\_



## **bakertilly**

Independent auditor's report in accordance with article 14 of Legislative Decree No. 39 of January 27, 2010

To the shareholders of Fratelli Cosulich S.p.A.

#### REPORT ON THE AUDIT OF THE CONSOLIDATED FINANCIAL STATEMENTS

#### Opinion

We have audited the consolidated financial statements of Fratelli Cosulich S.p.A. Group (the Group), which comprise the balance sheet as of December 31st, 2023, the income statement and statement of cash flows for the year then ended and related notes.

In our opinion, the consolidated financial statements give a true and fair view of the financial position of the Company as of December 31<sup>st</sup>, 2023, and of the result of its operations and cash flows for the year then ended in compliance with the Italian laws governing the criteria for their preparation.

#### **Basis for Opinion**

We conducted our audit in accordance with International Standards on Auditing (ISA Italia).

Our responsibilities under those standards are further described in the Auditor's Responsibilities for the Audit of the Consolidated Financial Statements section of this report. We are independent of the Company pursuant to the regulations and standards on ethics and independence applicable to audits of financial statements under Italian law. We believe that the audit evidence we have obtained is sufficient and appropriate to provide a basis for our opinion.

Balor Tilly Revise S.g.A. - Cap. Soc.: Euro 1.484.804.50 Ev. - Reg. Imp. 10, Cod. Fac. v P1.N. 01213530017 - R.E.A. TO.N. 484662 Registro dei revisori legali N. 15585, Società di Tevrsione già racritta al N. 3 dell'Albo Speciale Consoli Sede legale: Via. Carlo Advetto, 32. 10122 Torno: - Consociate nei principate paesi dei mondo Utfici in: Bologna - Rolzano - Fizenze - Genova - Milano - Portenone - Roma - Torino - Venova Date Tilly Reveal (p.A. bading as Date: Tilly is a member of the global research of Date: Tilly International Ltd; the members of adults are separate and independent legal entities.

#### Fratelli Cosulich S.p.A.

-.-Independent auditors' report on the consolidated financial statements for the year ended at December 31st, 2023


Baker Tilly Revisa S.p.A. trading as Baker Tilly is a member of the global network of Baker Tilly International Ltd, the members of which are separate and independent legal entities.

© bakertilly

Baker Tilly Revisa S.p.A. Società di Revisione e Organizzazione Contabile 16121 Genova - Italy Piazza della Vittoria 9/4 T: +39 010 584089

PEC: bakertillyrevisa@pec.it www.bakertilly.it





## **bakertilly**

#### Responsibilities of the Directors and the Board of Statutory Auditors for the Financial Statements

The directors are responsible for the preparation of consolidated financial statements that give a true and fair view in accordance with the Italian laws governing the criteria for their preparation and, in the terms prescribed by law, for such internal control as they determine is necessary to enable the preparation of financial statements that are free from material misstatement, whether due to fraud or error.

The directors are responsible for assessing the Group's ability to continue as a going concern and, in preparing the consolidated financial statements, for the appropriate application of the going concern basis of accounting, and for disclosing matters related to going concern. In preparing the consolidated financial statements, the directors use the going concern basis of accounting unless they either intend to liquidate the holding company Fratelli Cosulich S.p.A. or to cease operations, or have no realistic alternative but to do so.

The board of statutory auditors is responsible for overseeing, in the terms prescribed by law, the Group's financial reporting process.

#### Auditor's Responsibilities for the Audit of the Consolidated Financial Statements

Our objectives are to obtain reasonable assurance about whether the consolidated financial statements as a whole are free from material misstatement, whether due to fraud or error, and to issue an auditors' report that includes our opinion. Reasonable assurance is a high level of assurance but is not a guarantee that an audit conducted in accordance with International Standards on Auditing (ISA Italia) will always detect a material misstatement when it exists. Misstatements can arise from fraud or error and are considered material if, individually or in the aggregate, they could reasonably be expected to influence the economic decisions of users taken on the basis of the consolidated financial statements.

As part of our audit conducted in accordance with International Standards on Auditing (ISA Italia), we exercised our professional judgement and maintained professional scepticism throughout the audit. Furthermore:

• We identified and assessed the risks of material misstatement of the consolidated financial statements, whether due to fraud or error; we designed and performed audit procedures responsive to those risks; we obtained audit evidence that is sufficient and appropriate to provide a basis for our opinion. The risk of not detecting a material misstatement resulting from fraud is higher than for one resulting from error, as fraud may involve collusion, forgery, intentional omissions, misrepresentations, or the override of internal control;

- effectiveness of the Group's internal control;
- the directors;
- as a going concern;
- statement.

## <sup>©</sup> bakertilly

• We obtained an understanding of internal control relevant to the audit in order to design audit procedures that are appropriate in the circumstances, but not for the purpose of expressing an opinion on the

• We evaluated the appropriateness of accounting policies used and the reasonableness of accounting estimates and related disclosures made by

• We concluded on the appropriateness of the directors' use of the going concern basis of accounting and, based on the audit evidence obtained, whether a material uncertainty exists related to events or conditions that may cast significant doubt on the Group's ability to continue as a going concern. If we conclude that a material uncertainty exists, we are required to draw attention in our auditor's report to the related disclosures in the financial statements or, if such disclosures are inadequate, to modify our opinion. Our conclusions are based on the audit evidence obtained up to the date of our auditor's report. However, future events or conditions may cause the Company to cease to continue

• We evaluated the overall presentation, structure and content of the consolidated financial statements, including the disclosures, and whether the consolidated financial statements represent the underlying transactions and events in a manner that achieves fair presentation.

• we have obtained sufficient and appropriate audit evidence on the financial information of the companies or of the various economic activities carried out within the Group to express an opinion on the consolidated financial statements. We are responsible for the direction, supervision and performance of the Group's audit engagement. We are solely responsible for the audit opinion on the consolidated financial We communicated with those charged with governance, identified at an appropriate level as required by ISA Italia, regarding, among other matters, the planned scope and timing of the audit and significant audit findings, including any significant deficiencies in internal control that we identified during our audit.

#### **REPORT ON COMPLIANCE WITH OTHER LAWS AND REGULATIONS**

Opinion in accordance with Article 14, paragraph 2, letter e), of Legislative Decree No. 39/10

The directors of Fratelli Cosulich S.p.A. are responsible for preparing a report on operations of Fratelli Cosulich S.p.A. as of December 31st, 2023, including its consistency with the relevant consolidated financial statements and its compliance with the law.

We have performed the procedures required under auditing standard (SA Italia) No. 720B in order to express an opinion on the consistency of the report on operations with the consolidated financial statements of Fratelli Cosulich Group as of December 31st, 2023 and on its compliance with the law, as well as to issue a statement on material misstatements, if any.

In our opinion, the report on operations is consistent with the consolidated financial statements of Fratelli Cosulich Group as of December 31st, 2023 and is prepared in compliance with the law.

With reference to the statement referred to in article 14, paragraph 2, letter e), of Legislative Decree No. 39/10, issued on the basis of our knowledge and understanding of the Company and its environment obtained in the course of the audit, we have nothing to report.

Genova, June 13, 2024

Baker Tilly Revisa S.p.A. Partner

<sup>©</sup> bakertilly

This report has been translated into English from the Italian original solely for the convenience of international readers

Baker Tilly Revisa S.p.A. trading as Baker Tilly is a member of the global network of Baker Tilly International Ltd, the members of which are separate and independent legal entities.

Baker Tilly Revisa S.p.A. trading as Baker Tilly is a member of the global network of Baker Tilly International Ltd, the members of which are separate and independent legal entities.

3





4.

# 2023 Parent Company Financial Statement




# Balance Sheet & Income statement

	٢S	31/12/2023	31/12/2022
B. FIXED	ASSETS		
INTAI	NGIBLE ASSETS		
4)	Concessions, licences and similar	46.204	38.866
6) 0)	Assets under construction and payments on account	5.000	C 663.634
8)	Other intangible assets	629.094	
-	TOTAL INTANGIBLE ASSETS	680.298	702.500
	GIBLE ASSETS	0.00740/	0.000.074
1) 2)	Land and buildings Plant and machinery	8.807.106 184.357	8.980.274 209.368
2) 4)	Other tangible assets	573.060	645.734
5)	Assets under construction and payments on account	34.641	0 15.701
-	TOTAL TANGIBLE ASSETS	9.599.164	9.835.376
II INVE	STMENTS		
1)	Shares in:		
a)	Subsidiaries	39.835.500	33.605.201
	Affiliated Companies	7.962.299	7.557.645
	Other shares	40.327	40.327
2)	Receivables: From subsidiaries companies		
a)	Receivable within next year	39.147.863	23.449.068
b)	From affiliated companies		
	Receivable within next year	15.875.927	16.229.431
c)	From parent companies		
	Not receivable within next year	1.400.000	1.400.000
d bis)	From others Not receivable within next year	21.558	21.558
-	, TOTAL INVESTMENTS	104.283.474	82.303.230
	ASSETS B.	114.562.936	92.841.106
ç	STOCKS Finished goods for resale	541.593	567.682
9 4)	STOCKS	541.593 541.593	567.682 567.682
- - -	STOCKS Finished goods for resale TOTAL STOCKS ACCOUNTS RECEIVABLE		
4) -	STOCKS Finished goods for resale TOTAL STOCKS ACCOUNTS RECEIVABLE From debtors	541.593	567.682
4) - I	STOCKS Finished goods for resale TOTAL STOCKS ACCOUNTS RECEIVABLE		
4) - I / 1)	STOCKS Finished goods for resale TOTAL STOCKS ACCOUNTS RECEIVABLE From debtors Receivable within next year	541.593	567.682
4) - I / 1)	STOCKS Finished goods for resale TOTAL STOCKS ACCOUNTS RECEIVABLE From debtors Receivable within next year From subsidiaries companies Receivable within next year From affiliated companies	541.593 11.136.302 2.153.617	567.682 11.847.595 2.049.337
4) - 1 1) 2) 3)	STOCKS Finished goods for resale TOTAL STOCKS ACCOUNTS RECEIVABLE From debtors Receivable within next year From subsidiaries companies Receivable within next year From affiliated companies Receivable within next year	541.593 11.136.302	567.682 11.847.595
4) - - - - - - - - - - - - - - - - - - -	STOCKS Finished goods for resale TOTAL STOCKS ACCOUNTS RECEIVABLE From debtors Receivable within next year From subsidiaries companies Receivable within next year From affiliated companies Receivable within next year From parent companies	541.593 11.136.302 2.153.617 678.799	567.682 11.847.595 2.049.337 686.710
( 4) - (1) (1) (2) (3)	STOCKS Finished goods for resale TOTAL STOCKS ACCOUNTS RECEIVABLE From debtors Receivable within next year From subsidiaries companies Receivable within next year From affiliated companies Receivable within next year	541.593 11.136.302 2.153.617	567.682 11.847.595 2.049.337
4) - - - - - - - - - - - - - - - - - - -	STOCKS Finished goods for resale TOTAL STOCKS ACCOUNTS RECEIVABLE From debtors Receivable within next year From subsidiaries companies Receivable within next year From affiliated companies Receivable within next year From parent companies Receivable within next year	541.593 11.136.302 2.153.617 678.799	567.682 11.847.595 2.049.337 686.710
4) - - - - - - - - - - - - - - - - - - -	STOCKS Finished goods for resale TOTAL STOCKS ACCOUNTS RECEIVABLE From debtors Receivable within next year From subsidiaries companies Receivable within next year From affiliated companies Receivable within next year From parent companies Receivable within next year Taxes receivable Receivable within next year Taxes receivable	541.593 11.136.302 2.153.617 678.799 1.220 1.400.538	567.682 11.847.595 2.049.337 686.710 0 453.003
4) - 1 1) 2) 3) 4) 5 bis) 5-ter)	STOCKS Finished goods for resale TOTAL STOCKS ACCOUNTS RECEIVABLE From debtors Receivable within next year From subsidiaries companies Receivable within next year From affiliated companies Receivable within next year From parent companies Receivable within next year Taxes receivable Receivable within next year Taxes advance payment Receivable within next year	541.593 11.136.302 2.153.617 678.799 1.220	567.682 11.847.595 2.049.337 686.710 0
4) - 1 1) 2) 3) 4) 5 bis) 5-ter)	STOCKS Finished goods for resale TOTAL STOCKS ACCOUNTS RECEIVABLE From debtors Receivable within next year From subsidiaries companies Receivable within next year From affiliated companies Receivable within next year From parent companies Receivable within next year Taxes receivable Receivable within next year Taxes receivable	541.593 11.136.302 2.153.617 678.799 1.220 1.400.538	567.682 11.847.595 2.049.337 686.710 0 453.003
4) - 1 1) 2) 3) 4) 5 bis) 5-ter) 5-quater)	STOCKS Finished goods for resale TOTAL STOCKS ACCOUNTS RECEIVABLE From debtors Receivable within next year From subsidiaries companies Receivable within next year From affiliated companies Receivable within next year From parent companies Receivable within next year Taxes receivable Receivable within next year Taxes advance payment Receivable within next year From Others	541.593 11.136.302 2.153.617 678.799 1.220 1.400.538 263.660	567.682 11.847.595 2.049.337 686.710 0 453.003
4) - - - - - - - - - - - - - - - - - - -	STOCKS Finished goods for resale TOTAL STOCKS ACCOUNTS RECEIVABLE From debtors Receivable within next year From subsidiaries companies Receivable within next year From affiliated companies Receivable within next year From parent companies Receivable within next year Taxes receivable Receivable within next year Taxes receivable Receivable within next year Taxes advance payment Receivable within next year Taxes advance payment Receivable within next year Total ACCOUNTS RECEIVABLE	541.593 11.136.302 2.153.617 678.799 1.220 1.400.538 263.660 6.147.308 21.781.444	567.682 11.847.595 2.049.337 686.710 0 453.003 0 5.280.268 20.316.913
4) - - - - - - - - - - - - - - - - - - -	STOCKS Finished goods for resale TOTAL STOCKS ACCOUNTS RECEIVABLE From debtors Receivable within next year From subsidiaries companies Receivable within next year From affiliated companies Receivable within next year From parent companies Receivable within next year Taxes receivable Receivable within next year Taxes advance payment Receivable within next year Taxes advance payment Receivable within next year Total ACCOUNTS RECEIVABLE	541.593 11.136.302 2.153.617 678.799 1.220 1.400.538 263.660 6.147.308 21.781.444 4.398.436	567.682 11.847.595 2.049.337 686.710 0 453.003 0 5.280.268 20.316.913 1.000.000
4) 4) 1 1) 2) 3) 4) 5 bis) 5-ter) 5-quater) - 11 1 2 - - - - - - - - - - - - -	STOCKS Finished goods for resale TOTAL STOCKS ACCOUNTS RECEIVABLE From debtors Receivable within next year From subsidiaries companies Receivable within next year From affiliated companies Receivable within next year From parent companies Receivable within next year Taxes receivable Receivable within next year Taxes advance payment Receivable within next year Taxes advance payment Receivable within next year Total ACCOUNTS RECEIVABLE NOT FIXED ASSETS Other investments	541.593 11.136.302 2.153.617 678.799 1.220 1.400.538 263.660 6.147.308 21.781.444	567.682 11.847.595 2.049.337 686.710 0 453.003 0 5.280.268 20.316.913
4) - - - - - - - - - - - - - - - - - - -	STOCKS Finished goods for resale TOTAL STOCKS ACCOUNTS RECEIVABLE From debtors Receivable within next year From subsidiaries companies Receivable within next year From affiliated companies Receivable within next year From parent companies Receivable within next year Taxes receivable Receivable within next year Taxes receivable Receivable within next year Taxes advance payment Receivable within next year	541.593 11.136.302 2.153.617 678.799 1.220 1.400.538 263.660 6.147.308 21.781.444 4.398.436	567.682 11.847.595 2.049.337 686.710 0 453.003 0 5.280.268 20.316.913 1.000.000
4) 	STOCKS Finished goods for resale TOTAL STOCKS ACCOUNTS RECEIVABLE From debtors Receivable within next year From subsidiaries companies Receivable within next year From affiliated companies Receivable within next year From parent companies Receivable within next year Taxes receivable Receivable within next year Taxes advance payment Receivable within next year Taxes advance payment Receivable within next year Total ACCOUNTS RECEIVABLE NOT FIXED ASSETS Other investments	541.593 11.136.302 2.153.617 678.799 1.220 1.400.538 263.660 6.147.308 21.781.444 4.398.436	567.682 11.847.595 2.049.337 686.710 0 453.003 0 5.280.268 20.316.913 1.000.000
<ul> <li>4)</li> <li>4)</li> <li>1)</li> <li>2)</li> <li>3)</li> <li>4)</li> <li>5 bis)</li> <li>5-ter)</li> <li>5-ter)</li> <li>5-quater)</li> <li>5-quater)</li> <li>10</li> <li>11</li> <li>12</li> <li>12</li> <li>14</li> <li>15</li> <li>14</li> <li>14</li> <li>15</li> <li>14</li> <li>14</li> <li>15</li> <li>14</li> <li>14</li> <li>15</li> <li>14</li> <li>14</li></ul>	STOCKS Finished goods for resale TOTAL STOCKS ACCOUNTS RECEIVABLE From debtors Receivable within next year From subsidiaries companies Receivable within next year From affiliated companies Receivable within next year From parent companies Receivable within next year Taxes receivable Receivable within next year Taxes receivable Receivable within next year Taxes advance payment Receivable within next year Taxes advance payment Receivable within next year Taxes advance payment Receivable within next year Total ACCOUNTS RECEIVABLE NOT FIXED ASSETS Other investments TOTAL NOT FIXED ASSETS	541.593 11.136.302 2.153.617 678.799 1.220 1.220 1.400.538 263.660 6.147.308 21.781.444 4.398.436 4.398.436	567.682 11.847.595 2.049.337 686.710 0 453.003 0 5.280.268 20.316.913 1.000.000 1.000.000
I 4) (1) (1) (1) (2) (3) (4) (3) (5) bis) (5) -ter) (1) (5) -quater) (1) (1) (1) (1) (1) (1) (2) (1) (1) (1) (1) (1) (1) (1) (1	STOCKS Finished goods for resale TOTAL STOCKS ACCOUNTS RECEIVABLE From debtors Receivable within next year From subsidiaries companies Receivable within next year From affiliated companies Receivable within next year From parent companies Receivable within next year Taxes receivable Receivable within next year Taxes advance payment Receivable within next year Taxes advance payment Receivable within next year ToTAL ACCOUNTS RECEIVABLE NOT FIXED ASSETS Other investments TOTAL NOT FIXED ASSETS Other investments	541.593 11.136.302 2.153.617 678.799 1.220 1.400.538 263.660 6.147.308 263.660 6.147.308 21.781.444 4.398.436 4.398.436	567.682 11.847.595 2.049.337 686.710 0 453.003 0 5.280.268 20.316.913 1.000.000 1.000.000
<ul> <li>4)</li> <li>4)</li> <li>1)</li> <li>2)</li> <li>3)</li> <li>4)</li> <li>5 bis)</li> <li>5-ter)</li> <li>5-ter)</li> <li>5-ter)</li> <li>5-ter)</li> <li>10</li> <li>5-ter)</li> <li>11</li> <li>1</li> &lt;</ul>	STOCKS Finished goods for resale TOTAL STOCKS ACCOUNTS RECEIVABLE From debtors Receivable within next year From subsidiaries companies Receivable within next year From affiliated companies Receivable within next year From parent companies Receivable within next year Taxes receivable Receivable within next year Taxes receivable Receivable within next year Taxes advance payment Receivable within next year TotAL ACCOUNTS RECEIVABLE NOT FIXED ASSETS Other investments TOTAL NOT FIXED ASSETS Bank and postal deposits Cash and cash equivalents TOTAL LIQUID ASSETS CURRENT ASSETS C.	541.593 11.136.302 2.153.617 678.799 1.220 1.400.538 263.660 6.147.308 263.660 6.147.308 1.400 1.220 1.200 1	567.682 11.847.595 2.049.337 686.710 0 453.003 0 5.280.268 20.316.913 1.000.000 1.000.000 1.000.000 1.000.000 1.000.000
<ul> <li>4)</li> <li>4)</li> <li>1)</li> <li>2)</li> <li>3)</li> <li>4)</li> <li>5 bis)</li> <li>5-ter)</li> <li>5-ter)</li> <li>5-ter)</li> <li>5-ter)</li> <li>10</li> <li>5-ter)</li> <li>11</li> <li>1</li> &lt;</ul>	STOCKS Finished goods for resale TOTAL STOCKS ACCOUNTS RECEIVABLE From debtors Receivable within next year From subsidiaries companies Receivable within next year From affiliated companies Receivable within next year From parent companies Receivable within next year Taxes receivable Receivable within next year Taxes receivable Receivable within next year Taxes advance payment Receivable within next year TotAL ACCOUNTS RECEIVABLE NOT FIXED ASSETS Other investments TOTAL NOT FIXED ASSETS Bank and postal deposits Cash and cash equivalents TOTAL LIQUID ASSETS CURRENT ASSETS C.	541.593 11.136.302 2.153.617 678.799 1.220 1.400.538 263.660 6.147.308 263.660 6.147.308 1.409.436 1.220 1.20	567.682 11.847.595 2.049.337 686.710 0 453.003 0 453.003 0 5.280.268 20.316.913 1.000.000 1.000.000 1.000.000 1.000.000 1.000.000 1.000.000 1.000.000
<ul> <li>4)</li> <li>4)</li> <li>1)</li> <li>2)</li> <li>3)</li> <li>4)</li> <li>5 bis)</li> <li>5-ter)</li> <li>5-ter)</li> <li>5-ter)</li> <li>5-ter)</li> <li>10</li> <li>5-ter)</li> <li>11</li> <li>1</li> &lt;</ul>	STOCKS Finished goods for resale TOTAL STOCKS ACCOUNTS RECEIVABLE From debtors Receivable within next year From subsidiaries companies Receivable within next year From affiliated companies Receivable within next year From parent companies Receivable within next year Taxes receivable Receivable within next year Taxes receivable Receivable within next year Taxes advance payment Receivable within next year TotAL ACCOUNTS RECEIVABLE NOT FIXED ASSETS Other investments TOTAL NOT FIXED ASSETS Bank and postal deposits Cash and cash equivalents TOTAL LIQUID ASSETS CURRENT ASSETS C.	541.593 11.136.302 2.153.617 678.799 1.220 1.400.538 263.660 6.147.308 263.660 6.147.308 1.400 1.220 1.200 1	567.682 11.847.595 2.049.337 686.710 0 453.003 0 1.000.000 1.000.000 1.000.000 1.000.000 1.000.000 1.000.000 1.000.000 1.000.000

LIABILITIES	31/12/2023	31/12/2022
A. NET EQUITY		
I Share capital	2.000.000	2.000.000
III Re-evaluation reserves	4.866.433	4.866.433
IV Legal reserve	400.000	400.000
VII Free reserve	2.115.213	2.115.213
VIII Retained earnings carry forwards	27.083.660	20.530.621
IX Net profit of the year	7.613.246	6.553.039
X Negative Reserve for own shares	-6.760.000	-6.760.000
TOTAL NET EQUITY A.	37.318.552	29.705.306
B. PROVISION FOR LIABILITIES AND CHARGES		
1) Provision for pensions and similar obligations	70.443	55.677
2) Provision for deferred income taxes	47.710	81.166
3) Other provisions	6.056.926	6.056.926
TOTAL PROVISION FOR LIABILITIES AND CHARGES B.	6.175.079	6.193.769
C. TOTAL STAFF SEVERANCE FUND	338.949	451.736
D. ACCOUNTS PAYABLE		
4) Accounts payable to banks		
Receivable within next year	44.507.090	36.473.534
Not Receivable within next year	39.770.388	20.129.065
7) Accounts payable to third party lenders		
Receivable within next year	5.701.636	6.437.130
Not Receivable within next year	0	(
9) Accounts payable to suppliers		
Receivable within next year	3.509.253	6.591.595
Not Receivable within next year	7.804.801	7.977.664
10) Accounts payable to affiliated companies		
Receivable within next year	3.715.473	3.816.796
Not Receivable within next year	0	(
12) Taxes payable		
Receivable within next year	515.477	849.127
Not Receivable within next year	0	(
13) Social security		
Receivable within next year	349.009	333.803
Not Receivable within next year	0	(
14) Other accounts payable		
Receivable within next year	4.438.087	6.152.969
Not Receivable within next year	0	C
OTAL ACCOUNTS PAYABLE D.	110.311.214	88.761.683
E. TOTAL ACCRUALS AND DEFERRED INCOME		
1) Accrued liabilities	1.952.651	721.782
2) Defered Income	46.917	18.198
TOTAL ACCRUALS AND DEFERRED INCOME E.	1.999.568	739.980







\_\_\_\_

INCOME STATEMENT	31/12/2023	31/12/2022
A. REVENUES		
1) Turnover	81.431.676	92.009.183
2) Inventory change (finished and semi-finis.prod.)	-21.402	164.653
5) Other income	4.807.473	3.814.499
TOTAL REVENUES A.	86.217.747	95.988.335
B. COST OF SALES		
6) Raw materials and consumables	-57.683.780	-65.916.361
7) Rendering of services	-16.836.397	-17.700.558
8) Enjoyments of third parties property	-706.399	-656.564
9) Wages		
a) Salaries and wages	-8.109.253	-6.637.591
b) Social security	-2.277.443	-1.911.373
c) Staff severance fund	-503.173	-440.840
d) Provident fund	-20.194	-20.464
e) Other costs for employees	-26.552	-28.732
10) Depreciation and amortisation		
a) Amortisation on intangible assets	-83.703	-78.765
b) Amortisation on tangible assets	-593.992	-544.404
12) Risk reserve	0	-806.926
14) Other expenses	-1.182.731	-1.104.495
TOTAL COST OF SALES B.	-88.023.617	-95.847.073
DIFFERENCE BETWEEN REVENUES AND EXPENSES (A-B)	-1.805.870	141.262
C. FINANCIAL INCOME AND COSTS		
15) Income from share in:		
a) Subsidiaries companies	6.273.230	3.315.050

#### 65

1	NET PROFIT OF THE YEAR	7.613.246	6.553.039
c)	Other taxes	0	-925
b)	Deferred taxes	297.116	55.579
a)	Income taxes	552.774	-501.395
22)	Taxes:		
F	RESULT BEFORE TAXES (A-B+-C+-D+-E)	6.763.356	6.999.780
г	OTAL FINANCIAL INCOME AND COSTS C.	8.569.226	6.858.518
17 Bis)	Profit/Loss on exchange rate	-1.132.284	374.067
17)	Interest payable and similar costs	-4.051.739	-1.066.444
d)	Others	2.159.283	844.049
16)	Other financial income:		
b)	Affiliated companies	5.320.736	3.391.796

\_\_\_\_

Please find enclosed all additional financial information for Fratelli Cosulich S.p.A.













5.

# Responsible Business Model and Governance







#### **ADDITIONAL COMMENTS**

• Definition of governance rules for Cosulich family

Throughout its 165-year history, the business has always been managed by family members, and common rules have been passed down from generation to generation, ensuring that the Company's long-term success remains the guiding principle. All family members involved and working in the Group over the years have been guided by common values and rules, which have now been written on a shared document for the first time since Fratelli Cosulich's founding.

\* as reported in annual report 2022 and achieved in 2023

		WHAT WE HAVE FURTHER ACHIEVED IN FY 2023	ESG TARGETS FY 2024
→ Gr	SG Team roup Finance → lanager	<ul> <li>Corporate Code of Ethics aligned with key values</li> <li>Whistleblowing system</li> </ul>	• Sustainability policy implementation
→ Gr	SG Team roup Finance → lanager	<ul> <li>Definition of governance rules for Cosulich family</li> <li>Analisys of ESG performance of subsidiaries on e-portal</li> </ul>	<ul> <li>Appointment of two Independent Board Members</li> <li>Definition of a governance system for sustainability</li> </ul>
e Development of tallor- 🤿	nergy and → Manager	÷	• Training on cybersecurity

• Appointment of two Independent **Board Members** 

As a preview of our Plan, we anticipate that the Fratelli Cosulich Board of Directors will appoint two additional independent Board Members in H2 2024 to ensure external expertise on the Group's strategy to help sustain future developments. The two independent members are highly esteemed professionals with extensive operational and financial experience.





# Our sustainability Governance

The Group governance system is built on a variety of systems and bodies that can monitor the impacts, risks, and opportunities that arise from our businesses and operations.

Our structure has been designed to implement an effective sustainability system that combines top-down and bottom-up approaches, involving every colleague, department, and company in the Group. We want to create a shared governance system that will translate into widespread participation in sustainability for all people across bodies, departments, and companies. At all levels of our operations, we prioritize sustainability.

The Fratelli Cosulich Board of Directors is ultimately responsible for sustainability topics as well as the integration of sustainability into our overall corporate strategy: any updates to Group standards, materiality assessments, and targets must be approved by the Group Board.

Our Chief Financial Officer has been appointed by the Board of Directors to be responsible for sustainability, and the ESG Team reports directly to the CFO. This role ensures the integration of topics and impacts within an overall risk management approach: it ensures the best possible response to current and future regulatory reporting requirements, as well as proper responsiveness to financial stakeholders' information needs.

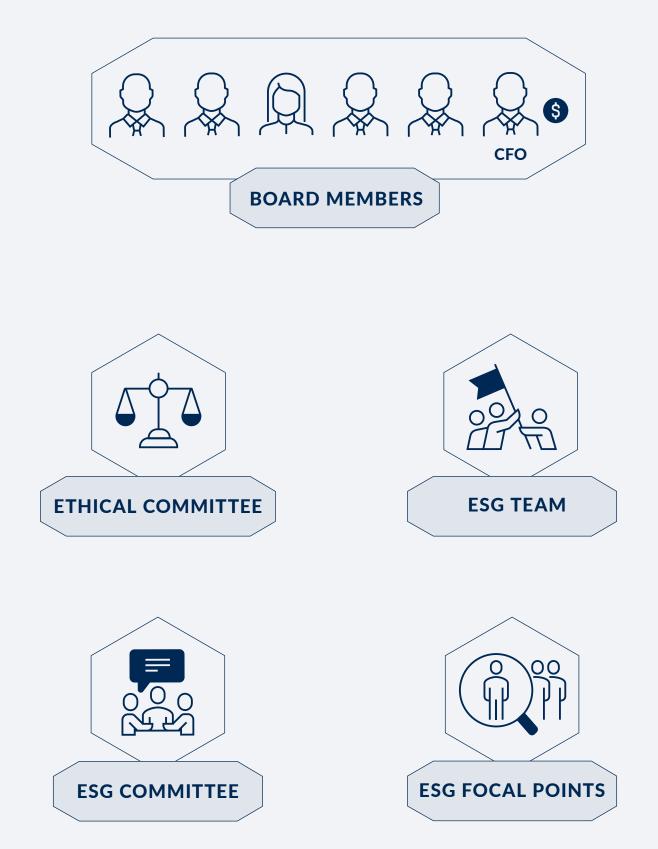
Given the long-standing experience of family members over the last six generations, our Board of Directors has well-proven experience across all Group business units; the ESG Corporate Director has a solid background in implementing sustainability in many different sectors; and at least two specific Board meetings are held each year to update the Board on the development of sustainability-related activities and to obtain approval for future ESG plans and developments.

Materiality analysis, its results, and the consequent impacts, risks, and opportunities are presented to the Board for further consideration and the development of a plan to best manage them. Furthermore, during Board meetings, critical issues are addressed and evaluated. These concerns are among the 32 potential and actual negative impacts identified through materiality analysis and related to material topics covered in the ESG Plan.

The ESG Team manages daily operations and acts as a facilitator to promote the incorporation of sustainability into our activities. The ESG Team is also in charge of monitoring developments, informing and developing action plans for the Board, and coordinating and managing data collection.

#### **ESG COMMITTEE**

We consider materiality analysis not just a base for reporting, but a management tool: we have established the ESG Committee, with a structure aligned with material topics. Colleagues chosen as components of the Committee are "owner" of one or more specific material topics to ensure a proper management and monitoring of the topic itself and of the related targets.





## The Committee is a body that provides both consultation and implementation of actions aimed at achieving the targets outlined in our ESG plan.

Committee meetings are held at least quarterly. Furthermore, the Board of Directors and the Committee closely monitor the progress we make toward our objectives.

The ESG Commitee components have been selected among different companies and department. Their diversified expertise will contribute in the understanding of required elements to achieve our targets:



Giulia Cosulich SG Corporate Director



Andrea Cabella Ship Manager



Francesco Becchi Group Financial Manager



**Emanuela Franchini** Head of New Fuels



Antonietta Di Buono Group Legal Counsel



Andrea Simonini Health and Safety Manager



**Glenda Badano** Group HR Manager



**Eugenio De Vena** Energy Manager



Lorenzo Battistella **ESG** Analyst

To ensure a growing awareness of sustainability within the Group, we have appointed over thirty ESG Focal Points in fourteen countries, who serve as points of contact for each Business Unit or single Company: they are critical in providing insights and inputs, implementing all sustainability-related initiatives, and assisting with data collection.

The Group is committed to providing all necessary professional updates and training to the ESG Team and members of the ESG Committee. Furthermore, individual sessions with the Focal Points, appointed among the companies of the Group, are held each year to update their sustainability skills and maintain a high level of awareness on relevant topics. This is strictly tied to our main objective of an increase accountability among all our members.

## **ETHICAL COMMITTEE**

the aim of:

- ethics;
- of Ethics:

Components of the Ethical Committee are:

- Group Legal Counsel
- Group HR Manager
- ESG Corporate Director
- One/two independent and external legal Advisors

Between 2023 and 2024 we have established an Ethical Committee, with

• checking application and respect of the Code of Ethics by means of analysis and evaluation of the internal control system;

• monitoring corporate processes having significant impacts on corporate

monitoring initiatives to raise awareness and understanding of the Code

• receiving and analysing reports of violations of the Code of Ethics.

Since the implementation of the Ethical Committee in December 2023, no reports were made in the platform.

In 2023, we launched a Corporate-wide e-Portal to assess ESG activities and performance across all of our subsidiaries. We've implemented SupplHI, a vendor management SaaS for industrial equipment and services. The platform enables all Group companies to receive a comprehensive ESG assessment/rating based on a methodology developed in collaboration with key sustainability stakeholders. The platform enables all companies to identify areas for improvement and provides Corporate functions with the opportunity to understand common priorities for implementing a strong ESG strategy.

In 2023, we also assisted affiliated companies, particularly those of the Trasteel Group of Companies, in implementing an ESG data collection process in order to be consistent in terms of reporting journeys across the entire perimeter.

As a starting point, we have focused our efforts and attention on understanding our impact on the environment and society as a whole.

We will constantly update an effective materiality analysis (refer to paragraph 5.2), leveraging Group interactions and synergies and engaging all Business Units and departments. This process served as the foundation for the development of an ESG Plan, in which we defined our targets and KPIs as a result of collaboration and alignment among the Board of Directors, the ESG Committee, and the ESG Team.

Negative impacts, both actual and potential, are analyzed and addressed in order to be avoided or minimized. We modified and updated the ESG plan based on the results of the materiality analysis.

The integral version of our ESG plan is available here after. We focus our attention and our actions on those topics we identified as material.























## **OUR REPORTING JOURNEY**

We disclosed our first sustainability information in the Fratelli Cosulich Annual Report 2022.

2023 is the second year in which we publish the document integrated with sustainability data, following the steps of the ESG journey as we defined it from the beginning to be fully prepared and compliant when CSRD will come into force.

The reporting journey we defined last year is available below.

This is the first edition published in accordance with GRI, a significant milestone to approach the European Sustainability Reporting Standards (ESRS), especially in consideration of the high level of interoperability achieved between the ESRS and the GRI Standards. In addition, we have conducted the materiality analysis taking into consideration the ESRS topic list and its link with our ESG Plan in order to take a further step towards the application of the CSRD.

ANNUAL REPORT EVOLUTIONS	<b>FY 2022</b> $\longrightarrow$ Annual Report GRI referenced on the subsidiaries' perimeter.	<b>FY 2023</b> $\longrightarrow$ Annual Report GRI in accordance.	FY 2024 $\longrightarrow$ Annual Report GRI in accordance	<b>FY 2025</b> Annual Report fully respondent to CSRD with third party assurance.
ESG ACTIVITIES	<ul> <li>Creation of ESG internal awareness training sessions for all ESG Focal Points.</li> <li>Identification of reporting perimeter and progress.</li> <li>Collection of basic ESG data.</li> <li>Implementation of an online tool to support the assessment of ESG performances.</li> </ul>	<ul> <li>Materiality analysis and subsequent definition of an ESG plan.</li> <li>Creation of an ESG Committee to support the implementation of the ESG Plan.</li> <li>Support and advice for affiliated Companies on creating an ESG Reporting Roadmap.</li> </ul>	<ul> <li>Double materiality analysis to further define financial impacts on (and of) all material topics.</li> <li>Stakeholder engagement activities to further inform Materiality Analysis and to assess the relevance of different topics for our stakeholders.</li> </ul>	<ul> <li>Adoption of ESRS standards</li> <li>Monitoring ESG targets and actions</li> </ul>
ESG MAIN OUTCOME	ESG internal awareness.	ESG first comprehensive info for stakeholders.	ESG Management of targets.	Annual Report with ESG data assurance.
		✓		

In FY 2023 we accomplished all activities and targets we defined and we overcame the main outcomes set for the year. In fact, we succeeded in being audited since this version of the Annual Report, two years ahead of what we planned initially.





#### MATERIALITY ANALYSIS

Materiality analysis has been performed starting from impact materiality, following GRI's guidelines and as the first step for the identification of those risks and opportunities necessary for the preparation of financial materiality.

### 1. Identification of impacts

The identified impacts are the final result of a process that took into consideration the Company's distinctive features and different distinguished sources in regard to the many fields in which our Group operates. In fact, in the first phase we gather all the topics and impacts under assessment, considering our peculiarities and we considered GRI Oil and Gas sector standard, sustainability matters covered in topical ESRS, MSCI materiality map, SASB standards, SASB Materiality Finder, benchmarking with organizations, and other sectors specific guidelines with the aim of understanding sustainability macro-trends and identify potentially material themes.

## 2. Evaluation of impacts

The second phase has been the evaluation through a dedicated tool that follows the criteria described in GRI 3: Material Topics 2021.

In particular, the significance of negative impacts is assessed based on their severity and, if potential, likelihood. In the same way, the significance of positive impacts is determined by the scale and scope and, if potential, likelihood. probability, scale, scope, and remediability are evaluated through a four-step scale and subsequently weighed, obtaining a final score. If this score overcomes the set threshold the impact is deemed as material. The evaluation takes into account not only the internal business operations, but the entire value chain, including upstream and downstream activities.

## 3. Stakeholder engagement: validation of impacts

In the third phase, we shared the impacts' identification and evaluation with different departments and bodies (including Board of Directors, ESG Committee and Finance Department). We have involved those internal stakeholders that, in carrying out their business activities, have a closer relationship with key external stakeholders, consequently holding a comprehensive view of actual and potential impacts within the context in which Fratelli Cosulich Group operates. Feedback and further evaluations gathered in the third phase are integrated in the final results published in this report.

AREA	ТОРІС	IMPACT (EXAMPLES)	CHARACTER OF THE IMPACT	ТҮРЕ
Decarbonisation	Decarbonisation in Ship Builiding and Management	Construction of barges to foster new fuels adoption	Positive	Actual
	Scope 1 and 2 GHG Emissions & Energy efficiency initiatives	Emissions coming from our vehicles	Negative	Actual
	Supply chain collaboration and Scope 3 reporting	Emissions coming from bunker sold	Negative	Actual
Employees development	Talent Attraction & Retention	Turnover increase	Negative	Potential
	People Development	Deployment of training programme	Positive	Potential
	Health and Safety	Accidents in our operations	Negative	Potential
Employees responsibility	Diversity, Equity & Inclusion	Introduction of policies to promote inclusion and equity	Positive	Potential
	Supply Chain Management	Suppliers evaluation	Positive	Potential
Sustainable Supply Chain	Ethical Business & Trasparent Communication to stakeholder	Correct conduct and respect of Our Code of Ethics	Positive	Actual
Responsible business model and governance	Responsible Governance	Creation of sustainable economic value	Positive	Actual
E-Governance	E-Governance	Cyber attack	Negative	Potential

We have identified the categories of stakeholders that are relevant in our value chains. Every category is significant for all the Business Units in which we operate, but some of them have peculiarities represented in the description th Value Chain of the single Business Units (Cap. 2).

- Shareholders
- Governance Bodies
- People
- Customers

- Suppliers
- Financial Institutions
- Authorities
- Communities

## 4. Impacts in the ESG PLAN

In the fourth and final phase, once the material impacts were defined, they were grouped into broader thematic topics embedded in our ESG Plan, which in turn are linked to ESRS topics. To cover the entire spectrum of particular cases we have articulated topics into three categories (business and governance, social and environmental) divided in three levels (area, sub-area, ESG topic).







## Our 5 key values and our Corporate Code of Ethics

In 2020, our Board of Directors was engaged in a 360° assessment process involving over 100 managers and colleagues. During this assessment, team members and peers were consulted for feedback on leadership performance. This "leading by example" process provided insights into behaviors, challenges, and skills, which Board members chose to convey to their teams. As a result, five fundamental values were identified:

## Behavior Role Model, Customer Focus, Teamwork, Learning Mindset, Accountability

These values are seen as timeless foundations, transmitted across generations and pivotal to their future direction. Tangible and measurable behaviors are their natural application.

In 2022, a communication campaign was launched to internally promote and share our values, ensuring that they are thoroughly understood and embraced by all colleagues.

Each Board member published a video per value in the "in.cosulich" internal communication platform: the highest Governance body is fully committed to being an ambassador of our key values. As they have always distinguished us since our foundation and still do in our present, we expect that our five key values will also guide our future work

In 2023 we have continued this process, making some further steps forward in a path towards an all-embracing and ever more sustainable Corporate culture.

In fact, starting from our five key values we published our first Corporate Code of Ethics that represents a set of guidelines that will frame the way we do business, interact with each other, and contribute to the world around us.

Fratelli Cosulich Group is committed to conducting its business in an ethical, responsible, and sustainable manner. In order to ensure a robust governance of the Group's key values, the Corporate Code of Ethics sets forth the principles and standards that guide our conduct, decision-making, and relationships with all stakeholders, including shareholders, governance bodies, employees, customers, suppliers, financial institutions, authorities, consultants and the communities in which we operate. This Code of Ethics is not merely a document; it is a living embodiment of our dedication to all these stakeholders.

In defining our Code of Ethics, we have assumed these guiding principles:

- Alignment with UN and EU International Convention on all relevant topics such as Human and Labour Rights, Bribery and Corruption;
- Compliance with all applicable laws and regulations in every jurisdiction in which Companies of the Group operate;
- Promotion, towards all our stakeholders, of actions to contribute to the achievement of UN Development Goals;
- The OECD Guidelines for Multinational Enterprises;
- Achievement where possible of all relevant certifications (ISO and others) to promote an internal culture of continuous improvement.

As mentioned in paragraph "Our sustainability governance", we have established an Ethical Committee that oversees the application and respect of the Code of Ethics and analyzes potential reports of its violation. In this regard, we have established a confidential reporting mechanism (to be accessed also anonymously) to ensure that employees and stakeholders can report any violations or concerns without fear of reprisal. This mechanism allows us to address issues promptly and appropriately.

In 2024 we will adopt a Corporate-wide Learning Management Platform in order to have easy access to a set of contents that will ensure a coherent training and communication for all our colleagues around the globe. One of the priorities will be developing a program based on our new Code of Ethics in order to ensure that all employees have the knowledge to understand what it means to apply our key values to our behaviors.

In 2024 we have developed a Corporate-wide sustainability policy to define sustainability guidelines and guiding principles that steer the Group's activities as well as enhancing and promoting an holistic approach to sustainability in business strategy and operations. The policy will be shared amongst all subsidiaries Companies and will be the foundation for the development of Corporate-wide policies and procedures.




**CODE OF ETHICS** 



**SUSTAINABILITY** POLICY













6.

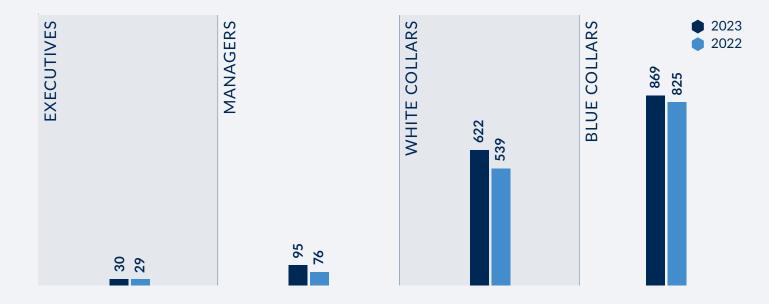
## Our main asset: People



Even though Fratelli Cosulich Group has a long-lasting tradition of more than 167 years, we have experienced a significant expansion in recent years. This led to the necessity and the will to combine our roots and peculiarities, that steered us through three centuries, with a modern structure that allows us to grow and thrive in a global competitive environment. To succeed in this path it is essential the contribution of the most valuable resource of the Group: our people.

The increasing trend that has distinguished our Group in the last years continued even in 2023, with an higher number of companies included in the analyzed perimeter<sup>[1]</sup>, that has contributed to a growth in the overall number of our personnel.

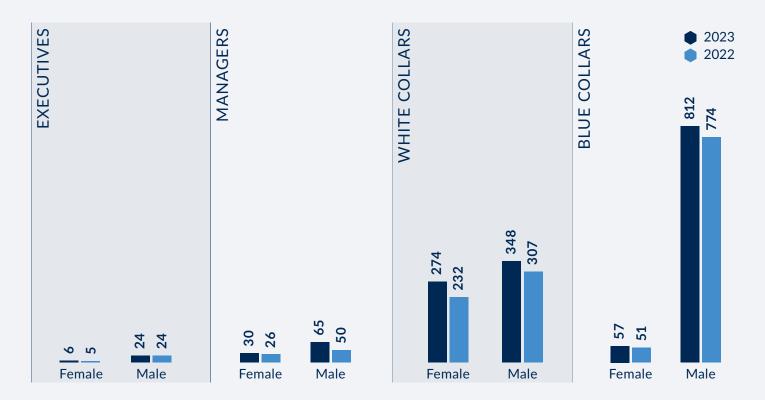
In fact, during this year we experienced a rise of more than 10% in the final number of our people. However this increase has not been caused only by our acquisitions, but, even under the assumption that the perimeters of 2022 and 2023 are the same, we registered an increase of 7,8%.



This generalized trend has been registered in all the job categories (blue collars, white collars, managers, and executives).

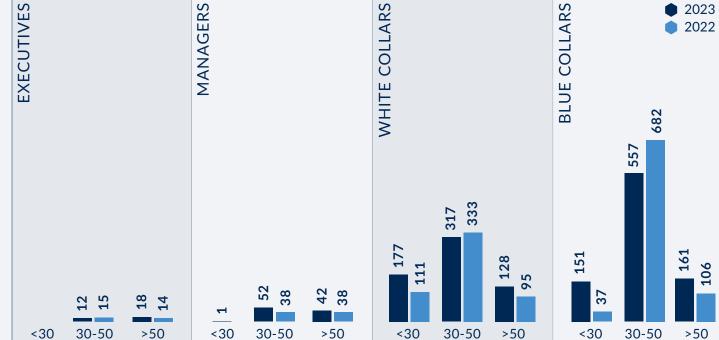
#### **GENDER AND RANGE COMPOSITION**

In 2023 the percentage of women in the Group has slightly increased, passing from 21,4% in 2022 to 22,7% in 2023, while the number of women has increased from 314 to 367 with a generalized rise in every job category.



As in 2022 percentages are relatively stable year on year in every analyzed category. It is worth noticing that women in executives and managers' positions have increased but there is still a gap to be filled to achieve equality in the position.

The table below shows the evolution of age ranges weights.



We strongly believe that stabilizing employees' contracts is a key aspect in their working life and wellbeing and for this reason in 2023 94,4% of our personnel has a permanent contract, in line with the figures we registered in 2022.

The large majority of our employees have a full-time job (97,7%), while only the 2,3% has a part-time contract.

In 2023 we experienced a rate of new employee hires of 29,3% (versus 38,1% in 2022) and a turnover rate of 20,5% (versus 16,0% in 2022). The figures regarding turnover are significantly impacted by the peculiar kind of job and contract of the vessel's personnel.



	ESG SUB-AREA	ESG TOPIC	ESG TARGETS FY 2023 *	ESG COMMITTEE OWNER	WHAT WE HAVE FURTHER ACHIEVED IN FY 2023	ESG TARGETS FY 2024
ESG Plan		<ul> <li>→ Talent Attraction</li> <li>&amp; Retention</li> </ul>	<ul> <li>Job posting intercompany</li> <li>Career portal embedded in FC Website and access to HR functions abroad</li> <li>Launch of Youth Committee</li> <li>Kick-off exit interviews to collect feedbacks</li> </ul>	→ HR Manager	Empowering Minds - development of an academy for attracting and retaining young talents	<ul> <li>Development and kick-off of the Empowering Minds</li> <li>Youth Commitee: Development of Topic- based Working Groups</li> <li>Training program for managers to enhance attraction and retention of talents</li> </ul>
ESG	Employees Development	→ People Development	<ul> <li>Pilot annual appraisal and evaluation program based on key values and their connected behaviors</li> <li>Evaluation tool assessment to be carried out in some pilot Companies within the Group</li> <li>Internal workshops to define behaviours linked to key values for Executives, Managers and all employees</li> </ul>	→ HR Manager		<ul> <li>Deployment of employee evaluation tool</li> <li>Comprehensive training program and adoption of e-learning platform</li> <li>Training on Compliance and Code of Ethics</li> <li>Training for managers on feedback and setting goals</li> <li>Training on soft skills, languages and for specific job roles</li> </ul>
esg area Social Responsibility		→ Health and Safety	ISO 22000 in Fratelli Cosulich Comércio e Serviços	→ Health and Safety Manager	<ul> <li>Full assessment of Italian Subsidiaries Companies to ensure compliance with all H&amp;S best practises</li> <li>Implementation of an H&amp;S Management tool to best monitor activities within the italian perimeter</li> <li>Shipmanagement certifications ISO45001</li> </ul>	<ul> <li>Training for Directors and Middle Managers on specific HS Responsibility</li> <li>Implementation of improvement actions subsequent to 2023 assessment</li> </ul>
	Employees Responsibility	→ Welfare	<ul> <li>Agreement with an online training provider to support employees' physical and mental wellbeing</li> <li>In Brasil extension of Health insurance to employees' family members</li> </ul>	→ ESG Team HR Manager		<ul> <li>Data collection and monitoring on utilisation of welfare insurance</li> <li>Mapping of Welfare needs amongst employees</li> <li>Extension of insurance coverage for Italian employees</li> </ul>
		<ul> <li>→ Diversity, Equity</li> <li>&amp; Inclusion</li> </ul>	Additional data collection to understand the current status of diversity KPIs;	→ ESG Team HR Manager	>)	Analysis of data collected on parental leave; incidents of discrimination and corrective actions taken; Diversity of governance bodies and employees; Ratio of basic salary and remuneration
	Sustainable	<ul> <li>→ Supply Chain</li> <li>→ Management</li> </ul>	Pilot Suppliers evaluation based on ESG Criteria	→ ESG Team ESG Focal Points		Mapping Marine Energy suppliers to define a pilot program to assess sustainability performance
	Supply Chain	→ Customer Satisfaction	No target for 2023	→ ESG Team ESG Focal Points	→	No target for 2024
	Social Responsibility	> Community Support	First identification of the impacts of our activities on communities	→ ESG Team ESG Focal Points		> 2023 target still ongoing
		→ Human Rights Protection	No target for 2023	→ ESG Team ESG Focal Points		No target for 2024
	* as reported in annual r	eport 2022 and achieved in 2	2023			





## "Real change, enduring change, happens one step at a time."

Ruth Bader Ginsburg (former Associate Justice of the Supreme Court of the United States)

In our HR journey within the Group we embrace this ethos, understanding that meaningful progress is achieved through incremental steps. We prioritise continuous improvement, nurturing a culture where every small action contributes to lasting transformation and growth.

Selecting talent and fostering a culture of development are vital for our organizational success, being a family business, which operates as a Group of companies. Beyond filling positions, talent acquisition involves identifying individuals who are aligned with our values and show potential for growth. We have embedded our career portal within the website to ensure we have proper employer exposure and all candidates are screened with a common process. However, the journey doesn't end with recruitment; it extends to talent development. Creating a culture of development means encouraging continuous learning and investing in comprehensive training programs for employees at all levels. This lays the foundation for skill enhancement and ensures that learning and growth become integral to the identity of our Group.

We celebrate our strengths: a culture steeped in respect, a bedrock of

trust among colleagues, and a commitment to fostering open dialogue and collaboration. These pillars form the foundation upon which we build our workplace environment. However, as with any endeavor, there are areas ripe for improvement. We have collected structured feedback within the context of exit interviews for Italian subsidiaries.

sitive change:

- clearer communication of targets;
- more robust evaluation mechanisms;
- structured training and development programs;
- enhanced integration among departments.

During 2023 we have started to address these aspects, not only to shore up our weaknesses but also fortify our organisational structure, enabling smoother operations and greater employee satisfaction.

We have developed a pilot annual appraisal and evaluation program based on key values and their connected behaviors and we have started with 55 evaluations based on this approach, adding to those already in place in several companies of the Group that in 2023 covered 52% of our personnel<sup>[2]</sup>. Beginning with the imperative to share specific targets, we emphasize the need for clarity and alignment at all levels of the organization. Direct managers play a pivotal role in this endeavor, serving as conduits for information flow and guardians of performance expectations. By equipping them

We've identified key areas where targeted interventions can catalyse po-

with the tools and resources necessary to articulate and communicate targets effectively, we lay the groundwork for enhanced productivity and goal attainment. Indeed we have developed a specific training program for our managers that will enhance attraction and retention of talents.

Concurrently, we recognize the importance of regular and constructive evaluation in nurturing employee growth and development. Through consistent feedback mechanisms and performance assessments, managers can identify strengths, address weaknesses, and provide guidance tailored to individual needs.

Investing in structured training and development programs further underscores our commitment to employee empowerment for year.

In 2023 we have provided an average of 23 (17 female, 25 male) hours of training per employee.

Below are the details for gender and job category.

- Average training hours per female 17
- Average training hours per male 25
- Average training hours per blue collar 34
- Average training hours per white collar 12
- Average training hours per manager 12
- Average training hours per executive 7












By allocating budgets and resources, we ensure that learning opportunities are accessible to all, fostering a culture of continuous improvement and skill enhancement.

In 2024 we plan to adopt at Corporate level an e-learning platform in order to enhance training sessions specifically on compliance matters such as GDPR, cybersecurity but also to promote our recently published Corporate Code of Ethics to support our colleagues understand the real impacts on our behaviours and everyday life.

In order to **build a training catalogue**, focused on cross functional soft skills and language learning, we will provide colleagues with a set of "training shorts" to evaluate the quality of contents of the training provided. On of the projects promoted to develop integration among departments and companies is the Youth Committee that emerges as a pivotal initiative within the Group, strategically positioned to drive transformative change and cultivate a culture of innovation and collaboration. By bridging the gap between the emerging generation and the Board, it serves as a conduit for fresh perspectives and novel ideas, injecting vitality into the organization's strategic endeavor.

Through its focus on transversal projects, the Committee not only enhances intra-group synergies but also fosters a dynamic environment conducive to personal and professional growth. With its diverse and international composition, the Committee harnesses the collective wisdom of talents from various regions, fostering a culture of inclusivity and cross-cultural exchange. Moreover, its thematic areas of focus, ranging from business innovation to employee well-being, underscore its holistic approach to driving sustainable growth and development. In essence, the Youth Committee stands as a beacon of progress, symbolizing the Group's commitment to nurturing the next generation of leaders and fostering a legacy of excellence. During 2023 the first project developed by the Youth Committee was approved by our Board of Directors: Empowering Minds - an internal Academy focused on attracting and retaining young talents.





The safety of our people is a top priority in every field of our operations and in every Country where we are present. Also, due to the heterogeneous nature of our Group, managing risks has different meanings, involves distinct aspects and is delegated to single companies that must minimize, prevent and oversee the different risks they face.

We strictly act in accordance with local laws and regulations and we strive to minimize risks for people, encouraging the engagement and participation of workers. Figures testify our commitment to promote safety: in fact, both in 2022 and 2023, we did not experience neither any fatalities nor high-consequence work-related injuries or illnesses cases, and our rate of recordable work-related injuries was 2,19 in 2022 and 2,36 in 2023.

Paying attention to health and safety is fundamental not only for our staff but for our overall operations. For example, we conducted several audits to verify that the shipyard appointed to build our LNG tanker vessels had adopted adequate safety measures.

For the same reason, we participated in the Global Centre for Maritime Decarbonisation project to investigate the safety of using ammonia as a marine fuel. Investing in health and safety training is crucial to preserve the well-being of our people. Besides the mandatory training provided to every colleague, a particular focus is put on our crews, involved in the riskiest operations.

#### Fratelli Cosulich Bunkers (S) Pte Ltd **BUSINESS UNIT: MARINE ENERGY**

Fratelli Cosulich Singapore has an induction program for newly hired shore-based employees that foresees: training on the Company Policy, introduction to HSEQ Management System; customer's requirements and Safety & Health practices and Regulations. Shore-based personnel are also responsible for monitoring the practical implementation and continuous improvement of HSSE.

A monthly Shipboard Safety Committee meeting is held to analyze performances, discuss relevant events, and implement potential improvements.

Fratelli Cosulich Singapore has adopted a formal risk management system to evaluate and avert all possible hazards and threats and is committed to improving the H&S training of the entire staff ashore and onboard. In this regard, through prevention, the aim is to reach zero oil spills and zero accidents. These two objectives were achieved in both 2022 and 2023.

Fratelli Cosulich Shipmanagement S.r.l. **BUSINESS UNIT: SHIPOWNING** 

Our newly established Fratelli Cosulich Shipmanagement has a department dedicated to HSEQ and succeeded in getting ISO 45001 besides other certifications such as ISO 9001, 14001, and 29001. In fact, FCSM provides a

wide range of services within a strict regulatory framework and has structured its organization to ensure compliance with the ISM Code.

The satisfaction and protection of all the subjects involved in its operations is of primary importance for the company and for this purpose is mentioned in the HSEQ policies of the Integrated Management System document.

The HSEQ department coordinates the procedures required by various maritime stakeholders, ensuring strict adherence to risk-based thinking, moving beyond the traditional corrective action approach and focuses on identifying, assessing, and mitigating risks proactively in any activities undertaken by each member of the Company.

This approach aims to produce the set objective: a mature safety culture rather than the mere repetitive application of procedures.

HSEQ's target is to provide safe work in a safe technical environment ensuring tools (KPI, procedure and training, both ashore and on-board) for continuous improvement. In light of the above, the Company and its HSEQ department will ensure the achievement of personnel and customers safety and satisfaction with a commitment to pursue zero accidents in every activity, while never forgetting the well-being, including the mental wellbeing, of its employees.



80

Fratelli Cosulich Comércio e Serviços and Morgan 4Ship **BUSINESS UNIT: CATERING AND PROVISIONING - WAREHOUSING** AND DEPOT

Fratelli Cosulich Comércio e Serviços provides specific H&S training to prevent work-related injuries and diseases.

Since 2021 our Brazilian subsidiary has been preparing and implementing an annual operational development plan to provide its employees with training opportunities. This results from an employee engagement process made through an internal satisfaction survey carried out in 2020. Given the satisfactory result, the operational development plan was successfully integrated into the already existing training procedure. In Brazil, there is also a dedicated and responsible staff for Health & Safety. KPIs are defined to obtain information for an agile decision-making process and to monitor the performance on safety, environment and health.

In Morgan 4Ship and Fratelli Cosulich Comércio e Serviços, given the specific catering business, we fully comply with food safety regulations to ensure the highest level of attention to customers' expectations. Morgan 4Ship S.r.l. holds ISO UNI 45001:2018 certification for occupational health and safety.

In 2023 Fratelli Cosulich Comércio e Serviços has obtained ISO 22000 certification. ISO's food safety management standards help organizations identify and control food safety hazards in synergy with other ISO management standards, such as ISO 9001. On top of this, a traceability and recall procedure for food products has been implemented, allowing the Company to identify and manage potentially unsafe products.

All the companies where Health and Safety risks are higher have specific procedures. In every of these procedures the importance of workers participation and consultation is emphasized even beyond legal requirements.

55% of our employees, in particular those who have to face the most risky

ment system.

Furthermore, in 2023 we appointed a Corporate Health and Safety Manager for the Italian perimeter to oversee and have a full picture of all activities related to this topic. In 2024 we set the objective of specific training sessions for managers to update their knowledge in this fundamental field.

#### WELFARE AND WELLBEING

Since 2021, we have established health insurance in Italy to support our employees' medical needs.

In 2022 the insurance policy covered 249 people in our Group. From 2024 we have broadened the services provided, including also the possibility to have a check-up. A similar health insurance has been provided to our people in Brazil since our operations in the country began: in this reporting year we have extended its coverage to our employees and their families.

In 2023, we have sign a Company-wide agreement with an online training provider focused on fitness and well-being classes. In the first eight months from the adoption we have registered a constant increase in the usage and the total number of users has overcome the amount of 400.

operations above mentioned, are covered by a health and safety manage-







7.

# Our environmental commitment



\* as reported in annual report 2022 and achieved in 2023

	ESG COMMITTEE OWNER	WHAT WE HAVE FURTHER ACHIEVED IN FY 2023	ESG TARGETS FY 2024
management t control ESG impacts for levers to be ed/managed	→ Ship Managers →	<ul> <li>Fratelli Cosulich Shipmanagement established with overall control on activities such as manning, techincal management</li> <li>First order of a methanol dual-fueled bunker tanker</li> <li>Shipmanagement Integrated Management System (IMS) certification in (ISO 9001, ISO 14001, ISO 29001, and ISO 45001)</li> </ul>	<ul> <li>KPIs, targets and timeline to improve environmental performance of Singapore Barges</li> <li>Definition with RINA of criteria for assessment of environmental performance for ships given in charter</li> <li>Both LNG bunker tankers in full operation</li> <li>Additional order of a methanol dual-fueled bunker tanker</li> </ul>
Fuels to accelerate in the transition to Biofules	<ul> <li>→ Head of New</li> <li>→ Fuels</li> </ul>	<ul> <li>ISCC Certification for our subsidaries in Italy, Hong Kong and Singapore</li> <li>First biofuel delivery (Hapag Lloyd)</li> <li>Physical Supplies of biofuels in "hubs" (Genoa, Hong kong)</li> <li>MoU with Chinese yard for an Ammonia Bunker tanker</li> <li>RINA Approval-in-Principle (AiP) for the design of ammonia bunker tanker</li> <li>Partecipation in GCMD Ammonia bunkering pilot safety study</li> </ul>	→ ISCC certification extended to other Bunker office worldwide (Monaco, USA, Unipessoal, and Middle East)
gy Manager to ficiency initiatives perimeter fully supplied ces	<ul> <li>→ Energy and</li> <li>→ IT Manager</li> </ul>	<ul> <li>Energy efficieny initiatives on our facilities</li> <li>Energy data collection process improvements with AI technology</li> </ul>	<ul> <li>Assessment of foreign susbidiaries to evaluate switch to renewable electricity for the full perimeter</li> <li>Further efficiency improvements initiatives in some offices/warehouses in Italy</li> <li>Fratelli Cosulich Singapore ISO 14001</li> <li>First introduction of electric vehicles in the company's fleet to substitute old ones</li> </ul>
oming from bunker	→ ESG Team → ESG Focal Points	First scope 3 calculation (Categories 1,3,8,11 in 2023)	<ul> <li>Scope 3 calculation extension to further categories</li> <li>Improvement in reporting of scope 3 emissions from freight forwarding activities</li> <li>Adoption of HVO for part of Lorma's truck fleet</li> <li>ETS allowances management for customers</li> </ul>
	<ul> <li>→ ESG Team</li> <li>→ ESG Focal Points</li> </ul>	Waste data collection	Action plan to improve waste disposal in all subsidiaries premises (including training on new policies, supply of waste sorting bins, water dispensers etc)
	ESG Team → Ship Managers → ESG Focal Points	Disclosure of Sox, NOx and PM emissions	Reduction of air pollutants produced within or supply chain thanks to the adoption of HVO for part of the truck fleet and functioning of LNG barges





83

## Our commitment in decarbonising shipping

Nowadays decarbonisation and environmental transition are key elements to define business strategy as they deeply affect economic activities and their influence will grow over time on all value chains. Fratelli Cosulich strives to play an important role and have a positive impact in the fields where we operate with the goal of protecting the environment, and exploiting business opportunities to contribute to these global objectives and to grow as a Group.

In this backdrop, new regulations, especially those coming from the EU and IMO (International Maritime Organisation), are at the same time challenges and opportunities for business development. As an example, in 2024 we will start our activity in the European Union Emissions Trading System (ETS) market for shipping and we will assist our customers selling allowances, hedging emission exposures, and holding customer allowances.

Our strategy towards a more sustainable and greener world is based on several different pillars.

#### OUR ENGAGEMENT WITH SHIPPING ASSOCIATIONS

We believe that being involved in sector organizations is fundamental to exert a positive influence and a real impact in the entire value chain. For this reason we reaffirm our role and commitment in several shipping associations<sup>[3]</sup>: our Group is currently involved in numerous organizations leading the way in various environmental matters.

### **IBIA**

**International Bunker Industry Association** IBIA is actively engaged in consultations and negotiations with policy makers. In 2005 the association achieved a consultative status in the IMO with consequent right to attend meetings, representing the industry's points of view and interests and providing its expertise. IBIA is particularly active in the field of alternative fuels and plays an important role in the energy transition. Our commitment in the association is testified by our CEO Timothy Cosulich who held the office of IBIA Chairman from 2022 to 2024.

## **SSA**

#### **Singapore Shipping Association**

Within SSA our Group is present in the Marine Fuels Committee and in the Alternative Marine Fuels Sub-Committee, with the aim of studying the use and feasibility of different types of alternative marine fuels, evaluating and making recommendations on the use of different types of alternative marine fuels available, promoting awareness and understanding among the maritime and related industries on the development and research within the area of alternative marine fuel.

In addition, we are part of the Italian Committee for Decarbonisation (launched by RINA) and the focus group on Fuel EU Maritime & ETS is overseen by Andrea Cosulich, our Honorary President.





#### **TRANSITION TOWARDS NEW FUELS**

Our commitment to fuel progress in the shipping industry is testified by the path we undertook with regard to alternative fuels: contributing to decarbonization is a paramount objective of our Group.

In 2023, we appointed a Head of New Fuels with the aim of enhancing our position in the energy transition. Our objective is to spread innovative, sustainable, and economically viable energy solutions that can drive our Society into a cleaner and more efficient future.


Our sustainability approach is constructed upon pillars such as our sense of responsibility, compliance with environmental regulations, and the urgent need to decrease greenhouse gas emissions. Additionally, we foster the sector to adopt alternative fuels like biofuels, LNG (Liquefied Natural Gas), methanol, and ammonia.

It is likely that the path toward decarbonisation will not see just one fuel or solution, but a mix of them. Each of these fuels, with their own characteristics and challenges will play a role into this process.


## **Bio Fuels**

During 2023 we achieved the International Sustainability and Carbon Certification (ISCC) in several branches, with the objective, in 2024, to further increase the number in other locations.













In February 2023, Fratelli Cosulich completed the first Biofuel supply on a container vessel in Genoa, becoming the first supplier in Italy and one of the first in Europe to deliver Bio VLSFO from biorefinery ISCC certified. Our Marine Energy business unit is now able to deliver biofuels at different global locations.

Biofuels are derived from renewable sources, such as crops, algae and organic waste and represent a promising solution to reduce GHG emissions. Biofuels have the capability to act as direct replacements for traditional marine fuels, easing the transition for vessels towards a more sustainable option. This allows vessel owners and charterers to respect regulations, protect the environment and, for those in the scope of EU ETS, lower the quantity of EU Allowances to be surrendered with the consequent economic saving.

## Liquefied Natural Gas (LNG)

Despite being categorized as a fossil fuel, LNG presents several benefits compared to conventional marine fuels. Specifically, it virtually eliminates Sulphur oxides (SOx) and particulate matter (PM) emissions, and it can reduce Nitrogen oxides (NOx) by up to 80%. Simultaneously, it holds the potential to lower greenhouse gas (GHG) emissions by up to 23%<sup>[4]</sup>.

LNG also has the potential to address regulatory standards and improve competitiveness, especially in relation to EEDI ratings and the Carbon Intensity Indicator, with potential reductions of up to 20%<sup>[5]</sup>.

For these reasons, in the last years LNG has emerged as a key element in the decarbonization process, gaining increasing relevance and leading to a significant growth in LNG bunker infrastructure.

We therefore decided to do our part and invest in the transition: in the last three years we have been building two LNG bunker tanker vessels, named Alice and Paolina Cosulich.

These vessels were both christened in 2023 and delivered between the last guarter of 2023 and the first of 2024 and will be in 2024 at their full operational capacity and chartered.

The sister ships, each with a capacity of 5,300 DWT and the capability to

transport 8,200 m3 of LNG and 500 m3 of MGO, are equipped with Wartsila's Dual Fuel technology, widely utilized in various marine propulsion and power generation systems. Incorporating an LNG subcooling plant that employs highly efficient 'boil off' treatment techniques, these ships reduce environmental impacts and cargo losses. Furthermore, they feature azimuth-type propulsion and maneuvering systems, complete with a double bow thruster, ensuring outstanding maneuverability within port areas.

To ensure the best possible management of our bunkering operations, we have established Fratelli Cosulich Ship Management, equipped with several ISO certifications: 9001, 29001, 45001, and 14001 to indicate our attention towards every management topic, such as Health and Safety and environmental issues.

### Ammonia

Even though obstacles persist, ongoing researches and developments are showing that ammonia has a significant potential as a zero-carbon fuel if produced through renewable energy sources (green ammonia) or low carbon fuel if carbon capture and storage (CCS) technologies are used to capture and store the CO2 emissions produced during the production process (blue ammonia). With the growth of ammonia-fueled vessel order and the consequent need of related bunkering facilities, in the last years we escalated our commitment in this particular fuel.

In 2021 our Group signed a Joint Development Project (JDP) Agreement with RINA and SeaTech Solutions aimed to develop the design for an ammonia bunker tanker.

In September 2022, we signed a Memorandum of Understanding (MOU) for the construction of an ammonia bunker tanker with Nantong CIMC Sinopacific Offshore & Engineering, the same shipyard wherewith we cooperate in the realization of the two LNG Bunker Tanker Vessels. This

barge will be based on RINA Approval-in-Principle (AiP) for the design of a 21,000 cubic meters ammonia bunker tanker to be jointly developed by SeaTech Solutions and Fratelli Cosulich Bunkers Singapore. In addition, we participated in the Global Centre for Maritime Decarboni-

## Methanol

Major shipping companies have begun investing in methanol powered ships due to the relevant environmental benefits it can lead to. Methanol is crucial to aid in meeting the IMO's 2030 carbon emission reduction goal and offers a feasible route to achieving carbon-neutral operations. In addition, Methanol has a positive impact also in terms of pollution, allowing relevant decreases of PM, NOx and SOx.

In our effort to tackle climate change and support transition in shipping, at the end of 2023 we ordered our first methanol dual-fuelled chemical bunker tanker. The vessel, named Marta Cosulich, was built by Zhejiang Shenzhou Sunshine Heavy Industry Co. Ltd yard in China and has been delivered in May 2024.

The 7,990 DWT vessel is an IMO Type II chemical bunkering tanker, with a capacity of over 8,000 cubic meters, and with coating suitable for both biofuel up to B100 and methanol carriage. It is equipped with two main engines supplied by Yanmar, which can burn both diesel and biodiesel up to B100.

For 2025 the delivery is set for the second methanol bunker tanker vessel that will operate in Singapore. This is also an IMO Type II chemical bunkering tanker with a capacity of over 8,000 cubic meters. It has electric propulsion and it is equipped with three dual-fuelled generator sets supplied by MAN Energy Solutions, able to burn both diesel (or biodiesel) and methanol.


In July 2024, the Group placed another order for two 7,999 DWT IMO2 chemical bunkering tankers at Taizhou Maple Leaf Shipbuilding Co., Ltd., with options to build two more units later on. The first of these methanol-ready vessels will be delivered in the first half of 2026.



















## Our GHG emissions and mitigation initiatives

In the second reporting year where we integrated sustainability information, we appointed an Energy Manager to support energy efficiency initiatives. We have also further improved our data collection processes to have a clear picture of our direct GHG emissions (scope 1 and scope 2) and we have identified a (non-exhaustive) list of several goals that a complete GHG disclosure can help to achieve, in particular:

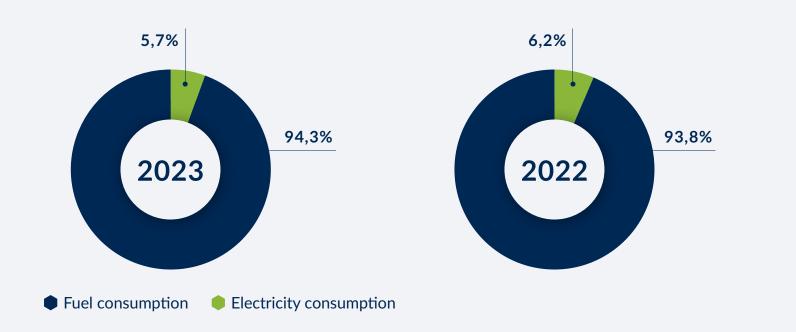
- having an overall GHG emissions' framework;
- preparing a solid base for the implementation of the Decarbonisation plan;
- identifying areas of potential emissions' reduction;
- compliance with CSRD and other reporting frameworks;
- providing innovative information services to customers;
- managing risks related to GHG emissions;
- participating in GHG markets (e.g. ETS).

For these reasons, starting from this reporting year we started to collect and calculate not only Scope 1 and 2, but defined a pilot program to calculate Scope 3 emissions.

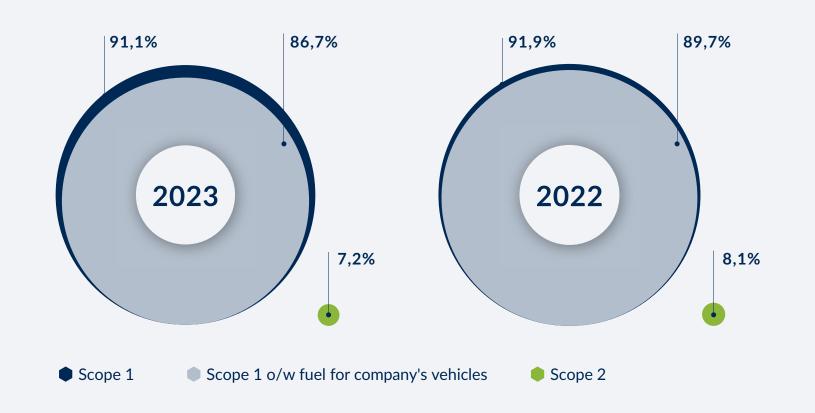
In 2023 the total Energy Consumption within the Group has slightly increased due to a higher level of activity and larger perimeter included in the analysis<sup>[6]</sup>.

Despite this, the energy intensity ratio slightly decreased in 2023 compared to 2022, going from 69.6 to 68.6.

The composition of our overall energy consumption and emissions has not significantly changed between 2023 and 2022.



In fact the largest part of consumption and emissions is always made up of fuel used by the company, and in particular, considering the specific nature of its operations in trucking transportation services (Lorma Logistics).




In order to tackle the main source of energy consumption and GHG emissions, thanks to an agreement made with Eni at the beginning of 2024, 30% of the company's industrial vehicles will be fueled with Hydrotreated Vegetable Oil (HVO) biofuel.

HVO represents the first diesel entirely derived from renewable raw materials, specifically waste biomass that, instead of being disposed of, is used to produce biofuels, reducing environmental impact and promoting a model that ensures ever more complete sustainability.


This fuel reduces CO2 emissions "from well to wheel" by an amount between 60% and 90%, allows a lower fuel and urea consumption and a significant reduction in vehicle maintenance costs. Moreover, during 2023 Lorma has renewed significantly its fleet, guaranteeing more efficiency, a reduced consumption and consequent diminished emissions. To reduce our carbon footprint, the Company has adopted advanced fleet management technology, enabling precise vehicle tracking, monitoring of travel distances, fuel consumption, and expenses, along with generating customized reports. In this regard, we have set a target for reducing deviation kilometers, optimizing travels and allowing a reduction in costs and emissions. In this regard, kg of CO2e per kilometer has decreased from 0,73 in 2022 to 0,70 in 2023 <sup>[7]</sup>.

To increase environmental performances of our assets, we defined a set of general environmental goals for our bunker tanker barges operating in Singapore regarding different topics (such as waste reduction, resource conservation and usage, and fuel consumption).














86

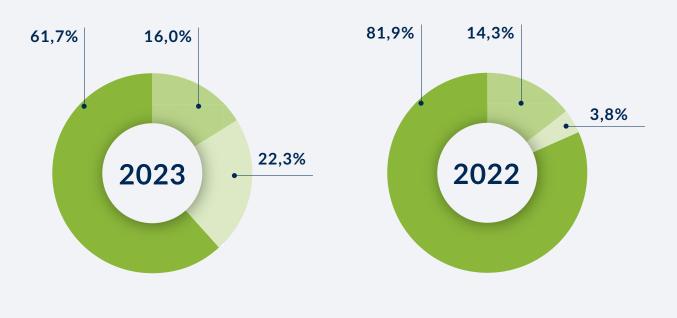


We have implemented the relamping in our office in Trieste (25% of the consumption saved on the same period of the former year) and collocation and the installation of the heat pump in Link Industries warehouse in Spinetta Marengo (56 GJ and 6 tonnes of CO2e saved in the last three months of 2023, using market based criteria). The potential energy savings calculated over a year should be around 15%.

In addition, during this reporting year we made the transition to a single electricity provider for Italian subsidiaries that supplies us with certified electricity from renewable sources (190 tonnes of CO2e saved using market based criteria)<sup>[8]</sup>.

In 2023, through photovoltaic systems present in our headquarter in Genoa, in our Brazilian subsidiary's building in Macaé, in Morgan 4Ship warehouse in Navacchio (Pisa, Italy), and in Lorma Logistic facility, we self-produced 19% of our total electricity requirement.

2023 was the first year in which the Lorma and Morgan 4Ship plants were operational for all 12 months, having been fully activated during 2022. This resulted in a savings of 587 tons of CO2 compared to the previous year using market based criteria <sup>[9]</sup>.



Electricity purchased from national grid from renewable energy sources Electricity self-produced

Electricity purchased from national grid from NOT renewable energy sources

For 2024 we set several additional goals:

- Assessment of foreign subsidiaries to evaluate switch to renewable electricity for the full perimeter;
- Further efficiency improvements initiatives in some offices/warehouses in Italy. In particular: we will deliver relamping in Ravenna and Naples and we will implement several measures in Genoa (expansion of solar power system and transition to a more efficient HVAC system).
- Fratelli Cosulich Singapore ISO 14001;
- First introduction of electric vehicles in the company's fleet to substitute old ones.

From this version of the Annual Report we report Scope 3, with particular reference to the following categories <sup>[10]</sup>:

#### • Category 1 - Purchased goods and services.

This category includes the up-stream GHG emissions related to bunker acquired and, subsequently, sold. In this first inventory, we are focusing our efforts on this kind of goods that constitutes by far the largest part of the emissions produced by the Group in this category.

#### • Category 3 - Fuel and energy related activities.

In this category we disclose: upstream emissions of purchased fuels, upstream emissions of purchased electricity and transmission and distribution (T&D) losses.

#### • Category 11 - Use of sold products.

In this category we report emissions from combustion of bunker fuel sold to our customers.

#### • Category 13 - Downstream leased assets.

The category encompasses our chartered vessels <sup>[11]</sup>.

Our estimation amounts to 12.504.713 tCO2eq for 2023 and 11.099.225 tCO2eq for 2022.




















8.

## ESG Appendix



## 2 General disclosure [15]

#### 2-7 Employees

COUNTRY	EMPLOY	YEES 2023	COUNTRY	EMPLOYI	EES 2022	COUNTRY	TYPE OF CONTRAC	EMPLOYEES 2023	COUNTRY	TYPE OF CONTRACT	EMPLOYEES 2022
Brazil	729		Brazil	652		France	Permanent	15	France	Permanent	14
Italy	466		Italy	433		Hong Kong	Permanent	13	Hong kong	Permanent	11
Singapore	132		Singapore	142		USA	Permanent	11	USA	Permanent	9
Turkey	105		Turkey	99		Portugal	Permanent	5	Portugal	Permanent	5
Malta	57		Malta	36		Greece	Permanent	3	Greece	Permanent	3
Monaco	41		Monaco	27		UAE	Permanent	3	Malta	Permanent	2
China	19		China	19		Malta	Permanent	2	Portugal	Permanent	2
UK	17		UK	15		Malta	Temporary	55	Malta	Temporary	34
France	15		France	15		Italy	Temporary	32	Italy	Temporary	25
Hong Kong	13		Hong Kong	11		Monaco	Temporary	3	Portugal	Temporary	1
USA	11		USA	9		-			France	Temporary	1
Portugal	5		Portugal	6					Turkey	Temporary	1
Greece	3		Greece	3		-					
UAE	3		UAE	2		GENDER	TYPE OF	CONTRACT	EMPLOYEES 2023	EMPLOYE	ES 2022
						Female	Permane	nt	349	296	
GENDER	FMPI O	YEES 2023	GENDER	EMPLOYI	FFS 2022	Female	Tempora	у	18	18	
						Male	Permane	nt	1177	1111	
Female	367		Female	314		Male	Tempora	ïУ	72	44	
Male	1249		Male	1155		_					
Total	1616		Total	1469		TYPE OF CONTRACT	T TOTAL 2	023		TOTAL 20	22
								020			
COUNTRY	TYPE OF CONTRAC	T EMPLOYEES 2023	COUNTRY	TYPE OF CONTRACT	EMPLOYEES 2022	Permanent	1526		Permanent	1407	
Brazil	Permanent	729	Brazil	Permanent	652	Temporary	90		Temporary	62	
Italy	Permanent	434	Italy	Permanent	408	_					

COUNTRY	EMPLOY	'EES 2023	COUNTRY	EMPLOYE	ES 2022	COUNTRY	TYPE OF CONTRAC	EMPLOYEES 2023	COUNTRY	TYPE OF CONTRACT	EMPLOYEES 2022
Brazil	729		Brazil	652		France	Permanent	15	France	Permanent	14
Italy	466		Italy	433		Hong Kong	Permanent	13	Hong kong	Permanent	11
Singapore	132		Singapore	142		USA	Permanent	11	USA	Permanent	9
Turkey	105		Turkey	99		Portugal	Permanent	5	Portugal	Permanent	5
Malta	57		Malta	36		Greece	Permanent	3	Greece	Permanent	3
Monaco	41		Monaco	27		UAE	Permanent	3	Malta	Permanent	2
China	19		China	19		Malta	Permanent	2	Portugal	Permanent	2
UK	17		UK	15		Malta	Temporary	55	Malta	Temporary	34
France	15		France	15		Italy	Temporary	32	Italy	Temporary	25
Hong Kong	13		Hong Kong	11		Monaco	Temporary	3	Portugal	Temporary	1
USA	11		USA	9					France	Temporary	1
Portugal	5		Portugal	6					Turkey	Temporary	1
Greece	3		Greece	3		_					
UAE	3		UAE	2		GENDER	TYPE OF	CONTRACT	EMPLOYEES 2023	EMPLOYE	ES 2022
						Female	Permane	nt	349	296	
GENDER	FMPI OV	'EES 2023	GENDER	EMPLOYE	FS 2022	Female	Tempora	.À	18	18	
						Male	Permane	nt	1177	1111	
Female	367		Female	314		Male	Tempora	ïУ	72	44	
Male	1249		Male	1155		_					
Total	1616		Total	1469		TYPE OF CONTRACT	T TOTAL 2	023		TOTAL 20	22
								020			
COUNTRY	TYPE OF CONTRACT	T EMPLOYEES 2023	COUNTRY	TYPE OF CONTRACT	EMPLOYEES 2022	Permanent	1526		Permanent	1407	
Brazil	Permanent	729	Brazil	Permanent	652	Temporary	90		Temporary	62	
Italy	Permanent	434	Italy	Permanent	408	_					

COUNTRY	TYPE OF CONTRACT	EMPLOYEES 2023	COUNTRY	TYPE OF CONTRACT	EMPLOYEES 2022
Brazil	Permanent	729	Brazil	Permanent	652
Italy	Permanent	434	Italy	Permanent	408
Singapore	Permanent	132	Singapore	Permanent	142
Turkey	Permanent	105	Turkey	Permanent	98
Monaco	Permanent	38	Monaco	Permanent	27
China	Permanent	19	China	Permanent	19
UK	Permanent	17	UK	Permanent	15



\_\_\_\_\_

COUNTRY	FULL-TIME/PART-TIME	EMPLOYEES 2023	EMPLOYEES 2022
Brazil	Full-Time	729	652
Italy	Full-Time	433	405
Singapore	Full-Time	132	142
Turkey	Full-Time	105	99
Malta	Full-Time	57	36
Monaco	Full-Time	37	25
China	Full-Time	19	19
France	Full-Time	15	15
UK	Full-Time	17	15
Hong Kong	Full-Time	13	11
USA	Full-Time	11	9
Portugal	Full-Time	5	6
Greece	Full-Time	3	3
UAE	Full-Time	3	2
Italy	Part-Time	33	28
Monaco	Part-Time	4	2
GENDER	FULL-TIME/PART-TIME	EMPLOYEES 2023	EMPLOYEES 2022
Female	Full-Time	336	289
Female	Part-Time	31	25
Male	Full-Time	1243	1150
Male	Part-Time	6	5

FULL-TIME/PART-TIME	TOTAL 2023	FULL-TIME/PART-TIME	<b>TOTAL 2022</b>
Full-Time	1579	Full-Time	1439
Part-Time	37	Part-Time	30

c. All data refer to the end of the reporting year and are in headcount.

#### 2-8 Workers who are not employees

2-9 Governance structure and composition

Workers who are not employees as required by GRI 2-8 are not present in Group perimeter.

a.	See Our Governance paragraph
b.	See Our Governance paragraph
c. l.	With the only exception of Andrea Cosulich, all the other Board members are executives;
II.	In 2023 independent board members were not present.
.	Tenure duration is three years. Current Board tenure expired in June 2024. The new board composition will remain in place until the approval of the 2026 financial statement.
IV.	See Our Governance paragraph
V.	See Our Governance paragraph
VI.	Not present
VII.	See Our Governance paragraph
VIII.	Not present

#### 2-21 Annual total compensation ratio

a. 34 b. c. are not present due to the fact that we started to collect these kind of data starting from 2023

#### 2-18 Evaluation of the performance of the highest governance body

#### 2-19 Remuneration policies

#### 2-20 Process to determine remuneration

Requirements included in GRI 2-18, 2-19, 2-20 are not present in the Group at the moment.

#### 2-30 Collective bargaining agreements

a. 95%

b. for employees not covered by collective bargaining agreements, condition established in accordance with local laws and regulations. Working conditions and terms of employment of these employees are not influenced or determined based on other collective bargaining agreements.

## 201 Economic Performance

The economic performance is the only topic that we did not include in the ESG Plan, since that it is embedded in the economic activity itself of the Group, described in the management report.

#### **201-1 Direct economic value generated and distributed**

	2023	2022
a.		
i.	1.899.951.890	2.214.186.315
ii.	1.582.813.358	1.852.326.482
	198.824.025	243.150.754
	3.641.311	3.367.281
	46.323.229	36.785.516
	8.728.714	7.187.287
	1.477.294	1.510.241
	525.656	438.875
	844.935	668.187
	13.970.698	8.597.949
		9.586.129
	1.857.149.220	2.163.618.701
iii.	42.802.670	50.567.614

#### 201-2 Financial implications and other risks and opportunities due to climate change

Opportunities arisen from decarbonisation process are related to new fuels and described in paragraph 5.1 "Our commitment in decarbonising shipping", risks will be deeply analyzed in preparation of financial materiality. From a first level of analysis the Group should not be exposed in a significant way to physical risks, but potential risks could result from regulatory scenario such as a potential reduction of the Group economic activities in shipping as well as increasing costs for transition of our truck fleet.

#### 201-3 Defined benefit plan obligations and other retirement plans

The Group partecipate in pension plans when established by collective bargaining agreements.

#### 201-4 Financial assistance received from government

Not present in the reporting year.





## 205 Anti-corruption

#### 205-2 Communication and training about anti-corruption policies and procedures

No Board members received training on anti-corruption topics in 2023.

Below the total number and percentage of employees that have received training on anti-corruption in 2023, broken down by employee category and region.

	EMPLOYEE CATEGORY	TOTAL	PERCENTAGE
	Total	188	11,6%
	Blue Collars	109	12,5%
Italy	White Collars	73	11,7%
	Managers	5	5,3%
	Executives	1	3,3%

#### 205-3 Confirmed incidents of corruption and actions taken

There were no confirmed incidents of corruption recorded in 2023 and 2022.

## 302 Energy

#### 302-1 Energy consumption within the organization

**302-1**a

		GJ 2023	GJ 2022
Fuel consumption	Diesel (for company's vehicles (owned or in long-term leasing))	99.936,6	88.022,9
Fuel consumption	LNG (Liquified Natural Gas)	3.955,8	9.332,9
Fuel consumption	Gasoline (for company's vehicles (owned or in long-term leasing))	3.555,6	2.276,5
Fuel consumption	Bunker Gas oil	1.928,5	0,0
Fuel consumption	Natural Gas	1.534,8	1.875,7
Fuel consumption	Diesel (for heating or productive process)	0,0	779,9
Fuel consumption	LPG (Liquefied Petroleum Gas)	0,0	6,3
Total		110.911,3	102.294,1
302-1 b	Not present	302-1 b	Not present
302-1 c i.	Electricity consumption	6.520,1	6.865,4
302-1 d i.	Electricity	35,9	0
302-1 e	Total energy consumption	117.395,5	109.159,5

#### 302-3 Energy intensity

302-3 a 2023	68,6	2022	69,6
b			total number of employees
С	All kinds of ener	gy are inclu	ded in the calculation
d	Just the energy	consumptio	n within the organization is encompassed

## 305 Emissions

#### **305-1 Direct (Scope 1) GHG emissions**

	2023	2022
a)	7913 tCO2	7113 tCO2
b)	CO2 , CH4 , N2O	CO2 , CH4 , N2O
c)	Not present	Not present
d)	Not present	Not present

#### 305-2 Energy indirect (Scope 2) GHG emissions

	2023	2022
a)	456 tCO2eq Location Based;	480 tCO2eq Location Based
b)	626 tCO2eq Market Based	629 tCO2eq Market based
c)	Not available	Not available
d)	Not available	Not available

#### **305-2 Other indirect (Scope 3) GHG emissions**

	2023	2022
a) Total tCO2eq	12.504.713	11.099.225
b)	CO2 , CH4 , N2O	CO2, CH4, N2O
c)	Not present	Not present

#### 305-4 GHG emissions intensity

2023	5,3	2022	5,3
b	As denominator	we use the	total number of employees
с	We consider Sco	pe 1 and Sc	cope 2 for the calculation
d	CO2 , CH4 , N20	C	

#### 305-7 Nitrogen oxides (NOx), sulfur oxides (SOx), and other significant air emissions

		2023	2022	
ai	NOx	28,32 t	28,21 t	
a ii	Sox	0,03 t	0,03 t	
a iii a iv	POP			
a iv	VOC	1,42 t	1,46 t	
a v	HAP			
a vi	PM	2,71 t	2,70 t	







## 306 Waste

#### **306-1 Waste generation and significant waste-related impacts**

We deemed as material just the waste produced by our subsidiaries with operations that imply a relevant waste stream (Link Industries, Morgan 4Ship, and Fratelli Cosulich Comercio e Servicos).

The first is active in Trade and Manufacturing, while the other two companies operate in catering and provisioning. The compositon of the waste varies accordingly and none of these subsidiaries has a proper productive process. For Link Industries the main source of waste is, in fact, made up of packaging of various types of materials (paper and cardboard, plastic, wood, iron, and mixed materials) and damaged products. For the two companies of Catering Business Unit the waste resulting from the activity can include paper, plastic and cardboard, expired, damaged, altered, or contaminated food by physical, chemical, or biological agents.

#### **306-2 Management of significant wasterelated impacts**

a) Every analyzed company utilizes a specific policy to manage its waste stream. This policies aim to prevent waste generation and to encourage circularity measures. For example Link Industries strives to reuse packaging materials as well as Fratelli Cosulich Comercio e Servicos applies in the following order of priority in managing its waste: Reduce, Reuse, Recycle.

b) We act in full compliance with national laws in selecting third parties to manage waste.

c) Data are collected locally by every subsidiary and then gathered centrally by the ESG Team.

#### 306-3 Waste generated; 306-4 Waste diverted from disposal; 306-5 Waste directed to disposal

2022			
WASTE COMPOSITION	WASTE GENERATED	WASTE DIVERTED FROM DISPOSAL	WASTE DIRECTED TO DISPOSAL
Iron and steel	2	2	0
Cardboard, Paper and Plastic	41	21	20
Mixed packaging	31	0	31
Various non-recyclable waste	8,3	0	8,3
Animal and vegetable waste	18,7	5,2	13,5
Total	101	28,2	72,8

#### 2023

2022

WASTE COMPOSITION	WASTE GENERATED	WASTE DIVERTED FROM DISPOSAL	WASTE DIRECTED TO DISPOSAL
Iron and steel	0,8	0,8	0
Cardboard, Paper and Plastic	37	15	22
Mixed packaging	13	0	13
Animal and vegetable waste	25,6	5,6	20
Total	76,4	21,4	55

#### 2022 - WASTE DIVERTED FROM DISPOSAL BY RECOVERY OPERATION

HAZARDOUS WASTE	ONSITE	OFFSITE	TOTAL
Preparation for reuse	0	0	0
Recycling	0	0	0
Other recovery operations	0	0	0
Total	0	0	0
NON-HAZARDOUS WASTE	ONSITE	OFFSITE	TOTAL
NON-HAZARDOUS WASTE Preparation for reuse	<b>ONSITE</b> 0	OFFSITE 2	TOTAL 2
Preparation for reuse	0	2	2

#### 2023 - WASTE DIVERTED FROM DISPOSAL BY RECOVERY OPERATION

	HAZARDOUS WASTE	ONSITE	OFFSITE	TOTAL
	Preparation for reuse	0	0	0
,	Recycling	0	0	0
	Other recovery operations	0	0	0
5	Total	0	0	0
', 1	NON-HAZARDOUS WASTE	ONSITE	OFFSITE	TOTAL
, d	NON-HAZARDOUS WASTE Preparation for reuse	<b>ONSITE</b> 0	<b>OFFSITE</b> 0,8	<b>TOTAL</b> 0,8
, d ,				
, d ,	Preparation for reuse	0	0,8	0,8
,, d ,	Preparation for reuse Recycling	0 0	0,8 20,6	0,8 20,6

#### 2022 - WASTE DIRECTED TO DISPOSAL BY DISPOSAL OPERATION

HAZARDOUS WASTE	ONSITE	OFFSITE	TOTAL
Incineration (without energy recovery)	0	0	0
Incineration (with energy recovery)	0	0	0
Landfilling	0	0	0
Other disposal operations	0	0	0
Total	0	0	
NON-HAZARDOUS WASTE	ONSITE	OFFSITE	TOTAL
NON-HAZARDOUS WASTE Incineration (without energy recovery)	<b>ONSITE</b> 0	OFFSITE 0	<b>TOTAL</b> 0
Incineration (without energy recovery)	0	0	
Incineration (without energy recovery) Incineration (with energy recovery)	0 0	0 0	0 0
Incineration (without energy recovery) Incineration (with energy recovery) Landfilling	0 0 0	0 0 72,8	0 0 72,8

#### 2023 - WASTE DIRECTED TO DISPOSAL BY DISPOSAL OPERATION

HAZARDOUS WASTE	ONSITE	OFFSITE	TOTAL
Incineration (without energy recovery)	0	0	0
Incineration (with energy recovery)	0	0	0
Landfilling	0	0	0
Other disposal operations	0	0	0
Total	0	0	
NON-HAZARDOUS WASTE	ONSITE	OFFSITE	TOTAL
NON-HAZARDOUS WASTE	ONSITE 0	<b>OFFSITE</b> 0	<b>TOTAL</b> 0
Incineration (without energy recovery)	0	0	0
Incineration (without energy recovery) Incineration (with energy recovery)	0 0	0 0	0 0



-

## 308 Supplier Environmental Assessment

308-1 NEW SUPPLIERS THAT WERE SCREENED USING **ENVIRONMENTAL CRITERIA** 

308-2 NEGATIVE ENVIRONMENTAL IMPACTS IN THE SUPPLY CHAIN AND ACTIONS TAKEN

In 2023 we have introduced a first pilot evalution integrated in our KYC forms within Marine Energy Business Units. This appraisal includes ESG questions and it is not only related to the Environmental dimension to assess the performance of our counterparts. For this reporting year, no information are available.

## 401 Employment

#### 401-1 New employee hires and employee turnover

COUNTRY	NEW HIRES 2023	RATE 2023	NEW HIRES 2022	RATE 2022
Brazil	230	31,6%	283	43,4%
Italy	82	17,6%	115	26,6%
Malta	68	119,3%	35	97,2%
Singapore	29	22,0%	72	27,3%
Turkey	24	22,9%	27	27,3%
France	11	73,3%	7	46,7%
Monaco	10	24,4%	5	18,5%
UK	9	52,9%	10	66,7%
USA	5	41,7%	-	-
China	3	15,8%	1	5,3%
Hong kong	1	7,7%	1	9,1%
UAE	1	33,3%	1	150%
Portugal	-	-	2	33,3%
Total	473	29,3%	559	38,1%
GENDER	NEW HIRES 2023	RATE 2023	NEW HIRES 2022	RATE 2022
Female	111	30,2%	115	36,6%
Male	362	29,0%	444	38,4%
AGE RANGE	NEW HIRES 2023	RATE 2023	NEW HIRES 2022	RATE 2022
<30	202	61,4%	100	67,6%
>=30 and <50	222	23,6%	409	38,3%
>=50	49	14,0%	50	19,8%

401-1 New employee hire	es and employee turnover			
COUNTRY	<b>TERMINATION 2023</b>	<b>RATE 2023</b>	<b>TERMINATION 2022</b>	RATE 2022
Brazil	153	21,0%	132	20,2%
Italy	56	12,0%	68	15,7%
Malta	47	82,5%	-	-
Singapore	37	28,0%	14	9,9%
Turkey	12	11,4%	6	6,1%
France	14	93,3%	1	6,7%
UK	7	41,2%	4	26,7%
Monaco	3	7,3%	4	14,8%
Portugal	2	40,0%	-	-
Hong kong	-	-	1	9,1%
UAE	-	-	2	100,0%
Total	331	20,5%	235	16,0%
GENDER	<b>TERMINATION 2023</b>	RATE 2023	<b>TERMINATION 2022</b>	RATE 2022
Female	56	15,2%	70	22,3%
Male	275	22,0%	165	14,3%
AGE RANGE	<b>TERMINATION 2023</b>	RATE 2023	<b>TERMINATION 2022</b>	RATE 2022
<30	113	34,3%	71	48,0%
>=30 and <50	189	20,1%	138	12,9%
>=50	29	8,3%	26	10,3%

#### 401-2 Benefits provided to full-time employees that are not provided to temporary or part-time employees Not present

#### 401-3 Parental leave


a.	ENTITLED TO PARENTAL LEAVE 2022	
	MALE	FEMALE
	1158	324
b.	TOTAL NUMBER OF EMPLOYEES THAT TOOK PARENTAL LEAVE	
	MALE	FEMALE
	14	17
c.d.e.	Not available since that data collection	about this indicator has started in 2023

## 403 Occupational Health and Safety

#### 403- 4 Worker participation, consultation, and communication on occupational health and safety

Although in Italy Health & Safety activies are coordinated by a central function, every company has the duty to oversee and reduce risks and to manage the process. Within this backdrop, every company of the Group manages the process locally in compliance with laws and regulations that foresee partecipation of workers. In Singapore, for example, where operations make the topic sensibile, meetings are held on monthly basis.







#### 403-8 Workers covered by an occupational health and safety management system

	TOTAL NUMBER	PERCENTAGE
a i.	888	55,0%
ii.	27	1,7%
iii.	27	1,7%

#### 403-9 Work-related injuries

	2023	2022
ai	0	0
a ii	0	0
a iii	7; 2,36;	6; 2,19;
a iv	superficial cuts and consequences of car accidents	superficial cuts and crushings
a v	2.964.176	2.741.600
b.	not present	not present
с.	Health and Safety paragraph	
d.	Health and Safety paragraph	
e.	1.000.000	1.000.000
f.	there are no workers exclusions	
d.	methodology	

#### 403-10 Work-related ill health

a. No work related ill health are registered neither in 2023 nor 2022;

b. No work related ill health are registered neither in 2023 nor 2022;

## 404 Training and Education

#### 404-1 Average hours of training per year per employee

Average training hours per employee	23
Average training hours per female	17
Average training hours per male	25
Average training hours per blue collar	34
Average training hours per white collar	12
Average training hours per manager	12
Average training hours per executive	7

#### 404-3 Percentage of employees receiving regular performance and career development reviews

Percentage of employees receiving regular performance and career development reviews per employee	52%
Percentage of employees receiving regular performance and career development reviews per male	53%
Percentage of employees receiving regular performance and career development reviews per female	51%
Percentage of employees receiving regular performance and career development reviews per blue collar	62%
Percentage of employees receiving regular performance and career development reviews per white collar	44%
Percentage of employees receiving regular performance and career development reviews per manager	34%
Percentage of employees receiving regular performance and career development reviews per executive	10%

## 405 Diversity and Equal Opportunity

#### 405-1 Diversity of governance bodies and employees

TOJ-I Diversity of gove	entance boules and employees		
BOARD	2023	2022	
Male	85,7%	85,7%	
Female	14,3%	14,3%	
Under 30	-	-	
30-50	28,6%	28,6%	
Over 50	71,4%	71,4%	
Gender	EMPLOYEE CATEGORIES	PERCENTAGE PER EMPLOYEE CATEGORY 2023	PERCENTAGE PER EMPLOYEE CATEGORY 2022
Female	Executives	20,0%	17,2%
Male	Executives	80,0%	82,8%
Female	Managers	31,6%	34,2%
Male	Managers	68,4%	65,8%
Female	White Collars	44,1%	43,0%
Male	White Collars	55,9%	57,0%
Female	Blue Collars	6,6%	6,2%
Male	Blue Collars	93,4%	93,8%
Age Range	EMPLOYEE CATEGORIES	PERCENTAGE PER EMPLOYEE CATEGORY 2023	PERCENTAGE PER EMPLOYEE CATEGORY 2022
<30	Executives	-	-
>=30 and <50	Executives	40,0%	51,7%
>=50	Executives	60%	48,3%
<30	Managers	1,1%	-
>=30 and <50	Managers	54,7%	50,0%
>=50	Managers	44,2%	50,0%
<30	White Collars	28,5%	20,6%
>=30 and <50	White Collars	51,0%	61,8%
>=50	White Collars	20,6%	17,6%
<30	Blue Collars	17,4%	4,5%
>=30 and <50	Blue Collars	64,1%	82,7%
>=50	Blue Collars	18,5%	12,8%

#### 405-2 Ratio of basic salary and remuneration of women to men

COUNTRY	EMPLOYEE CATEGORY	RATIO
Brazil	Blue Collars	226,3%
Brazil	Managers	105,6%
Brazil	White Collars	120,3%
China	White Collars	80,2%
France	Managers	129,2%
France	White Collars	96,0%
Greece	White Collars	100,0%
Hong kong	White Collars	82,4%
Italy	Blue Collars	62,9%



\_\_\_\_

COUNTRY	EMPLOYEE CATEGORY	RATIO
Italy	Executives	96,0%
Italy	Managers	84,6%
Italy	White Collars	80,8%
Monaco	White Collars	187,8%
Portugal	White Collars	143,2%
Singapore	Managers	125,0%
Singapore	White Collars	104,3%
Turkey	Executives	79,8%
Turkey	Managers	59,7%
Turkey	White Collars	77,4%
UAE	White Collars	34,1%
UK	Managers	85,3%
UK	White Collars	96,3%
USA	White Collars	55,5%

## 406 Non-discrimination 2016

406-1 Incidents of discrimination and corrective actions taken No incidents were recorded in 2023 and 2022.

## 414 Supplier Social Assessment

414-1 NEW SUPPLIERS THAT WERE SCREENED USING SOCIAL CRITERIA

414-2 NEGATIVE SOCIAL IMPACTS IN THE SUPPLY CHAIN AND **ACTIONS TAKEN** 

In 2023 we have introduced a first pilot evaluation integrated in our KYC forms within Marine Energy Business Units. This appraisal includes ESG questions and it is not only related to the Environmental dimension to assess the performance of our counterparts. For this repor-

ting year, no information are available.

## 415 Public Policy

#### **415-1** Political contributions

No political contributions were given in 2023 and 2022.

## 418 Customer Privacy

418 Substantiated complaints concerning breaches of customer privacy and losses of customer data No breaches of customer privacy and losses of customer data were recorded in 2023 and 2022.





#### METHODOLOGY

Fratelli Cosulich Group's 2023 Annual Report is the first version in accordance with GRI and with limited assuran The GRI Sustainability Reporting Standards mandatory and deemed as material are reported as indicated in "GRI Content Index".

The choice to be voluntarily audited testifies our will to communicate more clearly and transparently about Group's sustainability journey.

Sustainable data reporting covers the 12-month period from 1.1.2023 until 31.12.2023. To allow comparab 2022 data, where available, are also reported.

Unless otherwise specified, ESG data perimeter corresponds to those entities specified in the "scope of consoli tion" section reported in the Financial Statement. Changes in the consolidation perimeter occurred between 20 and 2023 are therefore visible there.

Employees figures are reported in heads count and at the end of the reporting period.

In 2023 we have included company directors (12 in total) of the Italian perimeter that have not been presen the 2022 Annual Report. In this Annual Report even 2022 have been modified accordingly, with the inclusion company directors.

The above mentioned company directors are not included in the number of employees shown in the managem report leading to some minor differences.

Changes between job role categories in 2022 data are due to a different definition of those categories adopted 2023 data collection within the Group.

As in 2022, the calculation of hours worked, and consequently the rate of recordable work-related injuries, h

	been made through an estimation of the total number of hours worked. In particular, we multiplied the averag weekly working hours by the total number of employees and working weeks.
ance.	
n the	Pimlico blue collar employees are deemed as temporary due to the particular kind of contract and even 2022 dat have been corrected accordingly.
it the	Due to the unavailability of 2022 data, indicators about parental leave, training, performance reviews, and salar are present only for 2023.
bility	Pimlico Shipping Ltd, Fratelli Cosulich USA LLC, Archimede Gruden USA Inc, Express USA Inc, and Vulcania S.r are not included in the environmental data collection due to their small and not significant impact in terms of ene gy consumption and emissions. Any other perimeter limitations, if present, are indicated in the text. The use o
olida-	estimations has been limited, as far as possible, to guarantee reliability of data. If present, these are duly reporte
2022	in notes and based on the best available methods. Data about Scope 2 emissions shown in the text are calculate using the market-based method (location-based data are visible in the ESG data paragraph).
	Waste data are available for those operations and companies where they are deemed material (Morgan 4Ship S.r. Fratelli Cosulich Comércio & Serviços Ltda, and Link Industries S.p.A.).
ent in	The reporting of emissions is implemented in accordance with GRI (Global Reporting Initiative) standard and fo
on of	lowing the guidelines provided by Greenhouse Gas Protocol.
	We have adopted the control approach to identify organizational boundaries, in particular the operational contro
ment	criterion: we will report on all those sources we are more able to control and on which we are able to have a gre
	ater and effective impact. In addition, this criterion is the most suitable given the extension of the Group in term
ed in	of number of Companies, geographical coverage and presence in different sectors.
	This choice has been determined also by peculiarities of the shipping and logistics industry where we operate an
	more specifically relating to the management of owned vessels and all those assets core to the delivery of service
have	in the logistics (warehouses, trucks etc).



age

ata ary

5.r.l. nere of

ted ted .r.l.,

foltrol

grerms and

ces

Fratelli Cosulich has a rigorous procedure in place for data collection and emissions calculation. We have set common framework for all the companies of the Group, in order to quantify and analyze effectively our impact The Group's GHG emissions are calculated centrally through activity data that are provided by all the Companie within the data gathering scope. The data collection is coordinated and managed by the ESG Team and our ES focal points supply data and related documentation using a web application we developed internally at Corporat level. The ESG team reviews what has been collected and another review is implemented by IT analysts that prepares data to be better analyzed rationalizing them via analytics applications and dashboards.

2022 data about electricity consumption published in 2022 Annual Report have been revised and correct due a calculation error.

In addition, data are stored to be accessible at any moment in case of need and track record is kept to assure rele vant comparisons and analysis amongst years.

#### Scope 1

- Combustion of fossil fuels in vehicles under the Company's control;
- Combustion of fuels for heating buildings;
- Combustion of fossil fuels in vessels under the Company's control;
- Refrigeration leaks available only for 2023

The source of scope 1 emission factors is the UK Government - GHG Conversion Factors for Company Reportir (DEFRA) of the correspondent year, namely:

- 2023:https://assets.publishing.service.gov.uk/media/649c5358bb13dc0012b2e2b7/ghg-conversion-factor 2023-full-file-update.xlsx
- 2022:https://assets.publishing.service.gov.uk/media/62aed8f6d3bf7f0af9463486/ghg-conversion-factor 2022-full-set.xls

#### Scope 2

- Electricity purchased from the grid
- Electricity self-produced
- Electricity sold (as part or that self-produced)

The sources of scope 2 emission factors are:

- emission sources is identified through an analysis of the operations of every company of the group, their business model, energy needs, vehicles fleet and every other component that can contribute to the overall GHG emissions. The perimeter is examined and updated every time a Company joins the Group and periodically via specific que-• Market based 2023 - AIB - European Residual Mixes 2022 (Version 1.0, 2023-06-01) https://www.aib-net.org/ stionnaires, interviews and data collection applications. Therefore potential additional sources are added and insites/default/files/assets/facts/residual-mix/2022/AIB\_2022\_Residual\_Mix\_Results\_inclAnnex.pdf • Market based 2022 - AIB - European Residual Mixes 2021 (Ver. 1.0, 2022-05-31) https://www.aib-net.org/sites/ cluded in the data collection.
- default/files/assets/facts/residual-mix/2021/AIB\_2021\_Residual\_Mix\_Results\_1\_1.pdf
- Location based Terna Confronti internazionali 2019 https://www.terna.it/it/sistema-elettrico/statistiche/ pubblicazioni-statistiche

а	Scope 3
ct.	• Category 1 - Purchased goods and services. This category includes the up-stream GHG emissions related t
es	bunker acquired and, subsequently, sold. In this first inventory, we are focusing our efforts on this kind of good
G	that constitutes by far the largest part of the emissions produced by the Group in this category. The scope w
te	be enlarged starting from the next versions of the data reporting.
e-	• Category 3 - Fuel and energy related activities. In this category we disclose: upstream emissions of purchase
	fuels, upstream emissions of purchased electricity and transmission and distribution (T&D) losses.
to	<ul> <li>Category 11 - Use of sold products. In this category we report emissions from combustion of bunker fuel sol to our customers.</li> </ul>
e-	• Category 13 - Downstream leased assets. The category encompasses the following chartered vessels: We re
	port data about the following vessels: 2023 - Vulcania, Stellina, Saturnia, Maria Cosulich, Emma Cosulich, Luisel Cosulich, Grazia Cosulich, and Margherita Cosulich; 2022 - Vulcania, Stellina, Maria Cosulich, Patrizia Cosulic Emma Cosulich, Cecilia Cosulich, Luisella Cosulich, Grazia Cosulich, and Margherita Cosulich. Remaining vesse are not included due to unavailability of the data.
	The sources of scope 3 emission factors are:
	<b>Category 1</b> - Upstream fuel conversion factors sources are the above mentioned DEFRA databases used for scope
	Category 3 - Upstream fuel conversion factors sources are the above mentioned DEFRA databases used for scop
וg	1. Upstream electricity factors: https://www.iea.org/data-and-statistics/data-product/life-cycle-upstream-emis sion-factors-pilot-edition
	T&D rates https://www.iea.org/data-and-statistics/data-product/life-cycle-upstream-emission-factors-pilot-ed
S-	tion
	Category 11 - Combustion emission factors sources are the above mentioned DEFRA databases used for scope
S-	<b>Category 13</b> - Combustion emission factors sources are the above mentioned DEFRA databases used for scope
	Due to technical issues that would have reduced data quality, category 4 (upstream transportation and distribu
	tion) related to our freight forwarding activity is out of scope for this year. Starting from next reporting year w
	will also include this category in the calculation. The residual categories not included in this version of the GH inventory are not deemed so significant as to undermine the relevance of the report.
	GHG considered in the inventory are CO2, CH4 and N2O aggregated in CO2eq. Each of the direct and indired

For the calculation of air emissions of GRI 305-7 we utilized ISPRA emissions database https://fetransp.isprambiente.it/#/

























#### NOTES

- 1. For further information see Methodology.
- See ESG appendix for the split by gender and job category. 2.
- This list of organizations in which we participate is non-exhaustive. The full list is available here: https://www. 3. cosulich.com/membership
- https://www.edison.it/en/small-scale-Ing 4.
- https://www.dnv.com/maritime/insights/topics/lng-as-marine-fuel/index.htm 5.
- 6. See methodology.
- 7. In particular, the increase in tCOeq produced (7.029,9 in 2023 vs 6.467,2 in 2022) has been less than proportional if compared with kilometers traveled by our trucks (10.005.815 in 2023 vs 8.843.638 in 2022).
- The transition will be complete for all the Italian subsidiaries from the beginning of 2024. Archimede Gruden 8. Srl has been excluded due to its merger with Express S.r.l. foreseen in 2024.
- 9. The switch to renewable supply has been made in December for Lorma and in November for Morgan 4Ship.
- 10. Due to technical issues that would have reduced data quality, category 4 (Upstream transportation and distribution) related to our freight forwarding activity is out of scope for this year. Starting from next reporting year we will also include this category in the calculation.
- 11. We report data about the following vessels: 2023 Vulcania, Stellina, Saturnia, Maria Cosulich, Emma Cosulich, Luisella Cosulich, Grazia Cosulich, and Margherita Cosulich; 2022 - Vulcania, Stellina, Maria Cosulich, Patrizia Cosulich, Emma Cosulich, Cecilia Cosulich, Luisella Cosulich, Grazia Cosulich, and Margherita Cosulich. Further vessels are not included due to unavailability of the data.





## **GRI Content Index**

STATEMENT OF USE	Fratelli Cosulich S.p.A. Group has reported the information cited in this GRI content index for the with reference to the GRI Standards.	
GRI 1 used	GRI 1: Foundation 2021	

GRI STANDARD	DISCLOSURE	LOCATION-PARAGRAPH	OMISSION		
			<b>REQUIREMENT(S) OMITTED</b>	REASON	EXPLANATION
GENERAL DISCLOSURES					
	2-1 Organizational details	Explanatory notes			
	2-2 Entities included in the organization's sustainability reporting	Methodology and Notes			
	2-3 Reporting period, frequency and contact point	Methodology and notes			
	Contact point for ESG disclosure: esg@cosulich.com				
	2-4 Restatements of information	Methodology and Notes			
	2-5 External assurance	Auditors' Report on the Sustainability Information			
	2-6 Activities, value chain and other business relationships	Business Units; Our ESG Journey			
	2-7 Employees	Who we are; ESG Data			
	2-8 Workers who are not employees	ESG Data			
	2-9 Governance structure and composition	Our Governance, ESG Data			
GRI 2: General Disclosures 2021	2-10 Nomination and selection of the highest governance body	ESG Plan			
GRI 2. General Disclosures 2021	2-11 Chair of the highest governance body	Our Governance			
	2-12 Role of the highest governance body in overseeing the management of impacts	Our Governance			
	2-13 Delegation of responsibility for managing impacts	Our Governance			
	2-14 Role of the highest governance body in sustainability reporting	Our Governance			
	2-15 Conflicts of interest	Our Governance; Our 5 key values and our Corporate Code of Ethics			
	2-16 Communication of critical concerns	Our Governance			
	2-17 Collective knowledge of the highest governance body	Our Governance			
	2-18 Evaluation of the performance of the highest governance body	ESG Data			
	2-19 Remuneration policies	ESG Data			
	2-20 Process to determine remuneration	ESG Data			
	2-21 Annual total compensation ratio	ESG Data			

he period 31.12.2022 - 31.12.2023

99

\_\_\_\_

GRI STANDARD	DISCLOSURE			OMISSION	
		LOCATION-PARAGRAPH	REQUIREMENT(S) OMITTED	REASON	EXPLANATION
GENERAL DISCLOSURES					
	2-22 Statement on sustainable development strategy	Our Governance			
	2-23 Policy commitments	Our Governance			
	2-24 Embedding policy commitments	Our Governance			
	2-25 Processes to remediate negative impacts	Our Governance			
	2-26 Mechanisms for seeking advice and raising concerns	Our 5 key values and our Corporate Code of Ethics			
	2-27 Compliance with laws and regulations	ESG Data			
	2-28 Membership associations	Our commitment in decarbonising shipping; Methodology and notes			
	2-29 Approach to stakeholder engagement	Our ESG journey			
	2-30 Collective bargaining agreements	ESG Data			
MATERIAL TOPICS					
GRI 3: Material Topics 2021	3-1 Process to determine material topics	Our ESG Journey		-	
GRI 5. Material Topics 2021	3-2 List of material topics	Our ESG Journey			
Economic performance					
GRI 3: Material Topics 2021	3-3 Management of material topics	Management Report; ESG Data			
	201-1 Direct economic value generated and distributed	ESG Data			
	201-2 Financial implications and other risks and opportunities due to climate change	ESG Data			
GRI 201: Economic Performance 2016	201-3 Defined benefit plan obligations and other retirement plans	ESG Data			
	201-4 Financial assistance received from government	ESG Data			
Anti-corruption					
GRI 3: Material Topics 2021	3-3 Management of material topics	Our Governance; Our 5 key values and our Corporate Code of Ethics			
	205-2 Communication and training about anti-corruption policies and procedures	Our Governance; Our 5 key values and our Corporate Code of Ethics; ESG Data			
GRI 205: Anti-corruption 2016	205-3 Confirmed incidents of corruption and actions taken	ESG Data			
Energy					
GRI 3: Material Topics 2021	3-3 Management of material topics	Our commitment in decarbonising shipping; Our GHG emissions and mitigation initiative	S		
	302-1 Energy consumption within the organization	Our GHG emissions and mitigation initiatives; ESG Data			
GRI 302: Energy 2016	302-3 Energy intensity	ESG Data			
	302-4 Reduction of energy consumption	Our GHG emissions and mitigation initiatives			
Emissions					
GRI 3: Material Topics 2021	3-3 Management of material topics	Our GHG emissions and mitigation initiatives; ESG Data			
	305-1 Direct (Scope 1) GHG emissions	Our GHG emissions and mitigation initiatives; ESG Data; Methodology and Notes			
	305-2 Energy indirect (Scope 2) GHG emissions	Our GHG emissions and mitigation initiatives; ESG Data; Methodology and Notes			
	305-3 Other indirect (Scope 3) GHG emissions	Our GHG emissions and mitigation initiatives; ESG Data; Methodology and Notes			
GRI 305: Emissions 2016	305-4 GHG emissions intensity	ESG Data			
	305-5 Reduction of GHG emissions	Our GHG emissions and mitigation initiatives			
	305-7 Nitrogen oxides (NOx), sulfur oxides (SOx), and other significant air emissions	ESG Data; Methodology and Notes			
Spills					
GRI 3: Material Topics 2021	3-3 Management of material topics	Health and Safety			
GRI 306: Effluents and Waste 2016	306-3 Significant spills	Health and Safety			
Waste					
GRI 3: Material Topics 2021	3-3 Management of material topics	ESG Data			
GRI 306: Waste 2020	306-1 Waste generation and significant waste-related impacts	ESG Data			
	306-2 Management of significant waste-related impacts	ESG Data			
	306-3 Waste generated	ESG Data			
	306-4 Waste diverted from disposal	ESG Data			
	306-5 Waste directed to disposal	ESG Data			





\_\_\_\_\_

GRI STANDARD	DISCLOSURE	LOCATION-P
SUPPLIER ENVIRONMENTAL ASSESSMEI	NT	
GRI 3: Material Topics 2021	3-3 Management of material topics	ESG Data
GRI 308: Supplier Environmental	308-1 New suppliers that were screened using environmental criteria	ESG Data
Assessment 2016	308-2 Negative environmental impacts in the supply chain and actions taken	ESG Data
EMPLOYMENT		
GRI 3: Material Topics 2021	3-3 Management of material topics	Who we are; H
	401-1 New employee hires and employee turnover	Who we are; E
GRI 401: Employment 2016	401-2 Benefits provided to full-time employees that are not provided to temporary or part-time employees	ESG Data
	401-3 Parental leave	ESG Data
OCCUPATIONAL HEALTH AND SAFETY		
GRI 3: Material Topics 2021	3-3 Management of material topics	Health and Saf
	403-1 Occupational health and safety management system	Health and Saf
	403-2 Hazard identification, risk assessment, and incident investigation	Health and Saf
	403-3 Occupational health services	Health and Saf
	403-4 Worker participation, consultation, and communication on occupational health and safety	Health and Saf
GRI 403: Occupational Health and Safety	403-5 Worker training on occupational health and safety	Health and Saf
2018	403-6 Promotion of worker health	Health and Saf
	403-7 Prevention and mitigation of occupational health and safety impacts directly linked by business relationships	Health and Saf
	403-8 Workers covered by an occupational health and safety management system	Health and Saf
	403-9 Work-related injuries	Health and Saf
	403-10 Work-related ill health	Health and Saf
TRAINING AND EDUCATION		
GRI 3: Material Topics 2021	3-3 Management of material topics	Hiring Process
	404-1 Average hours of training per year per employee	Hiring Process
GRI 404: Training and Education 2016	404-2 Programs for upgrading employee skills and transition assistance programs	Hiring Process
C C	404-3 Percentage of employees receiving regular performance and career development reviews	ESG Data
DIVERSITY AND EQUAL OPPORTUNITY		
GRI 3: Material Topics 2021	3-3 Management of material topics	Our Governan
GRI 405: Diversity and Equal Opportunity	405-1 Diversity of governance bodies and employees	Our Governand
2016	405-2 Ratio of basic salary and remuneration of women to men	ESG Data
NON-DISCRIMINATION		
GRI 3: Material Topics 2021	3-3 Management of material topics	Our Governan
GRI 406: Non-discrimination 2016	406-1 Incidents of discrimination and corrective actions taken	ESG Data
SUPPLIER SOCIAL ASSESSMENT		
GRI 3: Material Topics 2021	3-3 Management of material topics	Our Governan
GRI 414: Supplier Social Assessment 2016	414-1 New suppliers that were screened using social criteria	ESG Data
	414-2 Negative social impacts in the supply chain and actions taken	ESG Data
CUSTOMER PRIVACY		
CUSTOMER PRIVACY GRI 3: Material Topics 2021	3-3 Management of material topics	Our Governand

	OMISSION			
PARAGRAPH	REQUIREMENT(S) OMITTED	REASON	EXPLANATION	
		REAJON	EXPLANATION	
Hiring Process & Talent Development; ESG Data				
ESG Data				
fety				
fety; ESG Data				
fety				
fety				
fety				
fety; ESG Data				
fety; ESG Data				
fety; ESG Data				
s & Talent Development				
s & Talent Development s & Talent Development				
nce; Our 5 key values and our Corporate Code of Ethics				
nce; Who we are; ESG Data				
nce; Our 5 key values and our Corporate Code of Ethics				
nce; Our 5 key values and our Corporate Code of Ethics				
nce; Our 5 key values and our Corporate Code of Ethics				







## Auditors' report

## <sup>©</sup> bakertilly

Baker Tilly Revisa S.p.A. Società di Revisione e Organizzazione Contabile 16121 Genova - Italy Piazza della Vittoria 9/4

PEC: bakertillyrevisa@pec.it www.bakertilly.it

#### INDEPENDENT AUDITORS' REPORT ON THE SUSTAINABILITY 1+39 010 584089 **INFORMATION USED IN THE ANNUAL REPORT**

To the Board of Directors of Fratelli Cosulich S.p.A.

We have been instructed to perform a limited assurance engagement on the sustainability information used in preparing the Annual Report at 31 December 2023 of Fratelli Cosulich S.p.A. (hereinafter "the Group").

#### Director's responsibility for the sustainability information used in preparing the Annual Sustainability Report

The Directors of Fratelli Cosulich S.p.A. are responsible for the sustainability information used in preparing the Annual Report in accordance with the "Global Reporting Initiative Sustainability Reporting Standards" defined by the GRI -Global Reporting Initiative ("GRI Standars"), with reference to the selection of GRI Standards.

The Directors are also responsible for that part of the internal control they deem necessary to allow the sustainability information used in preparing the Annual Report to be free from material misstatements due to fraud or unintentional behavior or events.

The Directors are also responsible for defining the Group's objectives in relation to sustainability performance, as well as for identifying stakeholders and significant aspects to be reported

#### Audit firm independence and quality control

We are independent in accordance with the principles of ethics and independence of the Code of Ethics for Professional Accountants issued by the International Ethics Standards Board for Accountants, based on fundamental principles of integrity, objectivity, professional competence and diligence, confidentiality and professional behavior.

Our audit firm applies the International Standard on Quality Control 1 (ISQC Italia 1) and, consequently, maintains a quality control system that includes documented guidelines and procedures on compliance with ethical principles, professional principles and applicable laws and regulations.

Baker Tilly Revisa S.p.A. - Gap. Soc. Euro 1.464.804.001 ar - Reg. Imp. TO, God Floc. #PLN. 01213510017 - IEEA. TO N. 404662 Reputro del revisori Regili N. 15585, Società di Revisione già locatta al N.3 dell'Abo Speciale Consoli Sede legale Via Carlo Alberto, 32: 10123 Torino, Consolitate en principale guesti del mondo Utilisi in Sologna - Bolzano - Frenze - Genova - Miano - Pordenone - Roma - Torino - Verona Baker The Design Lin & truting as Baker Tab, is a member of the obtaint means of Daker Tab, transmational Link the members of adapts are separate and adapted local artitise

#### Responsibility of the audit firm

Our work was carried out according to the criteria indicated in the "International Standards on Assurance Engagements ISAE 3000 (Revised) - Assurance Engagements Other than Audits or Reviews of Historical Financial Information" (hereinafter also "ISAE 3000 Revised) issued by the International Auditing and Assurance Standards Board (IAASB) for limited assurance engagements. This standard requires planning and performing procedures to obtain a limited level of assurance that the sustainability information used for the preparation of the Annual Report is free from material misstatement.

Therefore, our review involved less work than that required to perform a full review in accordance with ISAE 3000 Revised ("reasonable assurance engagement") and, consequently, does not allow us to be confident that we have become aware of all the significant facts and circumstances that could be identified by performing such review.

The procedures performed on the sustainability information used to prepare the Annual Report were based on our professional judgment and included interviews, mainly with Company personnel responsible for preparing the information, as well as document analysis, recalculations and other procedures aimed at obtaining evidence deemed useful.

In particular, we performed the following procedures:

- process;
- statements;

Baker Tilly Revisa S.o.A. trading as Baker Tilly is a member of the global network of Baker Tilly International Ltd. the members of which are separate and independent legal entities

## **bakertilly**

It is our responsibility to express, based on the procedures performed, a conclusion about the conformity of the sustainability information used for the preparation of the Annual Report with respect to the requirements of the GRI Standards, with reference to the selection of GRI Standards.

• analysis of the process of defining the relevant topics reported in the sustainability information used to prepare the Annual Report with reference to the identification methods in terms of their priority for the different categories of stakeholders and the internal validation of the results of the

• comparison between the economic-financial data and information reported in the "Consolidated Financial Statement" paragraph of the Annual Report and the data and information included in the Group's consolidated financial

• understanding of the processes underlying the generation, detection and management of significant qualitative and quantitative information,



included in the sustainability information used to prepare the Annual Report.

In particular, we conducted interviews and discussions with the Management staff of Fratelli Cosulich S.p.a. and we performed limited documentary checks, in order to gather information about the processes and procedures that support the collection, aggregation, processing and transmission of non-financial data and information to the function responsible for preparing the sustainability information used to prepare the Annual Report.

Furthermore, for significant information, taking into account the activities and characteristics of the Group:

- at the level of the parent company and fully consolidated companies::
  - with reference to qualitative information, we conducted interviews and acquired supporting documentation to verify its consistency with the available evidence;;
  - with reference to quantitative information, we carried out both analytical procedures and limited checks to ascertain the correct aggregation of data on a sample basis.
- For the Genoa office of Fratelli Cosulich S.p.a., which we selected on the basis of the activities of the contribution to the performance indicators at a consolidated level and the location, we held remote meetings during which we discussed with the managers and acquired documentary evidence on a sample basis regarding the correct application of the procedures and calculation methods used for the indicators.

#### Conclusions

Based on the work carried out, no elements have come to our attention that lead us to believe that the sustainability information used for the preparation of the Annual Report of Fratelli Cosulich S.p.a. for the financial year ended 31 December 2023 has not been prepared, in all significant aspects, in compliance with the requirements of the GRI Standards, with reference to the GRI Standards selection..

Baker Tilly Revisa S.p.A. trading as Baker Tilly is a member of the global network of Baker Tilly International Ltd, the members of which are separate and independent legal entitie

Genoa, June 13, 2024



